
BAILLIE GIFFORD UK GROWTH TRUST PLC



Annual Report and Financial Statements 30 April 2022



Contents

1 Financial Highlights

Strategic Report

- 2 Chairman's Statement
- 4 One Year Summary
- 5 Five Year Summary
- 6 Ten Year Record
- 7 Business Review
- 11 Managers' Report
- **13** The Managers' Core Investment Principles
- 13 The Managers' Stewardship Principles
- 13 Climate Transition Framework
- 14 ESG Engagement
- 16 List of Investments

Governance Report

- **18** Directors and Management
- 20 Directors' Report
- 24 Corporate Governance Report
- 28 Audit Committee Report
- 30 Directors' Remuneration Report
- 32 Statement of Directors' Responsibilities

Financial Report

- 33 Independent Auditor's Report
- 38 Income Statement
- 39 Balance Sheet
- 40 Statement of Changes in Equity
- 41 Cash Flow Statement
- 42 Notes to the Financial Statements

Shareholder Information

- 53 Notice of Annual General Meeting
- 58 Further Shareholder Information
- 59 Cost-effective Ways to Buy and Hold Shares in Baillie Gifford UK Growth Trust
- 60 Communicating with Shareholders
- 62 Glossary of Terms and Alternative Performance Measures
- 64 Sustainable Finance Disclosure Regulation ('SFDR')

Investor Disclosure Document

The UK Alternative Investment Fund Managers Regulations requires certain information to be made available to investors prior to their investment in the Company. The Company's Investor <u>Disclosure</u> Document is available for viewing at <u>bgukgrowthtrust.com</u>.

Notes

None of the views expressed in this document should be construed as advice to buy or sell a particular investment. Investment trusts are UK public listed companies and as such comply with the requirements of the UK Listing Authority. They are not authorised or regulated by the Financial Conduct Authority.

Baillie Gifford UK Growth Trust plc currently conducts its affairs, and intends to continue to conduct its affairs, so that the Company's Ordinary Shares can qualify to be considered as a mainstream investment product and can be recommended by Independent Financial Advisers to ordinary retail investors in accordance with the rules of the Financial Conduct Authority (FCA) in relation to non-mainstream investment products.

THIS DOCUMENT IS IMPORTANT AND REQUIRES YOUR IMMEDIATE ATTENTION.

If you are in any doubt as to the action you should take you should consult your stockbroker, bank manager, solicitor, accountant or other independent financial adviser authorised under the Financial Services and Markets Act 2000 immediately if you are in the United Kingdom or, if not, from another appropriately authorised financial adviser.

If you have sold or otherwise transferred all of your holding in Baillie Gifford UK Growth Trust plc, please forward this document, together with accompanying documents, but not your personalised Form of Proxy, as soon as possible to the purchaser of transferee, or to the stockbroker, bank or other agent through whom the sale or transfer was or is being effected for delivery to the purchaser or transferee.

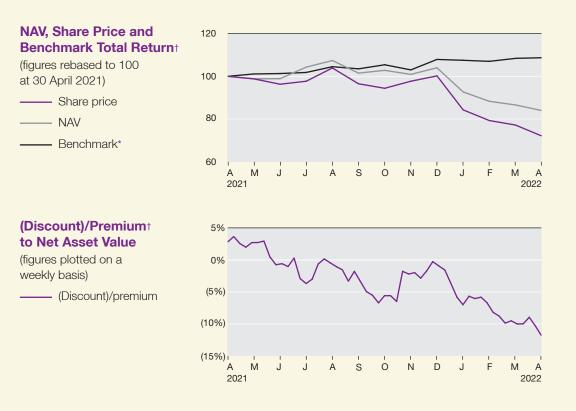


The principal investment objective of the Company is to achieve capital growth predominantly from investment in UK equities, with the aim of providing a total return in excess of the FTSE All-Share Index.

Financial Highlights – Year to 30 April 2022

Share Price -27.9%	NAV -16.0%	Benchmark* 8.7%
--------------------	------------	-----------------

Source: Refinitiv/Baillie Gifford. All figures are stated on a total return basis. Total return is an Alternative Performance Measure – see Glossary of Terms and Alternative Performance Measures on pages 62 and 63. Comparatives for 2021 can be found on page 4.



* The benchmark is the FTSE All-Share Index.

[†]Alternative performance measure – see Glossary of Terms and Alternative Performance Measures on pages 62 and 63. Source: Refinitiv/Baillie Gifford and relevant underlying index providers. See disclaimer on page 61.

Past performance is not a guide to future performance.

Strategic Report

The Strategic Report, which includes pages 2 to 17 and incorporates the Chairman's Statement has been prepared in accordance with the Companies Act 2006.

Chairman's Statement



Performance

For the year to 30 April 2022, the Company's NAV total return was negative 16.0% compared to positive 8.7% for the FTSE All-Share Index total return. The Company's share price total return over the same period was negative 27.9%, resulting in the shares standing at a 11.8% discount to the Company's NAV at the year end.

The portfolio's relative and absolute returns over the year have been impacted by the rotation away from 'growth' business that the Company invests in. More defensive names in the Oil & Gas, Banking and also Pharmaceutical sectors have been in favour as energy prices and interest rates have risen for a variety of reasons. Despite the current macro backdrop, the portfolio managers continue to be enthused by the long term prospects of the companies held. The Managers' Report on pages 11 and 12 highlights some of the developments in the portfolio as well as some of the issues faced.

Gearing

The Company has a one year £20 million revolving credit facility with The Royal Bank of Scotland International Limited. A small amount of borrowing was utilised at points in the year and gearing stood at 2% of shareholders' funds as at the Company's year end compared to 1% a year earlier.

The Board sets internal guidelines for the portfolio managers' use of gearing which are altered from time to time but are subject to gearing not representing more than 20% of shareholders' funds.

Earnings and Dividends

Shareholders should not rely on receiving a regular or growing level of income from the Company as its priority is capital growth. Any dividend paid is by way of a single final payment and will be at least the minimum permissible to maintain investment trust status after taking account of any variables.

The net revenue return per share for the year was 4.39p, versus 2.88p in 2021. A final dividend of 3.91p per share, payable on 16 September 2022 to shareholders on the register as at 19 August 2022, is being recommended.

Share Issuance and Buy-backs

Over the Company's financial year, the Company re-issued 475,000 shares out of treasury when the Company's shares were trading at a premium to the NAV per share, generating proceeds of £1.1 million. As at 30 April 2022, there were 7,421,700 shares, 4.8% of the Company's issued share capital, held in treasury.

The Company benefits from the flexibility of being able to issue new shares or to re-issue any shares that might be held in treasury when there is sufficient demand at a premium to NAV as this helps to improve trading liquidity and reduces ongoing costs by being asset accretive. The Company is seeking to renew the annual issuance authority at its Annual General Meeting ('AGM'). To avoid any dilution to existing investors, shares held in treasury and any new shares would only be re-issued/issued at a premium to NAV and after associated costs.

No shares were bought back during the year to 30 April 2022. However, since the financial year end, 500,000 shares have been bought back into treasury. The share buy-back policy seeks to operate in the best interests of shareholders by taking into account the relative level of the Company's share price discount to NAV when compared with peer group trusts, the absolute level of discount, volatility in the level of discount and the impact from share buy-back activity on the long-term liquidity of the Company's issued shares. At the forthcoming AGM, the Board will ask shareholders to renew the mandate to repurchase up to 14.99% of the outstanding shares.

Private Companies

At last year's AGM, shareholders approved a change to the Company's Objective and Policy permitting up to 10% of the Company's total assets, as measured at the time of initial investment, to be invested in private companies. Subsequently, the portfolio managers have invested in the private company Wayve Technologies Ltd, an autonomous driving intelligence business. The Managers' Report on pages 11 and 12 highlights the attractions of the business. Private company investments are valued at fair value by the Directors. The valuation process is carried out by a committee at Baillie Gifford following International Private Equity and Venture Capital Valuation guidelines. This committee takes advice from an independent third party. As at 30 April 2022, the valuation for Wayve was based on the recent purchase price adjusted for market movements in comparable companies. The Company's principal accounting policies, including discussion on judgements and estimates in relation to the valuation of investments, are set out on pages 42 and 43.

Environmental, Social and Governance ('ESG') Considerations

As part of the portfolio managers' research process, consideration is given to relevant environmental, social and governance issues and the impact these may have on future returns. The approach adopted favours a small number of simple stewardship principles which help shape interactions with companies. These principles, along with the portfolio managers' core investment principles, are set out on page 13.

Baillie Gifford has signed up to the Net Zero Asset Managers initiative which commits to a goal of net zero emissions by 2050 or sooner, in line with global efforts to limit global warming to 1.5°C. As part of this, its UK equities portfolio managers have begun using a four-question (see page 13) Climate Transition Framework to undertake detailed climate-specific analysis on the highest emitting stocks in the portfolios it manages. The answers to these questions will help determine decisions about the weightings of holdings within portfolios, engagement priorities and decisions around potential divestments. The carbon intensity of the Company's portfolio as at 30 April 2022 was 65.2% lower than the FTSE All-Share Index (see page 27).

Shareholders might have heard of Sustainable Finance Disclosure Regulation ('SFDR') that forms part of a larger EU-wide sustainability agenda aimed at reorienting the EU economy and ensuring the finance sector is aligned with the EU's broader sustainability objectives. This regulation does not directly apply to this Company due to Brexit. Here in the UK, the Financial Conduct Authority ('FCA') has recently published its consultation paper on the UK equivalent of SFDR, Sustainability Disclosure Requirements ('SDR').

Board Composition

Scott Cochrane retired as a Director in June 2021 and Cathy Pitt was appointed in August 2021. Ms Pitt's appointment is subject to ratification at the Company's AGM in September. Her biography can be found on page 18. All other Directors are submitting themselves for annual re-election as part of the AGM business.

Annual General Meeting

The Board intends to hold in-person physical AGMs when possible. However, there may be occasions when this is not permitted. The Board would therefore like the Company to have permission in its Articles to be able to hold virtual AGMs. Accordingly, in addition to the usual and also aforementioned AGM business, a resolution, details of which can be found on page 54, is being put before shareholders to amend the Company's Articles of Association to permit this in future. If passed, this would mean that shareholders could participate in the business of the AGM despite nobody being physically present. This authority is being sought not as a replacement to in-person physical AGMs, but as an alternative in extremis should it be necessary due to prevailing circumstances; restrictions over group meetings, as has been the case due to Covid-19 at points over the past two years, being one example when this authority could be used.

A summary of the principal amendments being introduced in the New Articles is set out in the appendix to the AGM Notice (on page 57). Other amendments, which are of a technical or clarifying nature, have not been summarised in the appendix.

The full terms of the proposed amendments to the Company's Articles of Association are available at the offices of Dickson Minto W.S. and on the Company's website, <u>bgukgrowthtrust.com</u> from the date of the AGM Notice until the close of the AGM, and will also be available for inspection at the venue of the AGM from 15 minutes before and during the AGM.

It is intended that the Company's AGM will be held on Friday 9 September 2022 at 12.00 noon at the Institute of Directors, 116 Pall Mall, London SW1Y 5ED. Shareholders are warmly invited to attend. The meeting will include a presentation by the portfolio managers on the prospects for UK equities and the positioning of the portfolio. They and the Board will be available to answer any questions. Should the situation change, further information will be made available through the Company's website at <u>bgukgrowthtrust.com</u> and the London Stock Exchange regulatory news service.

Outlook

The past year has not been a supportive period for growth investing. Rising inflation and its implications for growth business that are investing their earnings for future returns has resulted in poor share price performance for many. Despite this, the fundamentals for many of these businesses remain strong, particularly for those that have pricing power and can therefore increase their earnings.

Those UK growth companies that can exploit their competitive strengths over the long term and take advantage of the opportunities that follow severe economic dislocation will reward the patient long term investor in due course. The Board believes that the portfolio managers are well placed to select such names.

Carolan Dobson Chairman 9 June 2022

One Year Summary

		30 April 2022	30 April 2021	% change
Shareholders' funds		£302.9m	£363.1m	
Net asset value per share		197.4p	237.3p	(16.8)
Share price		174.2p	244.0p	(28.6)
FTSE All-Share Index				5.1
Revenue earnings per ordinary share		4.39p	2.88p	52.4
Dividends paid and payable in respect of the year		3.91p	2.42p	61.6
Ongoing charges*		0.63%	0.65%	
(Discount)/premium*		(11.8%)	2.8%	
Active share*		85%	85%	
Year to 30 April		2022	2021	
Total returns (%)*				
Net asset value		(16.0)	37.7	
Share price		(27.9)	53.7	
FTSE All-Share Index		8.7	25.9	
Year to 30 April	2022	2022	2021	2021
Year's high and low	High	Low	High	Low
Net asset value per share	258.0p	183.5p	239.4p	172.4p
Share price	255.0p	166.5p	248.0p	156.0p
Premium/(discount)*	3.7%	(12.2%)	4.3%	(9.7%)
		30 April 2022	30 April 2021	
Net return per ordinary share				
Revenue		4.39p	2.88p	
Capital		(41.89p)	62.18p	
Total		(37.50p)	65.06p	

* Alternative performance measure - see Glossary of Terms and Alternative Performance Measures on pages 62 and 63.

Source: Refinitiv/Baillie Gifford and relevant underlying index providers. See disclaimer on page 61.

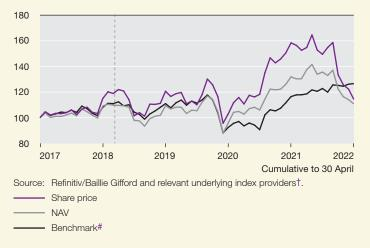
Past performance is not a guide to future performance.

Five Year Summary

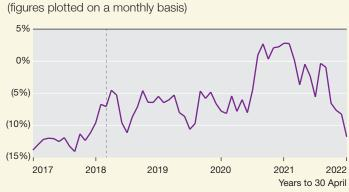
The following charts indicate how an investment in Baillie Gifford UK Growth Trust has performed relative to its benchmark and its underlying net asset value over the five year period to 30 April 2022.

Five Year Total Return* Performance

(figures rebased to 100 at 30 April 2017)



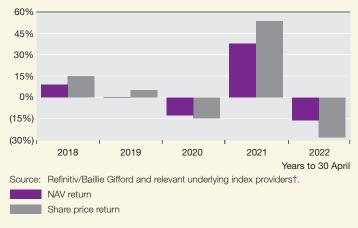
(Discount)/Premium* to Net Asset Value



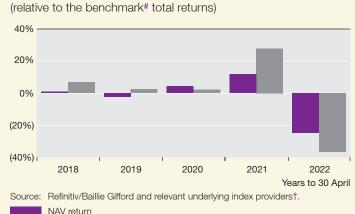
Source: Refinitiv/Baillie Gifford and relevant underlying index providers[†]. (Discount)/premium

The (discount)/premium is the difference between UK Growth's quoted share price and its underlying net asset value.

Annual Net Asset Value and Share Price Total Returns



Annual Net Asset Value and Share Price Total Returns*



Share price return

* See Glossary of Terms and Alternative Performance Measures on pages 62 and 63.

†See disclaimer on page 61.

#The benchmark is the FTSE All-Share Index.

The vertical dotted line at 30 June 2018 represents the appointment of Baillie Gifford & Co Limited as Managers and Secretaries.

Ten Year Record

Capital

At 30 April	Total assets £'000	Borrowings £'000	Shareholders' funds £'000	Net asset value per share * p	Share price p	(Discount)/ premium† %
2012	249,204	25,000	224,204	137.7	126.5	(8.2)
2013	301,074	25,000	276,074	171.6	157.0	(8.5)
2014	332,917	30,000	302,917	188.2	178.5	(5.2)
2015	298,837	-	298,837	185.7	167.0	(10.1)
2016	274,880	-	274,880	171.4	152.9	(10.8)
2017	304,372	-	304,372	195.6	168.5	(13.9)
2018	324,252	12,000	312,252	207.5	187.5	(9.6)
2019	305,735	-	305,735	203.1	192.0	(5.5)
2020	263,659	-	263,659	175.2	161.5	(7.8)
2021	365,503	2,450	363,053	237.3	244.0	2.8
2022	309,383	6,450	302,933	197.4	174.2	(11.8)

Source: Baillie Gifford/Refinitiv. See disclaimer on page 61.

* Net asset value per ordinary share has been calculated after deducting borrowings. See Glossary of Terms and Alternative Performance Measures on pages 62 and 63. † (Discount)/premium is the difference between the Company's quoted share price and its underlying net asset value expressed as a percentage of net asset value. See Glossary of Terms and Alternative Performance Measures on pages 62 and 63.

Revenue

Gearing Ratios

Year to 30 April	Gross revenue £'000	Available for ordinary shareholders £'000	Revenue earnings per ordinary share p	Dividends paid and proposed per ordinary share p	Ongoing charges ratio # %	Equity gearing‡ %	Potential gearing ¶ %
2012	6,690	5,603	3.49	3.50	0.88	8	11
2013	7,737	6,666	4.14	4.00	0.86	5	9
2014	10,758	9,843	6.12	5.50§	0.47	9	10
2015	10,372	9,475	5.89	6.00§	0.47	(4)	-
2016	9,839	9,262	5.77	5.20	0.32	(2)	-
2017	10,069	9,248	5.83	5.40	0.62	(1)	-
2018	10,980	10,099	6.58	6.00	0.63	3	4
2019	8,658	7,710	5.12	4.45	0.51 **	(1)	-
2020	6,562	5,644	3.75	3.10	0.66	(1)	-
2021	5,297	4,351	2.88	2.42	0.65	_	1
2022	7,787	6,737	4.39	3.91	0.63	2	2

Source: Baillie Gifford.

#Total operating costs divided by average net asset value. See Glossary of Terms and Alternative Performance Measures on pages 62 and 63.

+Borrowings less all cash and cash equivalents divided by shareholders' funds. See Glossary of Terms and Alternative Performance Measures on pages 62 and 63.

Borrowings divided by shareholders' funds. See Glossary of Terms and Alternative Performance Measures on pages 62 and 63.

§Includes a special dividend of 1.00p per ordinary share.

*Baillie Gifford & Co Limited was appointed Manager in 2018 and agreed to waive the management fee for the year ended 30 April 2019 to the extent of £732,000. Without the management fee waiver, the ongoing charges for the year to 30 April 2019 would have been 0.76%.

Cumulative Performance (taking 2012 as 100)

ed ary	Dividends pa and propos per ordina sha	Revenue earnings per ordinary share	Benchmark ^ total return *	Benchmark ^	Share price total return *	Share price	Net asset value total return *	Net asset value per share	At 30 April
00	1	100	100	100	100	100	100	100	2012
14	1	119	118	114	128	124	128	125	2013
57	1	175	130	121	149	141	144	137	2014
71	1	169	140	126	144	132	146	135	2015
49	1	165	132	115	137	121	140	124	2016
54	1	167	159	133	156	133	164	142	2017
71	1	189	172	138	180	148	179	151	2018
27	1	147	176	136	188	152	180	147	2019
89		107	147	109	161	128	158	127	2020
69		83	185	133	247	193	217	172	2021
12	1	126	201	140	178	138	182	143	2022
								d annual returns	Compou
2%)	(6.2	(5.5%)	4.8%	1.0%	2.7%	0.7%	2.1%	0.2%	5 year
1%	·	2.3%	7.2%	3.4%	5.9%	3.3%	6.2%	3.7%	10 year

Source: Baillie Gifford/Refinitiv and relevant underlying index providers. See disclaimer on page 61.

* See Glossary of Terms and Alternative Performance Measures on pages 62 and 63.

^FTSE All-Share Index.

Past performance is not a guide to future performance.

Business Review

Business Model

Business and Status

Baillie Gifford UK Growth Trust plc ('the Company') is a public company limited by shares and is incorporated in England. The Company is an investment company within the meaning of section 833 of the Companies Act 2006 and carries on business as an investment trust. Investment trusts are UK public listed companies and their shares are traded on the London Stock Exchange. They invest in a portfolio of assets in order to spread risk. The Company has a fixed share capital, although, subject to shareholder approval sought annually, it may purchase its own shares or issue shares. The price of the Company's shares is determined, like other listed shares, by supply and demand. The Company has been approved as an investment trust by HM Revenue & Customs subject to the Company continuing to meet the eligibility conditions. The Directors are of the opinion that the Company has continued to conduct its affairs so as to enable it to comply with the ongoing requirements of section 1158 of the Corporation Tax Act 2010 and the Investment Trust (Approved Company) (Tax) Regulations 2011.

The Company is an Alternative Investment Fund (AIF) for the purposes of the UK Alternative Investment Fund Managers Regulations.

Investment Objective

The principal investment objective of the Company is to achieve capital growth predominantly from investment in UK equities, with the aim of providing a total return in excess of the FTSE All-Share Index.

Investment Policy

The Company invests in a portfolio of between 35 and 65 companies selected for their potential to provide, in aggregate, attractive returns relative to the total return of the FTSE All-Share Index.

The portfolio is invested primarily in listed equities but may also invest in unlisted investments, including private companies, convertible securities, and equity-related derivatives.

On acquisition of any unlisted investment, the Company's aggregate holding in unlisted investments shall not exceed 10% of the total asset value of the Company.

The Company may also use derivatives for efficient portfolio management purposes.

The majority of investments are constituents of the FTSE 350 Index although constituents of other UK FTSE indices may be held.

The Company is also permitted to make investments outside of the UK where these investments have a meaningful connection with the UK.

The size of individual stock holdings depends on the Managers' degree of conviction, not the stock's weight in any index.

The Company may not invest more than 15% of its total assets in any one single company measured at the time of investment.

The maximum permitted investment in other listed investment companies (including investment trusts) is 10% of total assets at the time of purchase unless such companies have a stated investment policy not to invest more than 15% of their total assets in other listed investment companies, in which case the limit is 15%. The level of gearing within the portfolio is agreed by the Board and the absolute amount of any gearing should not exceed 20% of the net asset value of the Company at the time of drawdown.

The Company can also hold up to 20% of total assets in cash or cash equivalents.

Performance

At each Board meeting, the Directors consider a number of performance measures to assess the Company's success in achieving its objectives.

Key Performance Indicators

The key performance indicators (KPIs) used to measure the progress and performance of the Company over time are established industry measures and are as follows:

- the movement in net asset value total return per ordinary share relative to the benchmark total return over the longer term;
- the movement in the share price total return relative to the benchmark total return over the longer term;
- the absolute level of movement in the net asset value total return over the longer term;
- the absolute level of movement in the share price total return over the longer term;
- the premium/discount of the share price to the net asset value per share;
- management fee; and
- ongoing charges.

An explanation of these measures can be found in the Glossary of Terms and Alternative Performance Measures on pages 62 and 63.

The one, five and ten year records of the KPIs can be found on pages 4, 5 and 6.

In addition to the above, the Board considers peer group comparative performance.

Borrowings

The Company has a one year £20 million unsecured revolving credit loan facility with The Royal Bank of Scotland International Limited which is due to expire on 6 July 2022 and negotiations are underway to replace this facility. At 30 April 2022, £6,450,000 had been drawn down (2021 – £2,450,000). Further details of the Company's borrowings are set out in note 11 on page 48.

Principal and Emerging Risks

As explained on pages 25 and 26 there is an ongoing process for identifying, evaluating and managing the risks faced by the Company on a regular basis. The Directors have carried out a robust assessment of the principal and emerging risks facing the Company, including those that would threaten its business model, future performance, regulatory compliance, solvency or liquidity. There have been no significant changes to the principal risks during the year. A description of these risks and how they are being managed or mitigated is set out below.

The Board considers the ongoing Covid-19 pandemic and increasing geopolitical concerns to be factors which exacerbate existing areas of risk as categorised and further explained below. Financial Risk - the Company's assets consist mainly of listed securities and its principal and emerging risks are therefore market related and include market risk (comprising currency risk, interest rate risk and other price risk), liquidity risk and credit risk. An explanation of those risks and how they are managed is contained in note 18 on pages 50 to 52. The Board has, in particular, considered the impact of heightened market volatility during the Covid-19 pandemic and over recent months due to macroeconomic and geopolitical concerns, including the Russia-Ukraine conflict. To monitor and, where possible, mitigate these risks the Board considers at each meeting various portfolio metrics including individual stock performance, the composition and diversification of the portfolio by sector, purchases and sales of investments and the top and bottom contributors to performance. The Managers provide rationale for stock selection decisions. A strategy meeting is held annually.

Investment Strategy Risk – pursuing an investment strategy to fulfil the Company's objective which the market perceives to be unattractive or inappropriate, or the ineffective implementation of an attractive or appropriate strategy, may lead to reduced returns for shareholders and, as a result, a decreased demand for the Company's shares. This may lead to the Company's shares trading at a widening discount to their net asset value. To mitigate this risk, the Board regularly reviews and monitors: the Company's objective and investment policy and strategy; the investment portfolio and its performance; the level of discount/premium to net asset value at which the shares trade; and movements in the share register.

Climate and Governance Risk - as investors place increased emphasis on Environmental, Social and Governance (ESG) issues, perceived problems on ESG matters in an investee company could lead to that company's shares being less attractive to investors, adversely affecting its share price, in addition to potential valuation issues arising from any direct impact of the failure to address the ESG weakness on the operations or management of the investee company (for example in the event of an industrial accident or spillage). Repeated failure by the Investment Manager to identify ESG weaknesses in investee companies could lead to the Company's own shares being less attractive to investors, adversely affecting its own share price. This is mitigated by the Investment Managers' thorough ESG stewardship and engagement policies, which are available to view on the Managers' website: bailliegifford.com and have been reviewed and endorsed by the Company, and are fully integrated into the investment process as well as the extensive up front and ongoing due diligence which the Investment Managers undertake on each investee company. This due diligence includes assessment of the risks inherent in climate change (see page 27).

Discount Risk – the discount/premium at which the Company's shares trade relative to its net asset value can change. The risk of a widening discount is that it may undermine investor confidence in the Company. To manage this risk, the Board monitors the level of discount/premium at which the shares trade and the Company has authority to buy back its existing shares when deemed by the Board to be in the best interests of the Company and its shareholders.

Regulatory Risk – failure to comply with applicable legal and regulatory requirements such as the tax rules for investment trust companies, the FCA Listing Rules and the Companies Act could lead to suspension of the Company's Stock Exchange listing, financial penalties, a qualified audit report or the Company being subject to tax on capital gains. To mitigate this risk, Baillie Gifford's Business Risk, Internal Audit and Compliance Departments provide regular reports to the Audit Committee on Baillie Gifford's monitoring programmes. Major regulatory change could impose disproportionate compliance burdens on the Company. In such circumstances representation is made to ensure that the special circumstances of investment trusts are recognised. Shareholder documents and announcements, including the Company's published Interim and Annual Report and Financial Statements, are subject to stringent review processes, and procedures are in place to ensure adherence to the Transparency Directive and the Market Abuse Directive with reference to inside information.

Custody and Depositary Risk – safe custody of the Company's assets may be compromised through control failures by the Depositary, including cyber security incidents. To mitigate this risk, the Audit Committee receives six monthly reports from the Depositary confirming safe custody of the Company's assets held by the Custodian. Cash and portfolio holdings are independently reconciled to the Custodian's records by the Managers. The Custodian's assured internal controls reports are reviewed by Baillie Gifford's Business Risk Department and a summary of the key points is reported to the Audit Committee and any concerns investigated. In addition, the existence of assets is subject to annual external audit.

Operational Risk - failure of Baillie Gifford's systems or those of other third party service providers could lead to an inability to provide accurate reporting and monitoring or a misappropriation of assets. To mitigate this risk, Baillie Gifford has a comprehensive business continuity plan which facilitates continued operation of the business in the event of a service disruption (including any disruption resulting from the Covid-19 pandemic) or major disaster. Following the relaxation of Covid-19 restrictions by the Scottish and UK Governments, Baillie Gifford has begun to see a gradual increase in office attendance. A hybrid model is now operating, with staff determining the most appropriate split between working from home and working in the office. The Board reviews Baillie Gifford's Report on Internal Controls and the reports by other key third party providers are reviewed by Baillie Gifford on behalf of the Board. The other key third party service providers have not experienced significant operational difficulties affecting their respective services to the Company.

Cyber Security Risk – a cyber attack on Baillie Gifford's network or that of a third party service provider could impact the confidentiality, integrity or availability of data and systems. To mitigate this risk, the Audit Committee reviews Reports on Internal Controls published by Baillie Gifford and other third party service providers. Baillie Gifford's Business Risk Department report to the Audit Committee on the effectiveness of information security controls in place at Baillie Gifford and its business continuity framework. Cyber security due diligence is performed by Baillie Gifford on third party service providers which includes a review of crisis management and business continuity frameworks. Leverage Risk – the Company may borrow money for investment purposes (sometimes known as 'gearing' or 'leverage'). If the investments fall in value, any borrowings will magnify the impact of this loss. If borrowing facilities are not renewed, the Company may have to sell investments to repay borrowings. To mitigate this risk, all borrowing facilities require the prior approval of the Board and leverage levels are discussed by the Board and Managers at every meeting. Covenant levels are monitored regularly. The Company's investments are in listed securities that are readily realisable. Further information on leverage can be found on page 61 and in the Glossary of Terms and Alternative Performance Measures on pages 62 and 63.

Political Risk – political developments are monitored and considered by the Board. Following the departure of the UK from the European Union, the Board continues to assess the potential consequences for the Company's future activities including those that may arise from further constitutional change.

Emerging Risks – as explained on pages 25 and 26, the Board has regular discussions on principal risks and uncertainties, including any risks which are not an immediate threat but could arise in the longer term. The Board considers that the key emerging risks arise from the interconnectedness of the global economy and the related exposure of the investment portfolio to external and emerging threats such as the societal and financial implications of an escalation of the Russia-Ukraine conflict, cyber risk, new coronavirus variants or similar public health threats. This is mitigated by the Investment Managers' close links to the investee companies and their ability to ask questions on contingency plans. The Investment Manager believes the impact of such events may be to slow the pace of growth rather than to invalidate the investment rationale over the long term.

Viability Statement

Notwithstanding that the continuation of the Company is subject to approval by shareholders every five years, with the next vote at the Annual General Meeting in 2024, the Directors have, in accordance with provision 31 of the UK Corporate Governance Code, assessed the prospects of the Company over a five year period. The Directors continue to believe this period to be appropriate as it reflects the Company's longer term investment strategy and to be a period during which, in the absence of any adverse change to the regulatory environment and to the tax treatment afforded to UK investment trusts, they do not expect there to be any significant change to the current principal risks facing the Company nor to the effectiveness of the controls employed to mitigate those risks. Furthermore, the Directors do not reasonably envisage any change in strategy or any events which would prevent the Company from operating over a period of five years.

In considering the viability of the Company, the Directors have conducted a robust assessment of each of the principal and emerging risks and uncertainties, including climate change, detailed on pages 7 to 9 and in particular the impact of market risk where a significant fall in UK equity markets would adversely impact the value of the investment portfolio. The Company's investments are listed and readily realisable and can be sold to meet its liabilities as they fall due. The Directors have also considered the Company's leverage and liquidity in the context of the unsecured revolving credit loan facility of £20 million expiring in July 2022, which had £6,450,000 drawn down at 30 April 2022 and £8,450,000 drawn down as at 8 June 2022. Specific leverage and liquidity stress testing was conducted during the year, including consideration of the risk of further market deterioration resulting from the Covid-19 pandemic and increasing geopolitical concerns. The stress testing did not indicate any matters of concern. In addition, all of the key operations required by the Company are outsourced to third party service providers and it is reasonably considered that alternative providers could be engaged at relatively short notice where necessary.

Based on the Company's processes for monitoring revenue projections and operating costs, share price discount/premium, the Managers' compliance with the investment objective, asset allocation, the portfolio risk profile, leverage, counterparty exposure, liquidity risk, financial controls and the Managers' operational resilience, the Directors have concluded that there is a reasonable expectation that the Company will be able to continue in operation and meet its liabilities as they fall due over the next five years subject to passing the continuation vote at the Annual General Meeting in 2024.

Section 172 Statement

Under section 172 of the Companies Act 2006, the directors of a company must act in the way they consider, in good faith, would be most likely to promote the success of the company for the benefit of its members as a whole, and in doing so have regard (amongst other matters and to the extent applicable) to:

- (a) the likely consequences of any decision in the long-term;
- (b) the interests of the company's employees;
- (c) the need to foster the company's business relationships with suppliers, customers and others;
- (d) the impact of the company's operations on the community and the environment;
- (e) the desirability of the company maintaining a reputation for high standards of business conduct; and
- (f) the need to act fairly as between members of the company.

In this context and having regard to the Company being an externally-managed investment company with no employees, the Board considers that the Company's key stakeholders are its existing and potential new shareholders, its externally-appointed managers (Baillie Gifford) and other professional service providers (corporate broker, registrar, auditor and depositary), lenders, wider society and the environment.

Great importance is placed by the Board on communication with shareholders and the Annual General Meeting provides the key forum for the Board and Managers to present to shareholders on the performance of the Company and on the future plans/ prospects for the Company (see Notice of Meeting on page 53). It also allows shareholders the opportunity to meet with the Board and Managers and to raise questions and concerns. The Chairman is available to meet with shareholders as appropriate and the Managers meet regularly with shareholders and their respective representatives, reporting back on views to the Board. Shareholders may also communicate with the Board at any time by writing to them at the Company's registered office, writing to the Company's broker or emailing the Managers at <u>trustenquiries@bailliegifford.com</u>. These communication opportunities help inform the Board when considering how best to promote the success of the Company for the benefit of all shareholders over the long-term.

The Board seeks to engage with its Managers and other service providers in a collaborative and collegiate manner, with open and respectful discussion and debate being encouraged, whilst also ensuring that appropriate and regular challenge is brought and evaluation is conducted. The aim of this approach is to enhance service levels and strengthen relationships with the Company's providers with a view to ensuring the interests of the Company's shareholders and other stakeholders are best served by keeping cost levels proportionate and competitive, by maintaining the highest standards of business conduct and by upholding the Company's values.

Whilst the Company's operations are limited (with all substantive operations being conducted by the Company's third party service providers), the Board is keenly aware of the need to consider the impact of the Company's investment strategy and policy on wider society and the environment. The Board considers that its oversight of environmental, social and governance (ESG) matters is an important part of its responsibility to all stakeholders and that proper consideration of ESG factors sits naturally with the Company's long-term approach to investment. The Board monitors the Managers' response to the current and anticipated global impact of climate change on its investment strategy. Further details on the Managers' engagement on these matters can be found in its annual Stewardship Report which is available on the Managers' website at **bailligegifford.com** and also on pages 14 and 15. The Board's approach to matters of diversity is set out on page 25.

The Board recognises the importance of keeping the interests of the Company's shareholders, and of acting fairly between them, firmly front of mind in its key decision making and the Company Secretaries are at all times available to the Board to ensure that suitable consideration is given to the range of factors to which the Directors should have regard. In addition to ensuring that the Company's stated investment objective was being pursued, key decisions and actions during the year which have required the Directors to have regard to applicable section 172 factors include:

- Ms Cathy Pitt was appointed to the Board following Mr Scott Cochrane retiring during the year to enhance the breadth, depth and diversity of the Board;
- The Company's revised investment policy was adopted by shareholders at the AGM on 5 August 2021 to enable the Company to invest in unlisted companies. The first unlisted investment, in Wayve Technologies Ltd, was made in January 2022; and
- In July 2021, the Company replaced its one year £20 million revolving credit facility with National Australia Bank with a £20 million revolving one year credit facility with The Royal Bank of Scotland International Limited which provides the Company a borrowing capacity in order to generate improved returns to shareholders through the deployment of gearing.

Employees, Human Rights and Community Issues

The Board recognises the requirement to provide information about employees, human rights and community issues. As the Company has no employees, all its Directors are non-executive and all its functions are outsourced, there are no disclosures to be made in respect of employees, human rights and community issues. Further information on the Company's approach to environmental, social and governance (ESG) matters is provided on page 27.

Gender Representation

The Board comprises four Directors, two female and two male. The Company has no employees. The Board's policy on diversity is set out on page 25.

Environmental, Social and Governance Policy

Details of the Company's policy on socially responsible investment can be found under Corporate Governance and Stewardship on page 27.

The Company considers that it does not fall within the scope of the Modern Slavery Act 2015 and it is not, therefore, obliged to make a slavery and human trafficking statement. In any event, the Company considers its supply chains to be of low risk as its suppliers are typically professional advisers. A statement by the Managers under the Act has been published on the Managers' website at <u>bailliegifford.com</u>.

Future Developments of the Company

The outlook for the Company for the next 12 months is set out in the Chairman's Statement on pages 2 and 3 and the Managers' Report on pages 11 and 12.

The Strategic Report, which includes pages 2 to 17 was approved by the Board of Directors and signed on its behalf on 9 June 2022.

Carolan Dobson Chairman

Managers' Report

Although there is clearly a lot going on in the world, not least the tragic events in Ukraine, in this report we will be focussing on the portfolio as we are acutely aware that we have encountered a run of poor investment performance which was particularly pronounced in the second half of the Company's financial year. As long-term investment managers, some might imagine we're impervious to periods of inevitable underperformance. This is not the case. We understand it's tough, that it has impacted your overall portfolio return and we are suitably chastened in having to report on what must be unwelcome and unsettling news. It also means that whilst we don't know what lies around the corner, we do know that challenge and support is required during such times of market volatility and uncertainty. Generating a very poor relative return over the financial year leads to the fair and challenging question of 'what's gone wrong?' It's hard to generalise but part of this can be attributed to the fact that the broad UK index is heavily skewed to a small number of large companies particularly in the oil & gas, banking and pharmaceutical sectors, which we typically don't own and, which have been outperforming as oil prices hit record highs, interest rates rise (and are expected to rise further), and some investors seek safety in more defensive names. However, we think the main reason is that a material stock market rotation has taken place in which 'growth' businesses have fallen out of favour and their share prices have consequently performed poorly. We are aware that this sounds rather pat, but its plausibility is supported by the fact that the worst contributors to our relative underperformance over the financial year were stocks that we own while the list of positive stock contributors to relative performance was dominated by stocks we didn't own i.e. individual stocks not held that underperformed the benchmark. In other words, as stock pickers of a relatively concentrated portfolio there is no place to hide. However, it also leads to this simple but powerful observation: we have spent a lot of time re-examining the fundamentals of the companies in the portfolio and we believe that they remain strong.

For example, our largest detractor to relative performance over the year was the animal genetics company, Genus. Its share price halved as a severe cyclical downturn in the Chinese porcine market is affecting Genus' short-term profitability which is linked to the amount of pigs being reared and royalties received. However, we believe this reinforces the long-term opportunity for Genus as it should provide a further powerful boost to the ongoing consolidation and industrialisation of the pig farming industry and the growth of large-scale producers. We believe the company's world-leading genetics and its substantial investments into its Chinese supply chain over the last five years has put it in a great position to exploit this favourable industry backdrop. When considering the potential for an excellent investment outcome, our conviction in Genus' ability to achieve similarly high market share levels in China to the ones it boasts in other large porcine genetics markets, such as North and South America, matters far more than the lack of short-term profit progression or any attempts to predict a cyclical uptick.

You therefore won't be surprised that we're sticking to our process. The boxer Mike Tyson reportedly said, "everyone has a plan until they get punched in the face". All too often we see underperformance in the investment world leading to style drift. The time-honoured investment process is jettisoned when the punch in the face of (inevitable) poor performance arrives.

However, we believe that changing our investment approach would result in poor long-term outcomes; it would incur costs and ultimately mean shareholders would hold a different type of portfolio to that which they bought into. That's before we even get to the question of whether we have the skill to time shifts in market sentiment (which we don't). What it boils down to, on our part, is a commitment that we won't change our long-established and successful long term investment approach although we acknowledge that it is one that will come with its ups and downs along the way. Having a supportive long-term corporate culture is another invaluable asset in these times: we don't have management breathing down our necks demanding we fix things as doing so would make things worse rather than better.

Rather than being obsessed by short-term share price gyrations, however dramatic those may appear to be, we remain focused on what we can control - methodically and calmly re-examining the fundamentals of the companies in the portfolio and assessing whether from today's starting point, they can meet our return hurdles over the next five years. It's about ensuring companies can demonstrate pricing power and resilience in the face of higher inflation, and, ultimately, significantly increasing earnings. If this comes together then share price outperformance should follow. Evidence of the healthy fundamentals of the portfolio was highlighted during the recent reporting season when many of the companies highlighted that they were now financially in a better position than they were pre-pandemic. Given the terrible shock to the global and domestic economy caused by Covid, this is astounding. It is on this basis we can be optimistic about the long-term prospects for the portfolio.

This is not to say that we aren't considering developments in the portfolio: the large investment programme announced by the platform Hargreaves Lansdown (a position we reduced in the second half of our financial year), the competition in the food delivery markets that Just Eat Takeaway.com operates in and the tricky trading issues for Boohoo.com are all giving us pause for thought. While it is tempting to magnify these challenges to something systemic, there are always matters in a portfolio that require assessment and we don't see anything unusual in that respect. Equally, when we look at stocks that have been subject to a market sell-off, such as Games Workshop, Farfetch, Wise, Lancashire, Integrafin and Just Group, it's hard for us to square this with their compelling long term growth opportunities and, in some cases, their stronger fundamentals coming out of the pandemic. Some do have some near-term issues to bear which the market has fixated on, but if as a long-term investor, we deem them manageable, then we believe that we'd be daft to throw in the towel on them. Put another way, the last year illustrates the difference between volatility and the permanent loss of capital. As owners of a portfolio of businesses, we are suffering from Mr Market currently offering us lower, and in some cases, derisory prices for many of our holdings. We see our job as stewards of shareholders' capital to not grumble or protest about the prices being offered but to simply have the discipline and patience not to accept them. In doing so we would crystallise the loss of capital and make it real. The benefit of the investment trust structure and the permanent nature of the Company's capital structure means that we have the ability to be patient and wait for the fundamentals of our companies to be better appreciated.

This in part explains why the overall portfolio turnover remained relatively low over the year at 5.3% with three names exited and five new investments made; with the exception of Wayve (see below) and the sale of Jackson Financial, which was a holding received as a consequence of a demerger from Prudential, these transactions were commented on in the Company's Interim Report to 31 October 2021. That said, we are assessing more potentially attractive ideas than we've seen for some years which is another sign that paradoxically, despite recent performance, as growth investors we are excited by the growing pool of potential investment opportunities. That's not a prediction of when our style may return to favour, merely that we are assuredly not beset by doom and gloom. While our level of invested borrowings remains modest at 2% as at 30 April 2022, this could potentially increase when the right opportunities present themselves.

The one new position initiated in the second half of the Company's financial year was our first investment in a private business, Wayve, which is developing software for self-driving vehicles in London using end-to-end deep learning (or in popular parlance artificial intelligence). This is a very difficult problem, but the pay-offs to making a system work and obtaining regulatory approval are extremely large. Wayve appears to be well placed with its differentiated approach of training a single neural net on the whole problem, allowing AI to develop solutions without the imposition of human-coded rules. The Al is developed using just a few cameras placed on vehicles operated by high-traffic fleet partners such as Ocado. In theory, its approach is much cheaper and better able to adapt to new environments than more 'traditional' approaches to autonomous driving, which are yet to be deployed beyond limited pilots despite the many billions invested. We also believe Wayve has a high-quality management team who have attracted some of the best machine learning experts as investors, advisors and employees.

ESG engagement and consideration is an important component of what we do as portfolio managers. We have highlighted some examples of our ESG engagement over the last year on pages 14 and 15 of the Annual Report. However please note that these are examples of our overall approach and are only some of the conversations that we have with management teams and boards. We also try to adopt a respectful rather than grandstanding approach when reporting engagement. The result is possibly a drier read than possibly expected but in that we are unrepentant. That's because it is key for us as shareholders that we build relationships with our businesses and that means engaging in honest, frank and open dialogue. We believe that this is valued by companies who in turn rightly expect us to behave responsibly when we report on our engagement with them. It's a delicate line to tread but it certainly doesn't mean that we pull our punches. For example, we opposed Rio Tinto's vote on climate change at its recent AGM as being insufficiently ambitious despite the company making the case to us and us acknowledging the

undoubted progress made on a crucial issue that will impact the business. Our approach here is to continue the dialogue. With more debate and encouragement, we will see if Rio Tinto can move to an even better position that we can support. It illustrates that patient long term engagement is sometimes not neat, simple, or even potentially rewarding in the short term. Yet it's an incredibly important thing to do well as thoughtful decisions by the board and management could impact a business positively for many years to come (or vice versa).

Outlook

We firmly believe that to add value over the long term, we need to be different from the index and we do this by investing in a carefully curated selection of what we think are the best growth businesses in the UK market and holding them over the long-term. Easy to say but not so easy to execute. Investing through several market cycles, a dotcom boom and bust, and even a Global Financial Crisis (or two) means we know that even the strongest investment process will have to withstand the odd haymaker of a punch. However, no matter what gets thrown at us, having the experience to trust in our tried and tested process, will (we believe) get us through these challenging times. To paraphrase Muhammad Ali, the investor who is not courageous enough to take risks will accomplish nothing in life. Short-term underperformance is uncomfortable, especially of the magnitude we're reporting on, but we believe it's also an inevitable part of the path to superior long-term returns. We know and understand that you expect better of us in the future. All we can say in response is that the strength of conviction in our process and the portfolio which derives from it, lead us to the conclusion that the Company's portfolio is well placed to deliver tangible value over the next few years.

Iain McCombie and Milena Mileva Baillie Gifford & Co 9 June 2022

For a definition of terms, see Glossary of Terms and Alternative Performance Measures on pages 62 and 63. Past performance is not a guide to future performance.

The Managers' Core Investment Principles

Investment Philosophy

The following are the three core principles underpinning our investment philosophy. We have a consistent, differentiated long-term investment approach to managing UK equities that should stand investors in the Company in good stead:

Growth

We search for the few companies which have the potential to grow substantially and profitably over many years. Whilst we have no insight into the short-term direction of a company's share price, we believe that, over the longer term, those companies which deliver above average growth in cash flows will be rewarded with above average share price performance and that the power of compounding is often under-appreciated by investors. Successful investments will benefit from a rising share price and also from income accumulated over long periods of time.

Patience

Great growth companies are not built in a day. We firmly believe that investors need to be patient to fully benefit from the scale of the potential. Our investment time horizon, therefore, spans decades rather than quarters and our portfolio turnover^{*}, at 5.3%, is significantly below the UK industry average. This patient, long-term approach affords a greater chance for the superior growth and competitive traits of companies to emerge as the dominant influence on their share prices and allows compounding to work in the investors' favour.

Active Investment Management

It is our observation that many investors pay too much attention to the composition of market indices and active managers should make meaningful investments in their best ideas regardless of the weightings of the index. For example, we would never invest in a company just because it is large or to reduce risk. As a result, shareholders should expect the composition of the portfolio to be significantly different from the benchmark. This differentiation is a necessary condition for delivering superior returns over time and shareholders should be comfortable tolerating the inevitable ups and downs in short-term relative performance that will follow from that.

Portfolio construction flows from the investment beliefs stated above.

The Managers' Stewardship Principles

We have a responsibility to behave as supportive and constructively engaged long-term investors. Our approach favours a small number of simple principles which help shape our interactions with companies:

Prioritisation of long-term value creation

We encourage company management and their boards to be ambitious and focus their investments on long-term value creation.

Sustainable business practices

We look for companies to act as responsible corporate citizens, working within the spirit and not just the letter of the laws and regulations that govern them.

Fair treatment of stakeholders

We believe it is in the long-term interests of companies to maintain strong relationships with all stakeholders, treating employees, customers, suppliers, governments and regulators in a fair and transparent manner.

A constructive and purposeful board

We believe that boards play a key role in supporting corporate success and representing the interests of minority shareholders.

Long-term focused remuneration with stretching targets

We look for remuneration policies that are simple, transparent and reward superior strategic and operational endeavour.

Climate Transition Framework

The Managers use a four-question Climate Transition Framework (outlined below) to undertake detailed climate specific analysis on the highest emitting companies in the portfolio. The answers to these questions help determine decisions about the weightings of holdings within the portfolio, engagement priorities and decisions around potential divestments.

- 1. Are the company's products or services essential?
 - Do cleaner alternatives exist?
- Does the company have a credible strategy to decarbonise and mitigate its impact consistent with limiting global temperature increases to 1.5°C above pre-industrial levels?
 - Does the corporate culture support this strategy?
- 3. Is it a climate solution provider?
 - Is it likely to be a direct player, or material influencer, in the transition to a net zero economy?
 - How will it contribute to the transition?
- 4. How is it exposed to broader transitional and physical risks associated with climate change and the transition to net zero?

ESG Engagement

By engaging with companies, we seek to build constructive relationships with them, to better inform our investment activities and, where necessary, effect change within our holdings, ultimately with the goal of achieving better returns for our shareholders. The four examples below demonstrate our stewardship approach through constructive, ongoing engagement.

Prudential

Prudential provides life and health insurance and asset management services with a focus on Asia and Africa.

In December 2021, we spoke with the Chair, Baroness Shriti Vadera, who had been appointed to the role in January after joining the board the previous year. We provided candid feedback on the board's handling of the (September 2021) demerger of Jackson Financial, the US arm. This transaction had not gone to plan, shareholders had paid the price and the debacle had damaged the board's reputation. The Chair acknowledged the poor execution, explained contributory factors and we talked about actions the board was taking to put things right and get onto the front foot.

In March 2022 we spoke with the Chair again following news that the CEO was stepping down. At the same time it was announced that the CFO would serve as Interim CEO to provide continuity and help with the transition until he too steps down. The purpose of our call was to explore the leadership transition and the board's decision that the new CEO and CFO would be based in Asia. The Chair, who has experience of CEO searches at other firms, assured us the process to identify CEO candidates was underway. Following the call, we were satisfied with the succession management process and, as most of the business and growth potential is in Asia, with the decision to base the executives in Asia.

Abcam

Abcam is a biosciences company that provides products used by research scientists. Its shares are listed on the AIM market in London and, since October 2020, also on the US Nasdaq Index. The Nasdaq listing reflects Abcam's presence and growth potential in the US, where most of its peers operate, and the enthusiasm of US investors for the sector. While the listing arrangement suits Abcam as a business, it can create challenges as they try to balance the expectations of UK and US investors, for example in relation to executive pay.

As a large and long-term investor, we were consulted at an early stage regarding a proposal to amend remuneration arrangements. Their focus was on ensuring the company could attract and retain key talent in the context of a highly competitive US market where a UK pay structure left Abcam's reward opportunity lagging that of peers. While we were broadly sympathetic, we engaged extensively to help shape a new arrangement that would straddle UK and US practice, align reward with performance, incorporate safeguards and, importantly, would reduce the significant risk of key management leaving the business. This engagement involved discussion with the Chair and Chair of the Remuneration Committee. We have also continued to speak with the Chair about governance more generally and he has clearly been interested in our perspective from outside the boardroom. Since the Trust's year end, for example, we have discussed with him how the board is working following approval of the pay policy and the appointment of new independent non-executives, including international talent to reflect Abcam's growth opportunities in the US and China.

Our sense is that the scope, depth and manner of our engagement has further strengthened our relationship with Abcam's board.

Genus

Genus is the world leading animal genetics business. It analyses DNA to try and find the strongest genetic profiles to breed elite pigs and cows.

The company is in an interesting position from a climate perspective. We all know of the damaging emissions from livestock. To reduce these emissions there are broadly speaking three options: stop eating meat, feed livestock differently or source the most efficient cows. While we are keeping an eye on dietary trends, Genus' leadership position in science enables its customers to get more protein from fewer animals and using less feed. By increasing animal productivity, Genus should enable farmers to produce more with less, thus directly influencing a reduction in emissions intensity across the livestock industry. In our engagement, we have encouraged management to explore ways to measure the impact of Genus' products in reducing carbon emissions within customers' operations.

In a meeting with the executives and Head of Sustainability, we discussed the wider steps being taken to address emissions and the pathway towards their net zero 2050 target. We learned more about their commitment to new initiatives that demonstrate their pursuit of lower-carbon operations. A good example would be their plans to build a biogas capture project. It is hoped that by investing in this technology Genus will be able to capture gases from manure that could then be reused in place of fossil fuel.

Following engagement, our thinking is that the Genus board understands the relevance of climate to the business and there's evidence it's been taking it seriously.

While the initial tendency might be to think that Genus' business is not compatible with decarbonisation, a closer look the situation shows it is more nuanced and that Genus might be better described as an interesting science, technology and product company in a climate context. It just goes to show how complex climate considerations can be and the importance of engagement to understand company specific challenges and ambitions.

Rio Tinto

Rio Tinto is a metals and mining company that finds, mines and processes resources worldwide.

Topics of engagement included the board and governance, remuneration and climate strategy.

Our engagement objectives were to promote governance practices that support responsible operating behaviour and the creation of long-term shareholder value following the Juukan Gorge incident in 2020; to improve remuneration arrangements; to ensure the board's climate strategy is suitably stretching to support future business growth in a low carbon world.

We engaged with various members of the board and the senior leadership team both directly and in collaboration through the Investor Forum. We participated in two separate consultations: firstly, having voted against payoffs to departing management at the 2021 AGM, we participated in a remuneration consultation. Our aim was to encourage the strengthening of safeguards in event of termination of employment and an improved alignment of pay with performance. Secondly, following Rio's decision to include an advisory Say on Climate vote on its 2022 AGM agenda, we discussed with their climate advisor – and later the Chair – the company's targets to reduce emissions and encouraged greater ambition. Other discussion points have been Rio's response to a workplace culture report and the appointment of Dominic Barton as the Chair's successor.

Since the Trust's year end, we have had an encouraging first meeting with the new Chair.

We were satisfied with the outcome of the remuneration review and will monitor how it works in practise. We were pleased that, during the climate consultation process, the company strengthened its scope 1 and 2 emission reduction targets for 2030. However these emissions only account for around 5% of Rio's total footprint, with downstream scope 3 emissions, particularly from the production of steel, the largest contributors. Accordingly, our conversations focused on how Rio intends to work with customers and other stakeholders to cut these emissions, what it sees as the key challenges and how these might impact the sustainability of the business. We reiterated our view that Rio can do more to address its value chain emissions and encouraged the company to engage with key stakeholders and commit appropriate investment.

List of Investments at 30 April 2022

Name	Business	Fair value £'000	% of tota assets
Basic Materials			
Rio Tinto	Metals and mining company	8,622	2.8
Bodycote	Heat treatment and materials testing	4,306	1.4
Victrex	Speciality high-performance chemicals manufacturer	4,243	1.4
		17,171	5.6
Consumer Discretionary			
RELX	Professional publications and information provider	11,416	3.7
Games Workshop	Toy manufacturer and retailer	11,022	3.6
Howden Joinery	Manufacturer and distributor of kitchens to trade customers	10,949	3.5
Burberry	Luxury goods retailer	6,357	2.1
4imprint	Direct marketer of promotional merchandise	4,771	1.5
Farfetch	Technology platform for the global fashion industry	3,805	1.2
Boohoo.com	Online fashion retailer	2,442	0.8
Naked Wines	Online wine retailer	1,311	0.4
		52,073	16.8
Consumer Staples			
Diageo	International drinks company	11,430	3.7
·		11,430	3.7
Financials			
	UK wealth manager	13,912	4.5
St. James's Place	UK wealth manager Insurance and investment management company	13,912 8,177	4.5 2.6
St. James's Place Legal & General			
St. James's Place Legal & General HomeServe	Insurance and investment management company	8,177	2.6
St. James's Place Legal & General HomeServe Prudential	Insurance and investment management company Domestic insurance	8,177 7,938	2.6 2.6
St. James's Place Legal & General HomeServe Prudential Molten Ventures	Insurance and investment management company Domestic insurance International life insurer	8,177 7,938 7,693	2.6 2.6 2.5
St. James's Place Legal & General HomeServe Prudential Molten Ventures Just Group	Insurance and investment management company Domestic insurance International life insurer Technology focused venture capital firm	8,177 7,938 7,693 7,413	2.6 2.6 2.5 2.4
St. James's Place Legal & General HomeServe Prudential Molten Ventures Just Group IntegraFin	Insurance and investment management company Domestic insurance International life insurer Technology focused venture capital firm Provider of retirement income products and services	8,177 7,938 7,693 7,413 6,656	2.6 2.6 2.5 2.4 2.1
St. James's Place Legal & General HomeServe Prudential Molten Ventures Just Group IntegraFin Lancashire Holdings	Insurance and investment management company Domestic insurance International life insurer Technology focused venture capital firm Provider of retirement income products and services Provides platform services to financial clients	8,177 7,938 7,693 7,413 6,656 5,223 5,145	2.6 2.6 2.5 2.4 2.1 1.7
St. James's Place Legal & General HomeServe Prudential Molten Ventures Just Group IntegraFin Lancashire Holdings Hargreaves Lansdown	Insurance and investment management company Domestic insurance International life insurer Technology focused venture capital firm Provider of retirement income products and services Provides platform services to financial clients General insurance UK retail investment platform	8,177 7,938 7,693 7,413 6,656 5,223 5,145 4,907	2.6 2.6 2.5 2.4 2.1 1.7 1.7
St. James's Place Legal & General HomeServe Prudential Molten Ventures Just Group IntegraFin Lancashire Holdings Hargreaves Lansdown Hiscox	Insurance and investment management company Domestic insurance International life insurer Technology focused venture capital firm Provider of retirement income products and services Provides platform services to financial clients General insurance UK retail investment platform Property and casualty insurance	8,177 7,938 7,693 7,413 6,656 5,223 5,145 4,907 4,582	2.6 2.6 2.5 2.4 2.1 1.7 1.7 1.6 1.5
Financials St. James's Place Legal & General HomeServe Prudential Molten Ventures Just Group IntegraFin Lancashire Holdings Hargreaves Lansdown Hiscox IG Group AJ Bell	Insurance and investment management company Domestic insurance International life insurer Technology focused venture capital firm Provider of retirement income products and services Provides platform services to financial clients General insurance UK retail investment platform Property and casualty insurance Spread betting website	8,177 7,938 7,693 7,413 6,656 5,223 5,145 4,907 4,582 3,508	2.6 2.6 2.5 2.4 2.1 1.7 1.7 1.6 1.5 1.1
St. James's Place Legal & General HomeServe Prudential Molten Ventures Just Group IntegraFin Lancashire Holdings Hargreaves Lansdown Hiscox IG Group	Insurance and investment management company Domestic insurance International life insurer Technology focused venture capital firm Provider of retirement income products and services Provides platform services to financial clients General insurance UK retail investment platform Property and casualty insurance	8,177 7,938 7,693 7,413 6,656 5,223 5,145 4,907 4,582	2.6 2.6 2.5 2.4 2.1 1.7 1.7 1.6 1.5
St. James's Place Legal & General HomeServe Prudential Molten Ventures Just Group IntegraFin Lancashire Holdings Hargreaves Lansdown Hiscox IG Group AJ Bell	Insurance and investment management company Domestic insurance International life insurer Technology focused venture capital firm Provider of retirement income products and services Provides platform services to financial clients General insurance UK retail investment platform Property and casualty insurance Spread betting website	8,177 7,938 7,693 7,413 6,656 5,223 5,145 4,907 4,582 3,508 1,768	2.6 2.5 2.4 2.1 1.7 1.7 1.6 1.5 1.1 0.6
St. James's Place Legal & General HomeServe Prudential Molten Ventures Just Group IntegraFin Lancashire Holdings Hargreaves Lansdown Hiscox IG Group	Insurance and investment management company Domestic insurance International life insurer Technology focused venture capital firm Provider of retirement income products and services Provides platform services to financial clients General insurance UK retail investment platform Property and casualty insurance Spread betting website Investment platform	8,177 7,938 7,693 7,413 6,656 5,223 5,145 4,907 4,582 3,508 1,768	2.6 2.5 2.4 2.1 1.7 1.7 1.6 1.5 1.1 0.6
St. James's Place Legal & General HomeServe Prudential Molten Ventures Just Group IntegraFin Lancashire Holdings Hargreaves Lansdown Hiscox IG Group AJ Bell Healthcare	Insurance and investment management company Domestic insurance International life insurer Technology focused venture capital firm Provider of retirement income products and services Provides platform services to financial clients General insurance UK retail investment platform Property and casualty insurance Spread betting website Investment platform	8,177 7,938 7,693 7,413 6,656 5,223 5,145 4,907 4,582 3,508 1,768 76,922	2.6 2.5 2.4 2.1 1.7 1.7 1.6 1.5 1.1 0.6 24.9 3.4
St. James's Place Legal & General HomeServe Prudential Molten Ventures Just Group IntegraFin Lancashire Holdings Hargreaves Lansdown Hiscox IG Group AJ Bell Healthcare Abcam	Insurance and investment management company Domestic insurance International life insurer Technology focused venture capital firm Provider of retirement income products and services Provides platform services to financial clients General insurance UK retail investment platform Property and casualty insurance Spread betting website Investment platform Online platform selling antibodies to life science researchers World leading animal genetics company	8,177 7,938 7,693 7,413 6,656 5,223 5,145 4,907 4,582 3,508 1,768 76,922	2.6 2.6 2.5 2.4 2.1 1.7 1.7 1.6 1.5 1.1 0.6 24.9 3.4 2.6
St. James's Place Legal & General HomeServe Prudential Molten Ventures Just Group IntegraFin Lancashire Holdings Hargreaves Lansdown Hiscox IG Group AJ Bell Healthcare Abcam Genus Exscientia	Insurance and investment management company Domestic insurance International life insurer Technology focused venture capital firm Provider of retirement income products and services Provides platform services to financial clients General insurance UK retail investment platform Property and casualty insurance Spread betting website Investment platform Online platform selling antibodies to life science researchers World leading animal genetics company Biotech company	8,177 7,938 7,693 7,413 6,656 5,223 5,145 4,907 4,582 3,508 1,768 76,922 10,667 8,037 1,122	2.6 2.6 2.5 2.4 2.1 1.7 1.7 1.6 1.5 1.1 0.6 24.9 3.4 2.6 0.4
St. James's Place Legal & General HomeServe Prudential Molten Ventures Just Group IntegraFin Lancashire Holdings Hargreaves Lansdown Hiscox IG Group AJ Bell Healthcare Abcam Genus	Insurance and investment management company Domestic insurance International life insurer Technology focused venture capital firm Provider of retirement income products and services Provides platform services to financial clients General insurance UK retail investment platform Property and casualty insurance Spread betting website Investment platform Online platform selling antibodies to life science researchers World leading animal genetics company	8,177 7,938 7,693 7,413 6,656 5,223 5,145 4,907 4,582 3,508 1,768 76,922	2.6 2.6 2.5 2.4 2.1 1.7 1.7 1.6 1.5 1.1 0.6 24.9 3.4 2.6

Name	Business	Fair value £'000	% of total assets
Industrials			
Volution Group	Supplier of ventilation products	13,176	4.3
Bunzl	Distributor of consumable products	11,252	3.6
Renishaw	World leading metrology company	10,142	3.3
Ashtead	Construction equipment rental company	10,050	3.2
Experian	Global provider of credit data and analytics	8,069	2.6
FDM Group	Provider of professional services focusing on information technology	7,969	2.6
Halma	Specialist engineer	7,922	2.6
Inchcape	Car wholesaler and retailer	7,000	2.3
PageGroup	Recruitment consultancy	5,365	1.7
Euromoney Institutional Investor	Specialist publisher	3,147	1.0
Wise	Online platform to send and receive money	2,652	0.8
		86,744	28.0
Real Estate			
Rightmove	UK's leading online property portal	10,048	3.2
Helical	Property developer	7,948	2.6
		17,996	5.8
Technology			
Auto Trader Group	Advertising portal for second hand cars in the UK	13,694	4.4
First Derivatives	IT consultant and software developer	6,024	1.9
Just Eat Takeaway.com	Operator of online and mobile market place for takeaway food	1,889	0.6
Wayve Technologies Ltd Series B Pref.®	Autonomous driving technology	1,392	0.5
		22,999	7.4
Total Equities		306,585	99.1
Net Liquid Assets		2,798	0.9
Total Assets		309,383	100.0

^(D) Denotes unlisted (private company) investment. **Stocks in bold are the 20 largest investments.**

Directors and Management

Members of the Board come from a broad variety of backgrounds. The Board can draw on an extensive pool of knowledge and experience.

Directors



Carolan Dobson was appointed a Director in 2014 and became Chairman in 2016. She is chairman of Brunner Investment Trust plc and Blackrock Latin American Investment Trust plc. Previously, she was Head of US equities at Murray Johnstone as well as Head of Pan-European equities global sectors and UK equities at Abbey National Asset Managers. She was also Head of Investment Trusts at Murray Johnstone and previously was Chair of JP Morgan European Discovery Trust plc and Abrdn Smaller Companies Income Trust plc.



Andrew Westenberger was appointed a Director in 2017 and became Chairman of the Audit Committee in 2017. He is Chief Financial Officer of Tysers Insurance Brokers, a leading independent specialist broker and risk management firm. Previously, he was group finance director of Brewin Dolphin Holdings PLC and Evolution Group Plc, a non-executive director and trustee of the Chartered Institute of Securities and Investments and held senior finance roles at Barclays Capital and Deutsche Bank. He is a Chartered Accountant.



Ruary Neill was appointed a Director in 2018 and became Senior Independent Director on 1 July 2021. He is currently a director of JP Morgan Emerging Markets Investment Trust plc and is a member of the Advisory Board, SOAS China Institute, London University. Previously, he worked in investment banking at UBS Investment Bank prior to which he spent several years in the financial sector working in Asian Equity Markets for UBS Investment Bank and Schroder Securities.



Cathy Pitt was appointed a Director on 5 August 2021. She is a Consultant Partner at international law firm CMS and has over 20 years' experience advising boards and asset managers on a broad range of corporate matters. She is a non-executive director of Gresham House Energy Storage Fund plc.

All of the Directors are members of the following Committees: Nomination, Remuneration and Management Engagement. All Directors are members of the Audit Committee with the exception of Carolan Dobson, who stepped down from the Committee in December 2018.

Managers and Secretaries

The Company has appointed Baillie Gifford & Co Limited, a wholly owned subsidiary of Baillie Gifford & Co, as its Alternative Investment Fund Manager ('AIFM') and Company Secretary. Baillie Gifford & Co Limited has delegated investment management services to Baillie Gifford & Co. Baillie Gifford & Co is an investment management firm formed in 1927 out of the legal firm Baillie Gifford, WS, which has been involved in investment management since 1908.

Baillie Gifford is one of the largest investment trust managers in the UK and currently manages thirteen closed-ended investment companies. Baillie Gifford also manage a listed investment company, unit trusts and Open Ended Investment Companies, together with investment portfolios on behalf of pension funds, charities and other institutional clients, both in the UK and overseas. Funds under the management or advice of Baillie Gifford total around £244 billion. Based in Edinburgh, it is one of the leading privately owned investment management firms in the UK, with 51 partners and a staff of around 1,700.

The Managers of Baillie Gifford UK Growth are lain McCombie and Milena Mileva. Iain and Milena are both partners at Baillie Gifford.

Baillie Gifford & Co and Baillie Gifford & Co Limited are both authorised and regulated by the Financial Conduct Authority.

Directors' Report

The Directors present their Report together with the audited Financial Statements of the Company for the year to 30 April 2022.

Corporate Governance

The Corporate Governance Report is set out on pages 20 to 32 and forms part of this Report.

Managers and Company Secretaries

Baillie Gifford & Co Limited, a wholly owned subsidiary of Baillie Gifford & Co, has been appointed as the Company's Alternative Investment Fund Manager ('AIFM') and Company Secretary. Baillie Gifford & Co Limited has delegated portfolio management services to Baillie Gifford & Co. Dealing activity and transaction reporting has been further sub-delegated to Baillie Gifford Overseas Limited and Baillie Gifford Asia (Hong Kong) Limited.

The Investment Management Agreement between the AIFM and the Company sets out the matters over which the Managers have authority in accordance with the policies and directions of, and subject to restrictions imposed by, the Board. The Investment Management Agreement is terminable on not less than six months' notice or on shorter notice in certain circumstances. Compensation would only be payable if termination occurred prior to the expiry of the notice period. The annual management fee is 0.5% of net assets, calculated and payable quarterly.

Careful consideration has been given by the Board as to the basis on which the management fee is charged. The Board considers that maintaining a relatively low ongoing charges ratio is in the best interests of shareholders. The Board is also of the view that calculating the fee with reference to performance would be unlikely to exert a positive influence over the long-term performance.

The Board considers the Company's investment management and secretarial arrangements on an ongoing basis and a formal review is conducted by the Management Engagement Committee annually. The Committee considered, amongst others, the following topics in its review: the quality of the personnel assigned to handle the Company's affairs; the investment process and the results achieved to date; investment performance; the administrative services provided by the Secretaries and the quality of information provided; the marketing efforts undertaken by the Managers; the relationship with the Managers; and, comparative peer group charges and fees.

Following the most recent review, the Management Engagement Committee concluded that the continuing appointment of Baillie Gifford & Co Limited as AIFM and Secretaries, and the delegation of investment management services to Baillie Gifford & Co and the further sub-delegation of dealing activity and transaction reporting to Baillie Gifford Overseas Limited, on the terms agreed, is in the interests of the Company and shareholders as a whole. This was subsequently approved by the Board.

Depositary

In accordance with the Alternative Investment Fund Managers Regulations, The Bank of New York Mellon (International) Limited has been appointed as Depositary to the Company. The Depositary's responsibilities include cash monitoring, safe keeping of the Company's financial instruments, verifying ownership and maintaining a record of other assets and monitoring the Company's compliance with investment limits and leverage requirements. The custody function is also undertaken by The Bank of New York Mellon (International) Limited ('the Custodian').

Directors

Information about the Directors, including their relevant experience, can be found on page 18.

Cathy Pitt was appointed to the Board on 5 August 2021 and is required to seek election by shareholders at the Annual General Meeting.

All other Directors will retire at the Annual General Meeting and offer themselves for re-election. Following a formal performance evaluation, the Chairman confirms that the Board considers that their performance continues to be effective and each remains committed to the Company. Their contribution to the Board is greatly valued and the Board recommends their re-election to shareholders.

Director Indemnification and Insurance

The Company has entered into qualifying third party deeds of indemnity in favour of each of its Directors. The deeds which were in force during the year to 30 April 2022 and up to the date of approval of this report, cover any liabilities that may arise to a third party, other than the Company, for negligence, default or breach of trust or duty. The Directors are not indemnified in respect of liabilities to the Company, any regulatory or criminal fines, any costs incurred in connection with criminal proceedings in which the Director is convicted or civil proceedings brought by the Company in which judgement is given against her or him. In addition, the indemnity does not apply to any liability to the extent that it is recovered from another person.

The Company maintains Directors' and Officers' liability insurance.

Conflicts of Interest

Each Director submits a list of potential conflicts of interest to the Board for consideration and approval at each meeting. The Board considers these carefully, taking into account the circumstances surrounding them prior to authorisation. Having considered the lists of potential conflicts there were no situations which gave rise to a direct or indirect interest of a Director which conflicted with the interests of the Company.

Dividend

The Board recommends a final dividend of 3.91p per ordinary share. No interim dividend was declared. Dividends are paid by way of a single final payment and will be at least the minimum permissible to maintain investment trust status after taking account of any variables.

If approved by shareholders at the Annual General Meeting, the recommended final dividend per ordinary share will be paid on 16 September 2022 to shareholders on the register at the close of business on 19 August 2022. The ex-dividend date is 18 August 2022.

Share Capital

Capital Structure

The Company's capital structure at 30 April 2022 consists of 160,917,184 ordinary shares of 25p each (2021 – 160,917,184) of which 153,495,484 (2021 – 153,020,484) are allotted and fully paid and 7,421,700 (2021 – 7,896,700) are held in treasury. There are no restrictions concerning the holding or transfer of the Company's ordinary shares and there are no special rights attached to any of the shares.

Dividend

The ordinary shares carry a right to receive dividends. Interim dividends are determined by the Directors, whereas the proposed final dividend is subject to shareholder approval.

Capital Entitlement

On a winding up, after meeting the liabilities of the Company, the surplus assets will be paid to ordinary shareholders in proportion to their shareholdings.

Voting

Each ordinary shareholder present in person or by proxy is entitled to one vote on a show of hands and, on a poll, to one vote for every share held.

Information on the deadlines for proxy appointments can be found on pages 55 and 56.

Major Interests in the Company's Shares

The Company has received notifications in accordance with the Financial Conduct Authority's Disclosure and Transparency Rules of the following interests in the voting rights attached to the Company's issued share capital.

Name	No of ordinary 25p shares held at 30 April 2022	% of issue*
Rathbone Investment Management Ltd & Rathbone Investment Management International Ltd (combined, indirect) Tilney Smith & Williamson Limited & Smith & Williamson Holdings Limited	15,402,823	10.0
(combined, indirect)	15,329,125	10.0
EFG Private Bank Limited (indirect)	7,627,405	5.0

Subsequent to the year end, City of London Investment Management Company Limited (indirect) advised they held 7,701,615 shares (5.0% of shares issued). EFG Private Bank Limited (indirect) also advised they held 7,655,054 shares (5.0% of shares issued). There have been no other changes to the major interests in the Company's shares intimated up to 8 June 2022.

* Ordinary shares in issue excluding treasury shares.

Annual General Meeting

Share Issuance Authority

At the last Annual General Meeting, the Directors were granted shareholders' approval for a general authority to allot shares and also an authority to issue shares or sell shares held in treasury on a non pre-emptive basis (without first offering such shares to existing shareholders pro-rata to their existing holdings). Both authorities expire at the forthcoming Annual General Meeting and the Directors are seeking shareholders' approval to renew them for a further year, as detailed below.

Resolution 10 in the Notice of Annual General Meeting seeks a general authority for the Directors to allot shares up to an aggregate nominal amount of £3,824,887. This amount represents 10% of the Company's total ordinary share capital in issue at 8 June 2022 and meets institutional guidelines. This authority will continue until the conclusion of the Annual General Meeting to be held in 2023 or on the expiry of 15 months from the passing of the resolutions, if earlier.

Resolution 11, which is proposed as a special resolution, seeks authority for the Directors to issue shares or sell shares held in treasury on a non pre-emptive basis for cash up to an aggregate nominal amount of £3,824,887 (representing 10% of the issued ordinary share capital of the Company as at 8 June 2022). This authority will only be used to issue shares or sell shares from treasury at a premium to net asset value on the basis of debt valued at par value and only when the Directors believe that it would be in the best interests of the Company to do so. This authority will continue until the conclusion of the Annual General Meeting to be held in 2023 or on the expiry of 15 months from the passing of the resolutions, if earlier.

During the year to 30 April 2022, the Company issued at a premium to net asset value on three separate occasions a total amount of 475,000 shares at an average price of 240.5p per share, raising proceeds of \pounds 1,141,000. No shares were issued by the Company between 1 May and 8 June 2022. 7,921,700 shares were held in treasury as at 8 June 2022.

Market Purchases of Own Shares

At the last Annual General Meeting the Company was granted authority to purchase up to 23,008,973 ordinary shares (equivalent to 14.99% of its issued share capital), such authority to expire at the 2022 Annual General Meeting. The Directors are seeking shareholders' approval at the Annual General Meeting to renew the authority to make market purchases up to 22,934,023 ordinary shares representing approximately 14.99% of the Company's ordinary shares in issue at the date of passing of the resolution, such authority to expire at the Annual General Meeting of the Company to be held in 2023.

No shares (2021 – no shares) were bought back during the year under review and as at 30 April 2022 7,421,700 shares were held in treasury (2021 – 7,896,700). Between 1 May and 8 June 2022, the Company bought back 500,000 shares into treasury at a cost of £806,000. 7,921,700 shares were held in treasury as at 8 June 2022.

The share buy-back policy seeks to operate in the best interests of shareholders by taking into account the relative level of the Company's share price discount when compared with peer group trusts, the absolute level of discount and the impact from share buy-back activity on the long-term liquidity of the Company's issued shares. The Company may hold bought-back shares 'in treasury' and then:

- (i) sell such shares (or any of them) for cash (or its equivalent under the Companies Act 2006); or
- (ii) cancel the shares (or any of them).

All buy-backs will initially be held in treasury. Shares will only be resold from treasury at a premium to net asset value per ordinary share.

The Company shall not be entitled to exercise the voting rights attaching to treasury shares.

In accordance with the Listing Rules of the UK Listing Authority, the maximum price (excluding expenses) that may be paid on the exercise of the authority must not exceed the higher of:

- (i) 5 per cent. above the average closing price on the London Stock Exchange of an ordinary share over the five business days immediately preceding the date of purchase; and
- the higher of the price of the last independent trade and the highest current independent bid on the London Stock Exchange as stipulated by Article 5(1) of Commission Regulation (EC) 22 December 2003 implementing the Market Abuse Directive as regards exemptions for buy back programmes and stabilisation of financial instruments (No. 2273/2003).

The minimum price (exclusive of expenses) that may be paid will be 25p per share. Purchases of shares will be made within guidelines established, from time to time, by the Board. Your attention is drawn to Resolution 12 in the Notice of Annual General Meeting. This authority, if conferred, will only be exercised if to do so would result in an increase in net asset value per ordinary share for the remaining shareholders and if it is considered in the best interests of shareholders generally.

Adoption of New Articles of Association

Resolution 13, which will be proposed as a special resolution, seeks shareholder approval to adopt new Articles of Association (the 'New Articles') in order to update the Company's current Articles of Association (the 'Existing Articles'). The proposed amendments being introduced in the New Articles primarily relate to changes in law and regulation and developments in market practice since the Existing Articles were adopted, and principally include:

- provisions enabling the Company to hold wholly virtual shareholder meetings using electronic means (as well as physical shareholder meetings and hybrid meetings);
- amendments in response to the requirements of the Alternative Investment Fund Managers Directive (2011/61/EU) (as adopted into UK law by virtue of the European Union (Withdrawal) Act 2018);
- iii. amendments in response to the introduction of international tax regimes (notably FATCA and the Common Reporting Standard) requiring the exchange of information with tax authorities;

- iv. provisions which enable the Company to hold shareholder meetings across two (or more) physical locations in the event that all shareholders cannot be accommodated in a single physical location on the day of a meeting;
- v. provisions which enable the Company to postpone a shareholder meeting where the Board considers that it would be impractical or undesirable to hold the meeting on the date which was originally notified to shareholders;
- vi. expanding the circumstances under which the chair of a shareholder meeting may adjourn the meeting without the consent of the meeting, including where the health, safety or wellbeing of those entitled to attend would be put at risk by their attendance at the meeting;
- vii. provisions which require all Directors to retire at each AGM (and, if they wish, to offer themselves for re-election) in line with the recommended corporate governance regime in the UK, and provisions dealing with the potential situation whereby no Directors are re-elected at an AGM;
- viii. updating the provisions regarding the payment of dividends to include the use of any approved funds transfer system and to enable the Company to specify which payment method(s) will be used by the Company in respect of any dividend;
- ix. provisions which clarify that the Company may establish a capital reserve and that, subject to the provisions of the Companies Act 2006, capital profits standing to the credit of the capital reserve may be used to finance the payment of dividends and share buybacks;
- updating the provisions regarding the service of notices and other information on shareholders to reflect the various methods permitted under UK company law; and
- xi. simplifying the procedure in respect of untraced shareholders by removing the requirement for the Company to publish newspaper advertisements.

A summary of the principal amendments being introduced in the New Articles is set out in the appendix to the AGM Notice (on page 57). Other amendments, which are of a minor, technical or clarifying nature, have not been summarised in the appendix.

While the New Articles (if adopted) would permit shareholder meetings to be conducted using electronic means, the Directors have no present intention of holding a virtual-only meeting. These provisions will only be used where the Directors consider it is in the best interests of shareholders for hybrid or virtual-only meetings to be held. Nothing in the New Articles will prevent the Company from holding physical shareholder meetings.

The full terms of the proposed amendments to the Company's Articles of Association are available at the offices of Dickson Minto W.S., Level 13, Broadgate Tower, 20 Primrose Street, London EC2A 2EW between the hours of 9.00am and 5.00pm (Saturdays, Sundays and public holidays excepted), and on the Company's website, <u>bgukgrowthtrust.com</u> from the date of the AGM Notice until the close of the AGM, and will also be available for inspection at the venue of the AGM from 15 minutes before and during the AGM.

Financial Instruments

The Company's financial instruments comprise its investment portfolio, cash balances and debtors and creditors that arise directly from its operations such as sales and purchases awaiting settlement and accrued income. The financial risk management objectives and policies arising from its financial instruments and the exposure of the Company to risk are disclosed in note 18 to the Financial Statements.

Articles of Association

The Company's Articles of Association may only be amended by special resolution at a general meeting of shareholders.

Disclosure of Information to Auditors

The Directors confirm that, so far as each of the Directors is aware, there is no relevant audit information of which the Company's Auditor is unaware and the Directors have taken all the steps that they might reasonably be expected to have taken as Directors in order to make themselves aware of any relevant audit information and to establish that the Company's Auditor is aware of that information.

Independent Auditor

The Auditor, Ernst & Young LLP, is willing to continue in office and in accordance with section 489 and section 491(1) of the Companies Act 2006, resolutions concerning their re-appointment and remuneration will be submitted to the Annual General Meeting.

Post Balance Sheet Events

The Directors confirm that there have been no significant post Balance Sheet events up to 9 June 2022 that require disclosure in the Financial Statements.

Stakeholder Engagement

Although the Company has no employees, trade suppliers or customers, the Directors give regular consideration to the need to foster the Company's business relationships with its stakeholders, in particular with shareholders, its externally appointed Managers, other professional service providers and lenders. The effect of this consideration upon the key decisions taken by the Company during the financial year is set out in further detail in the Strategic Report on pages 2 and 17.

Greenhouse Gas Emissions and Streamlined Energy & Carbon Reporting ('SECR')

All of the Company's activities are outsourced to third parties. The Company therefore has no greenhouse gas emissions to report from its operations, nor does it have responsibility for any other emissions producing sources under the Companies Act 2006 (Strategic Report and Directors' Report) Regulations 2013. For the same reasons as set out above, the Company considers itself to be a low energy user under the SECR regulations and therefore is not required to disclose energy and carbon information.

Bribery Act

The Company has a zero tolerance policy towards bribery and is committed to carrying out business fairly, honestly and openly. The Managers also adopt a zero tolerance approach and have policies and procedures in place to prevent bribery.

Criminal Finances Act 2017

The Company has a commitment to zero tolerance towards the criminal facilitation of tax evasion.

Recommendation

The Directors unanimously recommend you vote in favour of the resolutions to be proposed at the Annual General Meeting as it is their view that the resolutions are in the best interests of shareholders as a whole.

On behalf of the Board Carolan Dobson Chairman 9 June 2022

Corporate Governance Report

The Board is committed to achieving and demonstrating high standards of Corporate Governance. This statement outlines how the principles of the 2018 UK Corporate Governance Code (the 'Code') which can be found at <u>frc.org.uk</u> and the relevant principles of the Association of Investment Companies Code of Corporate Governance (the 'AIC Code') were applied throughout the financial year. The AIC Code provides a framework of best practice for investment companies and can be found at <u>theaic.co.uk</u>.

Compliance

The Board confirms that the Company has complied throughout the year under review with the relevant provisions of the Code and the recommendation of the AIC Code. The Code includes provisions relating to the role of the chief executive, executive directors' remuneration and the need for an internal audit function. Given that the Company is an externally managed investment trust, the Board considers these provisions are not relevant to the Company. The need for an internal audit function specific to the Company has been addressed on page 28.

The FRC has confirmed that AIC member companies who report against the AIC Code will be meeting their obligations in relation to the UK Code (the AIC Code can be found at theaic.co.uk).

The Board

The Board has overall responsibility for the Company's affairs. It has a number of matters formally reserved for its approval including strategy, investment policy, gearing, share buy-back and issuance policy, treasury matters, dividend and corporate governance policy. A separate meeting devoted to strategy is held each year. The Board seeks to contribute to the delivery of the Company's strategy by engaging with the Managers in a collaborative and collegiate manner with open and respectful discussion and debate being encouraged, whilst also ensuring that appropriate and regular challenge is brought and evaluation is conducted. The Board also reviews the Financial Statements, investment transactions, revenue budgets and performance of the Company. Full and timely information is provided to the Board to enable it to function effectively and to allow Directors to discharge their responsibilities.

The Board comprises four Directors, all of whom are non-executive. The Chairman is responsible for organising the business of the Board, ensuring its effectiveness and setting its agenda. The executive responsibility for investment management has been delegated to the Company's Alternative Investment Fund Manager ('AIFM'), Baillie Gifford & Co Limited, and, in the context of a Board comprising only non-executive Directors, there is no chief executive officer. The Senior Independent Director is Ruary Neill.

The Directors believe that the Board has a balance of skills and experience that enables it to provide effective strategic leadership and proper governance of the Company. Information about the Directors, including their relevant experience, can be found on page 18.

There is an agreed procedure for Directors to seek independent professional advice, if necessary, at the Company's expense.

Appointments to the Board

The terms and conditions of Directors' appointments are set out in formal letters of appointment which are available for inspection on request.

Under the provisions of the Company's Articles of Association, a Director appointed during the year is required to retire and seek election by shareholders at the next Annual General Meeting. The Board has agreed that all Directors will retire at each Annual General Meeting and, if appropriate, offer themselves for re-election.

Independence of Directors

All the Directors are considered by the Board to be independent of the Managers and free of any business or other relationship which could interfere with the exercise of their independent judgement.

The Directors recognise the importance of succession planning for company boards and review the Board composition annually. The Board is of the view that length of service will not necessarily compromise the independence or contribution of Directors of an investment trust company, where continuity and experience can be a benefit to the Board. The Board concurs with the view expressed in the AIC Code that long serving Directors should not be prevented from being considered independent.

Meetings

There is an annual cycle of Board meetings which is designed to address, in a systematic way, overall strategy, review of investment policy, investment performance, marketing, revenue budgets, dividend policy and communication with shareholders. The Board considers that it meets sufficiently regularly to discharge its duties effectively. The table below shows the attendance record for the Board and Committee meetings held during the year. The Annual General Meeting was attended by all Directors serving at that date.

Directors' Attendance at Meetings

	Board	Audit Committee	Nomination Committee	Remuneration Committee	Management Engagement Committee
Number of meetings	4	2	1	1	1
Carolan Dobson*	4	_	1	1	1
Scott Cochranet	1	1	_	_	-
Ruary Neill	4	2	1	1	1
Cathy Pitt#	2	1	1	1	1
Andrew Westenberger	4	2	1	1	1

* Carolan Dobson stepped down as a member of the Audit Committee in December 2018 but attends by invitation.

+Scott Cochrane retired from the Board on 30 June 2021.

#Cathy Pitt was appointed to the Board on 5 August 2021.

Nomination Committee

The Nomination Committee consists of all the Directors and Carolan Dobson is the Chairman of the Committee. The Committee meets on an annual basis and at such other times as may be required. The Committee has written terms of reference which include reviewing the composition of the Board, identifying and nominating new candidates for appointment to the Board, Board appraisal, succession planning and training. The Committee also considers whether Directors should be recommended for re-election by shareholders.

The Committee's Terms of Reference are available on request from the Company and on the Company's page of the Managers' website: <u>bgukgrowthtrust.com</u>.

Policy on Chairman's Tenure

The Board's policy is that the Chairman will serve for no longer than nine years, other than in exceptional circumstances for the benefit of the Company.

Performance Evaluation

An appraisal of the Chairman, each Director and a performance evaluation and review of the Board as a whole and its Committees was carried out during the year. Each Director and the Chairman responded to an evaluation questionnaire which was discussed appropriately with the Chairman. The Chairman's appraisal was led by Ruary Neill, the Senior Independent Director. The appraisals and evaluations considered, amongst other criteria, the balance of skills of the Board, training and development requirements, the contribution of individual Directors and the overall effectiveness of the Board and its Committees. Following this process it was concluded that there was a diverse range of skills within the Board, and the performance of each Director, the Chairman, the Board and its Committees continues to be effective and that each Director and the Chairman remain committed to the Company.

Diversity

Appointments to the Board are made on merit with due regard for the benefits of diversity including gender. The priority in appointing new Directors is to identify the candidate with the best range of skills and experience to complement existing Directors.

The Board believes that maintaining a diversity of thought and experience on the Board and at an operational level within Baillie Gifford represents the best way of discharging its responsibilities to shareholders.

In furtherance of this belief, the Board will look for the best ways to increase the diversity of gender, ideas, professional experiences and cultural backgrounds to which the Company is exposed.

The Board will continue to monitor diversity on an ongoing basis, having regard to developments in Corporate Governance Code and wider market practice, and seek to ensure that the Company retains the benefits of a diversity of thought and experience going forward. As circumstances allow, the Company will continue to look for opportunities to broaden the diversity to which the Company is exposed, in furtherance of this commitment. A review of the Chairman's and the other Directors' commitments was carried out and the Nomination Committee is satisfied that they are capable of devoting sufficient time to the Company. There were no significant changes to the Chairman's other commitments during the year.

Induction and Training

New Directors are provided with an induction programme which is tailored to the particular circumstances of the appointee. Regular briefings were provided during the year on industry and regulatory matters. Directors receive other relevant training as necessary.

Remuneration Committee

The Remuneration Committee consists of all Directors and Ruary Neill is the Chairman of the Committee. The Remuneration Committee reviews and makes recommendations to the Board in respect of the level of remuneration paid to Directors within the limits approved by shareholders. The Company's policy on remuneration is set out in the Directors' Remuneration Report on pages 30 and 31.

The Committee's Terms of Reference are available on request from the Company and on the Company's page of the Managers' website: <u>bgukgrowthtrust.com</u>.

Management Engagement Committee

The role of the Management Engagement Committee is to ensure that the Manager remains suitable to manage the portfolio, that the management contract is competitive and reasonable for shareholders, and that the Company maintains appropriate administrative and company secretarial support. All Directors are members of the Management Engagement Committee which is chaired by the Chairman of the Board. The Board considers each member of the Committee to be independent.

To discharge its duties, the Committee met on one occasion during the year to consider: the performance and suitability of the Manager; the terms and conditions of the AIFM Agreement, including fees; and, the Committee's Terms of Reference.

The Committee's Terms of Reference are available on request from the Company and on the Company's page of the Managers' website: <u>bgukgrowthtrust.com</u>.

Audit Committee

The report of the Audit Committee is set out on pages 28 and 29.

Internal Controls and Risk Management

The Directors acknowledge their responsibility for the Company's risk management and internal control systems and for reviewing their effectiveness. The systems are designed to manage rather than eliminate the risk of failure to achieve business objectives and can only provide reasonable but not absolute assurance against material misstatement or loss.

The Board confirms that there is an ongoing process for identifying, evaluating and managing the significant risks faced by the Company in accordance with the FRC guidance 'Guidance on Risk Management, Internal Control and Related Financial and Business Reporting'. The practical measures in relation to the design, implementation and maintenance of control policies and procedures to safeguard the Company's assets and to manage its affairs properly, including the maintenance of effective operational and compliance controls have been delegated to the Managers and Secretaries.

The Board oversees the functions delegated to the Managers and Secretaries and the controls managed by the AIFM in accordance with the Alternative Investment Fund Managers Regulations (as detailed below). Baillie Gifford & Co's Internal Audit and Compliance Departments and the AIFM's permanent risk function provide the Audit Committee with regular reports on their monitoring programmes. The reporting procedures for these departments are defined and formalised within a service level agreement. Baillie Gifford & Co conducts an annual review of its system of internal controls which is documented within an internal controls report which complies with ISAE 3402 – Assurance Reports on Internal Controls of Service Organisations made available to Third Parties. This report is independently reviewed by Baillie Gifford & Co's Auditor and a copy is submitted to the Audit Committee.

A report identifying the material risks faced by the Company and the key controls employed to manage these risks is reviewed by the Audit Committee. These procedures ensure that consideration is given regularly to the nature and extent of risks facing the Company and that they are being actively monitored. Where changes in risk have been identified during the year they also provide a mechanism to assess whether further action is required to manage these risks.

The Directors confirm that they have reviewed the effectiveness of the Company's risk management and internal controls systems, which accord with the FRC 'Guidance on Risk Management, Internal Control and Related Financial and Business Reporting' and they have procedures in place to review their effectiveness on a regular basis. No significant weaknesses were identified in the year under review and up to the date of this Report.

The Board confirms that these procedures have been in place throughout the Company's financial year and continue to be in place up to the date of approval of this Report.

To comply with the Alternative Investment Fund Managers Regulations, The Bank of New York Mellon (International) Limited acts as the Company's Depositary and Baillie Gifford & Co Limited as its AIFM.

The Depositary's responsibilities include cash monitoring, safe keeping of the Company's financial instruments, verifying ownership and maintaining a record of other assets and monitoring the Company's compliance with investment limits and leverage requirements. The Depositary is liable for the loss of financial instruments held in custody. The Depositary will ensure that any delegate segregates the assets of the Company. The Company's Depositary also acts as the Company's Custodian. The Custodian prepares reports on its key controls and safeguards which are independently reviewed by KPMG LLP. The reports are reviewed by Baillie Gifford's Business Risk Department and a summary of the key points is reported to the Audit Committee and any concerns are investigated.

The Depositary provides the Audit Committee with a report on its monitoring activities.

The AIFM has established a permanent risk management function to ensure that effective risk management policies and procedures are in place and to monitor compliance with risk limits. The AIFM has a risk management policy which covers the risks associated with the management of the portfolio, and the adequacy and effectiveness of this policy is reviewed and approved at least annually. This review includes the risk management processes and systems and limits for each risk area.

The risk limits, which are set by the AIFM and approved by the Board, take into account the objectives, strategy and risk profile of the portfolio. These limits, including leverage (see page 61), are monitored and the sensitivity of the portfolio to key risks is undertaken periodically as appropriate to ascertain the impact of changes in key variables in the portfolio. Exceptions from limits monitoring and stress testing undertaken by Baillie Gifford's Business Risk Department are escalated to the AIFM and reported to the Board along with any remedial measures being taken.

Going Concern

In accordance with The Financial Reporting Council's guidance on going concern and liquidity risk, including its Covid-19 guidance, the Directors have undertaken a rigorous review of the Company's ability to continue as a going concern and specifically in the context of the Covid-19 pandemic.

The Company's principal and emerging risks are market related and include market risk, liquidity risk and credit risk. An explanation of these risks and how they are managed is contained in note 18 to the Financial Statements. The Board has, in particular, considered the impact of heightened market volatility since the Covid-19 pandemic and over recent months due to macroeconomic and geopolitical concerns, including the Russia-Ukraine conflict. It has reviewed specific leverage and liquidity stress testing but does not believe the Company's going concern status is affected. The Company's assets, the majority of which are investments in quoted securities which are readily realisable, exceed its liabilities significantly. All borrowings require the prior approval of the Board. Gearing levels and compliance with borrowing covenants are reviewed by the Board on a regular basis. Details of the Company's one year loan facility with The Royal Bank of Scotland International Limited which is due to be repaid on 6 July 2022 are shown in note 11 on page 48. Negotiations are underway to replace this facility. The Company has continued to comply with the investment trust status requirements of section 1158 of the Corporation Tax Act 2010 and the Investment Trust (Approved Company) Regulations 2011. The Company's primary third party suppliers, including its Managers and Secretaries, Custodian, Depositary, Registrar, Auditor and Corporate Broker, have not experienced significant operational difficulties affecting their respective services to the Company as a result of the Covid-19 pandemic.

In accordance with the Company's Articles of Association, shareholders have the right to vote on the continuation of the Company every five years, the next vote being at the Annual General Meeting to be held in 2024. Accordingly, the Financial Statements have been prepared on the going concern basis as it is the Directors' opinion, having assessed the principal risks and other matters, including the impact of the Covid-19 pandemic, as set out in the Viability Statement on page 9 and revenue estimates prepared to the end of April 2024, that the Company will continue in operational existence for a period of at least twelve months from the date of approval of these Financial Statements.

Relations with Shareholders

The Board places great importance on communication with shareholders. The Company's Managers meet regularly with shareholders and their representatives. The Chairman also meets shareholders independently of the Managers and reports shareholders' views to the Board. Shareholders wishing to communicate with any members of the Board may do so by writing to them at the Company's registered office or through the Company's broker, Winterflood Investment Trusts (see contact details on back cover). All correspondence addressed to the Chairman is dealt with directly by the Chairman.

The Company's Annual General Meeting provides a further forum for communication with all shareholders. The level of proxies lodged for each resolution is announced at the Meeting and is published at <u>bgukgrowthtrust.com</u> subsequent to the meeting. The notice period for the Annual General Meeting is at least twenty working days. Shareholders and potential investors may obtain up-to-date information on the Company from the Managers' website at <u>bgukgrowthtrust.com</u>.

Corporate Governance and Stewardship

The Company believes that it is in the shareholders' interests to consider environmental, social and governance ('ESG') factors when selecting and retaining investments and has asked the Managers to take these issues into account. The Managers do not exclude companies from their investment universe purely on the grounds of ESG factors but adopt a positive engagement approach whereby matters are discussed with management with the aim of improving the relevant policies and management systems and enabling the Managers to consider how ESG factors could impact long-term investment returns. The Managers' Stewardship Principles and examples of portfolio company engagement are set out on pages 13 to 15 and the Statement of Compliance with the UK Stewardship Code can be found on the Managers' website: bailliegifford.com. The Managers' approach has been reviewed and endorsed by the Board.

The Company has given discretionary voting powers to Baillie Gifford & Co. The Managers vote against resolutions they consider may damage shareholders' rights or economic interests and their actions are reported on at Board meetings.

Baillie Gifford & Co, the Company's Managers, has considered the Sustainable Finance Disclosures Regulation (SFDR) and further details can be found on page 64.

The Managers, Baillie Gifford & Co, are signatories to the United Nations Principles for Responsible Investment and are also members of the International Corporate Governance Network.

Climate Change

The Board recognises that climate change poses a serious threat to our environment, our society and to economies and companies around the globe. Addressing the underlying causes is likely to result in companies that are high emitters of carbon facing greater societal and regulatory scrutiny and higher costs to account for the true environmental impact of their activities. The Manager has engaged an external provider to map the carbon footprint of the equity portfolio using the information to prioritise engagement and understand what higher emitting companies are doing to manage climate risk better. The carbon intensity of the Company's portfolio is 65.2% lower than the Company's benchmark (FTSE All-Share). This analysis estimate is based on 90.0% of the value of the Company's equity portfolio which reports on carbon emissions and other carbon related characteristics and is measured using data from MSCI via the Factset platform. Carbon intensity measures the carbon efficiency of the portfolio per unit of output and assesses the portfolio's exposure to carbon-intensive companies.

Baillie Gifford's Task Force on Climate-Related Financial Disclosures ('TCFD') Climate Report is available on the Managers' website at <u>bailliegifford.com</u>. Baillie Gifford will provide a TCFD climate report for the Company which is expected to be available during 2023.

The Managers, Baillie Gifford & Co, are signatories to the Carbon Disclosure Project.

On behalf of the Board Carolan Dobson Chairman 9 June 2022

Audit Committee Report

The Audit Committee consists of all independent Directors except for the Chairman of the Board, Carolan Dobson. The members of the Committee consider that they have the requisite financial skills and experience to fulfil the responsibilities of the Committee. Andrew Westenberger, Chairman of the Committee, is a Chartered Accountant. The Committee's authority and duties are clearly defined within its written Terms of Reference which are available on request from the Company and on the Company's page of the Managers' website: <u>bgukgrowthtrust.com</u>. The Terms of Reference are reviewed annually.

The Committee's effectiveness is reviewed on an annual basis as part of the Board's performance evaluation process (see page 25).

At least once a year the Committee meets with the external Auditor without any representative of the Manager being present.

Main Activities of the Committee

The Committee met twice during the year to 30 April 2022 and the external Auditor attended both meetings. Baillie Gifford & Co's Internal Audit and Compliance Departments and the AIFM's permanent risk function provided reports on their monitoring programmes for these meetings.

The matters considered, monitored and reviewed by the Committee during the course of the year included the following:

- the results announcements and the Annual and Interim reports;
- the Company's accounting policies and practices and the implementation of the Managers' valuation policy for investments in unlisted (private) companies;
- the regulatory changes impacting the Company;
- the fairness, balance and understandability of the Annual Report and Financial Statements and whether it provided the information necessary for shareholders to assess the Company's performance, business model and strategy;
- the effectiveness of the Company's internal control environment;
- the appointment/reappointment, remuneration and terms of engagement of the external Auditor;
- whether the audit services contract should be put out to tender;
- the policy on the engagement of the external Auditor to supply non-audit services;
- the independence and objectivity of the external Auditor and the effectiveness of the audit process;
- the need for the Company to have its own internal audit function;
- internal controls reports received from the Managers and other service providers; and
- the arrangements in place within Baillie Gifford & Co whereby its staff may, in confidence, raise concerns about possible improprieties in matters of financial reporting or other matters.

Internal Audit

The Committee continues to believe that the compliance and internal control systems and the internal audit function in place within the Investment Managers provide sufficient assurance that a sound system of internal control, which safeguards shareholders' investment and the Company's assets, is maintained. An internal audit function, specific to the Company, is therefore considered unnecessary.

Financial Reporting

The Committee considers that the most significant issues likely to affect the Financial Statements are the existence and valuation of investments, as they represent 99.1% of total assets, and the accuracy and completeness of income from investments.

The majority of the investments are in quoted securities and market prices are readily available from independent external pricing sources. The Committee reviewed Baillie Gifford's Report on Internal Controls which details the controls in place regarding the recording and pricing of investments. The Managers agreed the prices of all the listed investments at 30 April 2022 to external price sources and the holdings were agreed to confirmations from the Company's Custodian.

The Committee reviewed the Managers' valuation approach for investments in unlisted companies (as described on page 43) and approved the valuation of the unlisted investment following a detailed review of the valuation of the investment and relevant challenge where appropriate. The Managers agreed the holding in certificated form to confirmations from the Company's Custodian.

The Committee reviewed the Managers' Report on Internal Controls which details the controls in place regarding completeness and accurate recording of investment income. The accounting treatment of each special dividend received or receivable during the year was reviewed by the Managers.

The Managers confirmed to the Committee that they were not aware of any material misstatements in the context of the Financial Statements as a whole and that the Financial Statements are in accordance with applicable law and accounting standards.

Internal Controls and Risk Management

The Committee reviewed the effectiveness of the Company's risk management and internal controls systems as described on pages 25 and 26. No significant weaknesses were identified in the year under review.

External Auditor

To fulfil its responsibility regarding the independence and objectivity of the external Auditor, the Committee reviewed:

- the audit plan for the current year;
- a report from the Auditor describing their arrangements to manage auditor independence and received confirmation of its independence; and
- the extent of non-audit services provided by the external Auditor. There were no non-audit fees for the year to 30 April 2022.

To assess the effectiveness of the external Auditor, the Committee reviewed and considered:

- the Auditor's fulfilment of the agreed audit plan;
- feedback from the Secretaries on the performance of the audit team;
- the Audit Quality Inspection Report on Ernst & Young LLP issued by the FRC's Audit Quality Review team; and
- detailed discussion with audit personnel to challenge audit processes and deliverables.

To fulfil its responsibility for oversight of the external audit process the Committee considered and reviewed:

- the Auditor's engagement letter;
- the Auditor's proposed audit strategy;
- the audit fee; and
- a report from the Auditor on the conclusion of the audit.

The audit partner responsible for the audit will be rotated at least every five years in accordance with professional and regulatory standards in order to protect independence and objectivity and to provide fresh challenge to the business. Ms Mercer, the current partner, will continue as audit partner until the conclusion of the 2025 audit. The year under audit represents Ms Mercer's second year as audit partner.

Ernst & Young LLP has confirmed that it believes it is independent within the meaning of regulatory and professional requirements and that the objectivity of the audit partner and staff is not impaired.

Having carried out the review process described above, the Committee is satisfied that the Auditor has remained independent and effective for the purposes of this year's audit.

There are no contractual obligations restricting the Committee's choice of external Auditor.

Accountability and Audit

The respective responsibilities of the Directors and the Auditor in connection with the Financial Statements are set out on pages 32 to 37.

On behalf of the Board Andrew Westenberger Audit Committee Chairman 9 June 2022

Directors' Remuneration Report

This report has been prepared in accordance with the requirements of the Companies Act 2006.

Statement by the Chairman

The Directors' Remuneration Policy is subject to shareholder approval every three years or sooner if an alteration to the policy is proposed. The Remuneration Policy which is set out below was last approved at the Annual General Meeting in August 2020 and no changes are proposed to the policy for the Annual General Meeting to be held in 2022.

The Remuneration Committee reviewed the level of fees during the year and the Board agreed the Committee's recommendation that, with effect from 1 May 2022 the Directors' fees should be increased by 5.5% and the additional fee for the Chairman of the Audit Committee should be increased from £3,200 to £4,000. The increases in Directors' fees reflect the Board's policy to determine the level of Directors' remuneration having regard to amounts payable to non-executive Directors in the industry generally. To that end independent research on the fee levels of directors of peer group companies, as well as industry norms, has been considered. The fees were last increased on 1 May 2021.

Directors' Remuneration Policy

The determination of the Directors' fees is a matter considered by the Remuneration Committee and recommended to the Board for adoption.

It is the Board's policy to determine the level of Directors' remuneration having regard to amounts pavable to non-executive Directors in the industry generally, the role that individual Directors fulfil in respect of Board and Committee responsibilities, and time committed to the Company's affairs, taking into account the aggregate limit of fees set out in the Company's Articles of Association. This aggregate limit of Directors' fees is currently set at £200,000 per annum and any increase in this level requires approval by the Board and the Company's shareholders. The Chairman of the Board, the Chairman of the Audit Committee and the Senior Independent Director each receive fees at a higher rate than the other Directors to reflect their additional responsibilities. Directors' fees are set at a level to recruit and retain individuals of sufficient calibre, with the level of knowledge, experience and expertise necessary to promote the success of the Company in reaching its short and long-term strategic objectives.

The Board and its Committees exclusively comprise non-executive Directors. No Director past or present has an entitlement to a Company pension, and the Company has not, and does not intend to operate a share scheme for Directors or to award any share options or long-term performance incentives to any Director. No Director has a service contract with the Company. However, Directors have a letter of appointment. Directors do not receive exit payments and are not provided with any compensation for loss of office. No other payments are made to Directors other than the reimbursement of reasonable out-of-pocket expenses incurred in attending to the Company's business.

The terms of Directors' letters of appointment are available for inspection at the Company's registered office address during normal business hours and during the Annual General Meeting at the location of such meeting. The Board did not seek the views of shareholders in setting this Remuneration Policy. Any comments on the Policy received from shareholders would be considered on a case-by-case basis.

As the Company does not have any employees, no employee pay and employment conditions were taken into account when setting this Remuneration Policy and no employees were consulted in its construction.

Directors' fees are reviewed annually and take into account research from third parties on the fee levels of directors of peer group companies, as well as industry norms and factors affecting the time commitment expected of the Directors. New Directors are subject to the provisions set out in this Remuneration Policy.

Limits on Directors' Remuneration

The fees for the non-executive Directors are payable monthly in arrears and the fees paid in respect of the year ended 30 April 2022 together with the expected fees payable in respect of the year ending 30 April 2023 are set out in the table below. The fees payable to the Directors in the subsequent financial years will be determined following an annual review of the Directors' fees.

	Expected fees for year ending 30 April 2023 £	Fees paid for the year to 30 April 2022 £
Carolan Dobson	40,600	38,400
Scott Cochrane*	-	4,833
Ruary Neill	30,600	28,750
Cathy Pitt†	29,100	20,343
Andrew Westenberger	33,100	30,700
Total aggregate annual fees that can be paid to the Directors in any year under the Directors' Remuneration Policy, as set out		
in the Company's Articles of Association	200,000	200,000

* Scott Cochrane retired from the Board on 30 June 2021.

† Cathy Pitt was appointed to the Board on 5 August 2021.

Annual Report on Remuneration

An ordinary resolution for the approval of this report will be put to the members at the forthcoming Annual General Meeting.

The law requires the Company's Auditor to audit certain disclosures provided in this report. Where disclosures have been audited, they are indicated as such. The Auditor's opinion is included in the Independent Auditor's Report on pages 33 to 37.

Statement of Voting at Annual General Meeting

At the last Annual General Meeting, of the proxy votes received in respect of the Directors' Remuneration Report, 99.78% were in favour, 0.11% were against and votes withheld were 0.11%. At the last Annual General Meeting at which the Directors' Remuneration Policy was considered (August 2020), 99.81% of the proxy votes received were in favour, 0.10% were against and 0.09% votes were withheld.

Directors' Remuneration for the Year (audited)

The Directors who served during the year received the following remuneration in the form of fees and taxable benefits. This represents the entire remuneration paid to the Directors.

		2022		2021		
Name	2022 Fees £	Taxable benefits * £	2022 Total £	2021 Fees £	Taxable benefits * £	2021 Total £
Carolan Dobson	38,400	660	39,060	37,800	_	37,800
Scott Cochrane (retired 30 June 2021)	4,833	_	4,833	28,500	_	28,500
Ruary Neill	28,750	124	28,874	27,000	_	27,000
Cathy Pitt (appointed 5 August 2021)	20,343	1,340	21,683	-	_	-
Andrew Westenberger	30,700	433	31,133	30,200	-	30,200
	123,026	2,557	125,583	123,500	_	123,500

* Comprises expenses incurred by Directors in the course of travel to attend Board and Committee meetings held at the normal place of business. There was no travel for the financial year to 30 April 2021 due to Covid-19 restrictions.

Annual Percentage Change in Remuneration

This represents the annual percentage change in the remuneration paid to the Directors.

Name	2022 Fees %	2022 Taxable benefits %	2021 Fees %	2021 Taxable benefits %
Carolan Dobson	1.6	n/a	0.8	(100.0)
Scott Cochrane (retired 30 June 2021)	(83.0)	n/a	2.1	(100.0)
Ruary Neill	6.5	n/a	0.7	(100.0)
Cathy Pitt (appointed 5 August 2021)	n/a	n/a	n/a	n/a
Andrew Westenberger	1.7	n/a	0.7	(100.0)

Directors' Interests (audited)

The Directors at the end of the year under review, and their interests in the Company, are shown in the following table. There have been no changes intimated in the Directors' interests up to 8 June 2022.

Name	Nature of interest	Ordinary 25p shares held at 30 April 2022	Ordinary 25p shares held at 30 April 2021
Carolan Dobson	Beneficial	26,949	26,949
Ruary Neill	Beneficial	20,000	20,000
Cathy Pitt	Beneficial	5,362	-
Andrew Westenberger	Beneficial	20,000	20,000

Relative Importance of Spend on Pay

The table below shows the actual expenditure during the year in relation to Directors' remuneration and distributions to shareholders.

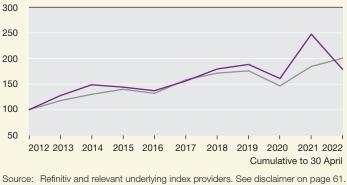
	2022 £'000	2021 £'000	Change %
Directors' remuneration	126	124	1.6
Dividends	3,715	4,666	(20.4)

Company Performance

The following graph compares the share price total return (assuming all dividends are reinvested) to ordinary shareholders compared with the total shareholder return on a notional investment made up of shares in the component parts of the FTSE All-Share Index. This index was chosen for comparison purposes as it is a widely used measure of performance for UK listed companies and also the index against which the Company measures its performance.

Performance Graph

(figures rebased to 100 at 30 April 2012)



Source: Refinitiv and relevant underlying index providers. See disclaimer on page 61. Baillie Gifford UK Growth's share price

FTSE All-Share Index

All figures are total returns (assuming net dividends are reinvested). See Glossary of Terms and Alternative Performance Measures on pages 62 and 63.

Past performance is not a guide to future performance.

Approval

The Directors' Remuneration Report on pages 30 and 31 was approved by the Board of Directors and signed on its behalf on 9 June 2022.

Ruary Neill Remuneration Committee Chairman

Statement of Directors' Responsibilities in Respect of the Annual Report and the Financial Statements

The Directors are responsible for preparing the Annual Report and Financial Statements in accordance with applicable law and regulations.

Company law requires the Directors to prepare Financial Statements for each financial year. Under that law they have elected to prepare the Financial Statements in accordance with applicable law and United Kingdom Accounting Standards, comprising Financial Reporting Standard 102 the Financial Reporting Standard Applicable in the UK and Republic of Ireland (FRS 102). Under company law the Directors must not approve the Financial Statements unless they are satisfied that they give a true and fair view of the state of affairs of the Company and of its profit or loss for that year. In preparing these Financial Statements, the Directors are required to:

- select suitable accounting policies and then apply them consistently;
- state whether applicable United Kingdom Accounting Standards, comprising FRS 102, have been followed, subject to any material departures disclosed and explained in the Financial Statements;
- make judgements and accounting estimates that are reasonable and prudent; and
- prepare the Financial Statements on the going concern basis unless it is inappropriate to presume that the Company will continue in business.

The Directors are responsible for keeping adequate accounting records that are sufficient to show and explain the Company's transactions and disclose with reasonable accuracy at any time the financial position of the Company and enable them to ensure that the Financial Statements and the Directors' Remuneration Report comply with the Companies Act 2006. They are responsible for such internal control as they determine is necessary to enable the preparation of financial statements that are free from material misstatement, whether due to fraud or error, and have general authority for taking such steps as are reasonably open to them to safeguard the assets of the Company and to prevent and detect fraud and other irregularities.

Under applicable laws and regulations, the Directors are also responsible for preparing a Strategic Report, Directors' Report, Directors' Remuneration Report and Corporate Governance Statement that complies with that law and those regulations.

The Directors have delegated responsibility to the Managers for the maintenance and integrity of the Company's page of the Managers' website. Legislation in the United Kingdom governing the preparation and dissemination of Financial Statements may differ from legislation in other jurisdictions.

Responsibility Statement of the Directors in Respect of the Annual Financial Report

We confirm that, to the best of our knowledge:

- the Financial Statements, prepared in accordance with the applicable set of accounting standards, give a true and fair view of the assets, liabilities, financial position and net return of the Company;
- the Strategic Report includes a fair review of the development and performance of the business and the position of the issuer, together with a description of the principal risks and uncertainties they face; and
- the Annual Report and Financial Statements taken as a whole, is fair, balanced and understandable and provides the information necessary for shareholders to assess the Company's position and performance, business model and strategy.

On behalf of the Board Carolan Dobson 9 June 2022

Notes

The following notes relate to financial statements published on a website and are not included in the printed version of the Annual Report and Financial Statements:

- The maintenance and integrity of the Baillie Gifford & Co website is the responsibility of Baillie Gifford & Co; the work carried out by the auditor does not involve consideration of these matters and accordingly, the auditor accepts no responsibility for any changes that may have occurred to the financial statements since they were initially presented on the website.
- Legislation in the United Kingdom governing the preparation and dissemination of financial statements may differ from legislation in other jurisdictions.

Independent Auditor's Report

to the members of Baillie Gifford UK Growth Trust plc

Opinion

We have audited the financial statements of Baillie Gifford UK Growth Trust plc ('the Company') for the year ended 30 April 2022 which comprise the Income Statement, Balance Sheet, Statement of Changes in Equity, Cash Flow Statement and the related notes 1 to 19, including a summary of significant accounting policies. The financial reporting framework that has been applied in their preparation is applicable law and United Kingdom Accounting Standards including FRS 102 'The Financial Reporting Standard applicable in the UK and Republic of Ireland' (United Kingdom Generally Accepted Accounting Practice).

In our opinion, the financial statements:

- give a true and fair view of the Company's affairs as at 30 April 2022 and of its loss for the year then ended;
- have been properly prepared in accordance with United Kingdom Generally Accepted Accounting Practice; and
- have been prepared in accordance with the requirements of the Companies Act 2006.

Basis for opinion

We conducted our audit in accordance with International Standards on Auditing (UK) (ISAs (UK)) and applicable law. Our responsibilities under those standards are further described in the Auditor's responsibilities for the audit of the financial statements section of our report. We believe that the audit evidence we have obtained is sufficient and appropriate to provide a basis for our opinion.

Independence

We are independent of the Company in accordance with the ethical requirements that are relevant to our audit of the financial statements in the UK, including the FRC's Ethical Standard as applied to public interest entities, and we have fulfilled our other ethical responsibilities in accordance with these requirements.

The non-audit services prohibited by the FRC's Ethical Standard were not provided to the Company and we remain independent of Company in conducting the audit.

Conclusions relating to going concern

In auditing the financial statements, we have concluded that the Directors' use of the going concern basis of accounting in the preparation of the financial statements is appropriate. Our evaluation of the Directors' assessment of the Company's ability to continue to adopt the going concern basis of accounting included:

- We confirmed our understanding of the Company's going concern assessment process and discussed with the Directors and the Company Secretary those factors they considered important in their assessment. We considered whether the factors taken account of in the Directors' assessment addressed those matters which we considered important.
- We inspected the Directors' assessment of going concern, including the revenue forecast, for the period to 30 April 2024 which is at least twelve months from the date the financial statements were authorised for issue. In preparing the revenue forecast, the Company has concluded that it is able to continue to meet its ongoing costs as they fall due.

- We reviewed the factors and assumptions, including the impact of the COVID-19 pandemic and other significant events that could give rise to market volatility, as applied to the revenue forecast. We also reviewed the impact on net asset value from the reverse stress testing performed. We considered the appropriateness of the methods used to be able to make an assessment for the Company.
- In relation to the Company's borrowing arrangements, we assessed the risk of breaching the debt covenants as a result of a reduction in the value of the Company's portfolio. We calculated the Company's compliance with debt covenants and performed reverse stress testing in order to identify what factors would lead to the Company breaching the financial covenants.
- We considered the mitigating factors included in the revenue forecasts and covenant calculations that are within the control of the Company. We reviewed the Company's assessment of the liquidity of investments held and evaluated the Company's ability to sell those investments in order to cover working capital requirements should revenue decline significantly.
- We reviewed the Company's going concern disclosures included in the annual report in order to assess that the disclosures were consistent with the financial statements and our understanding of the Company and in conformity with the reporting standards.

Based on the work we have performed, we have not identified any material uncertainties relating to events or conditions that, individually or collectively, may cast significant doubt on the Company's ability to continue as a going concern for a period to 30 April 2024.

In relation to the Company's reporting on how they have applied the UK Corporate Governance Code, we have nothing material to add or draw attention to in relation to the Directors' statement in the financial statements about whether the Directors considered it appropriate to adopt the going concern basis of accounting.

Our responsibilities and the responsibilities of the Directors with respect to going concern are described in the relevant sections of this report. However, because not all future events or conditions can be predicted, this statement is not a guarantee as to the Company's ability to continue as a going concern.

Overview of Our Audit Approach

Key audit matters	Risk of incomplete or inaccurate revenue recognition, including the classification of special dividends as revenue or capital items in the Income Statement	
	Risk of incorrect valuation or ownership of the investment portfolio	
Materiality	Overall materiality of £3.03m which represents 1% of shareholders' funds.	

An Overview of the Scope of Our Audit

Tailoring the scope

Our assessment of audit risk, our evaluation of materiality and our allocation of performance materiality determine our audit scope for the Company. This enables us to form an opinion on the financial statements. We take into account size, risk profile, the organisation of the Company and effectiveness of controls, including controls and changes in the business environment when assessing the level of work to be performed.

Climate change

There has been increasing interest from stakeholders as to how climate change will impact companies. The Company has determined that the impact of climate change could affect the Company's investments and the overall investment process. This is explained on page 8 in the principal and emerging risks section, which form part of the 'Other information', rather than the audited financial statements. Our procedures on these disclosures therefore consisted solely of considering whether they are materially consistent with the financial statements or our knowledge obtained in the course of the audit or otherwise appear to be materially misstated.

Our audit effort in considering climate change was focused on the adequacy of the Company's disclosures in the financial statements as set out in note 1a and concluded that there was no further impact of climate change to be taken into account as the investments are valued based on market pricing as required by FRS 102, and unquoted investments are valued with reference to listed comparable companies therefore reflective of market participants views. We also challenged the Directors' considerations of climate change in their assessment of viability and associated disclosures.

Key audit matters

Key audit matters are those matters that, in our professional judgment, were of most significance in our audit of the financial statements of the current period and include the most significant assessed risks of material misstatement (whether or not due to fraud) that we identified. These matters included those which had the greatest effect on: the overall audit strategy, the allocation of resources in the audit; and directing the efforts of the engagement team. These matters were addressed in the context of our audit of the financial statements as a whole, and in our opinion thereon, and we do not provide a separate opinion on these matters.

Risk

Our response to the risk

Incomplete or inaccurate revenue recognition, including the classification of special dividends as revenue or capital items in the Income Statement (as

described on page 28 in the Audit Committee's Report and as per the accounting policy set out on page 43). The total revenue for the year to 30 April

2022 was £7.79m (2021 – £5.30m), consisting of dividend income from listed equity investments.

The investment income receivable by the Company during the year directly affects the Company's revenue return. There is a risk of incomplete or inaccurate recognition of revenue through the failure to recognise proper income entitlements or to apply an appropriate accounting treatment.

The Directors may be required to exercise judgment in determining whether income receivable in the form of special dividends should be classified as 'revenue' or 'capital' in the Income Statement.

We have performed the following procedures:

We obtained an understanding of Baillie Gifford's processes and controls surrounding revenue recognition including the classification of special dividends by performing walkthrough procedures.

For all dividends received and accrued, we recalculated the dividend income by multiplying the investment holdings at the ex-dividend date, traced from the accounting records, by the dividend per share, which was agreed to an independent data vendor. For a sample of dividends received and accrued we also agreed amounts to bank statements.

For all dividends accrued, we also reviewed the investee company announcements to assess whether the dividend obligations arose prior to 30 April 2022. We agreed the dividend rate to corresponding announcements made by the investee company.

To test completeness of recorded income, we verified that dividends had been recorded for each investee company held during the year with reference to investee company announcements obtained from an independent data vendor.

We performed a review of the income and acquisition and disposal reports produced by Baillie Gifford to identify all special dividends received and accrued during the period above our testing threshold. The Company recognised two special dividends above our testing threshold. We confirmed that the classification of revenue for the payments was consistent with the underlying motives and circumstances for the special dividends.

Key observations communicated to the Audit Committee

The results of our procedures identified no material misstatement in relation to the risk of incomplete or inaccurate revenue recognition, including incorrect classification of special dividends as revenue or capital items in the Income Statement.

Risk	Our response to the risk	Key observations communicated to the Audit Committee
Incorrect valuation or ownership of the investment portfolio (as described on page 28 in the Audit Committee's Report and as per the accounting policy set out on pages 42 and 43).	We have performed the following procedures: We obtained an understanding of Baillie Gifford's processes and controls surrounding legal title and pricing of quoted and unquoted investments by performing walkthrough procedures.	The results of our procedures identified no material misstatement in relation to the risk of incorrect valuation or ownership of the investment portfolio.
The valuation of the investment portfolio at 30 April 2022 was \pounds 306.59m (2021 - \pounds 362.77m) consisting of quoted investments with a value of \pounds 305.19m (2021 - \pounds 362.77m) and unquoted	For all quoted investments in the portfolio, we compared the market prices and exchange rates applied to an independent pricing vendor and recalculated the investment valuations as at the year-end.	
investments with a value of $\pounds1.39m$ (2021 – nil).	We inspected the stale pricing reports produced by Baillie Gifford to identify prices that have not changed	
The valuation of the assets held in the investment portfolio is the key driver of the	within one business day and verified whether the quoted price is a valid fair value.	
Company's net asset value and total return. Incorrect investment pricing, or a failure to maintain proper legal title to the investments held by the Company could have a significant impact on the portfolio valuation and the return generated for shareholders.	For the unquoted investment in the portfolio, we obtained and assessed the valuation papers to support the valuation of the investments as at 30 April 2022. We assessed the appropriateness of the data inputs; challenged the assumptions used to support the valuations; and assessed other facts and	
The fair value of quoted investments is determined by reference to bid value.	circumstances, such as market movement and comparative Company information, that may have had	
Unquoted investments are valued at fair value by the Directors following a detailed review and appropriate challenge of the valuations proposed by the Baillie Gifford Fair Value Pricing Group. The unquoted investment policy applies methodologies	an impact on the fair market value of the investment. We compared the Company's investment holdings at 30 April 2022 to independent confirmations received directly from the Company's Custodian/Depositary.	

There have been no changes to the areas of audit focus raised in the above risk table from the prior year but our risk over incorrect valuation and ownership of the investment portfolio has been expanded to cover the procedures performed over the unquoted investment acquired in the year.

Our Application of Materiality

consistent with the International Private Equity and Venture Capital Valuation

We apply the concept of materiality in planning and performing the audit, in evaluating the effect of identified misstatements on the audit and in forming our audit opinion.

Materiality

guidelines ('IPEV').

The magnitude of an omission or misstatement that, individually or in the aggregate, could reasonably be expected to influence the economic decisions of the users of the financial statements. Materiality provides a basis for determining the nature and extent of our audit procedures.

We determined materiality for the Company to be \pounds 3.03m million (2021 – \pounds 3.63m), which is 1% (2021– 1%) of shareholders' funds. We believe that shareholders' funds provides us with a materiality aligned to the key measure of the Company's performance.

Performance materiality

The application of materiality at the individual account or balance level. It is set at an amount to reduce to an appropriately low level the probability that the aggregate of uncorrected and undetected misstatements exceeds materiality.

On the basis of our risk assessments, together with our assessment of the Company's overall control environment, our judgement was that performance materiality was 75% (2021 - 75%) of our planning materiality, namely £2.27m (2021 - £2.70m). We have set performance materiality at this percentage due to our experience of working with key service providers that indicates a lower risk of misstatements, both corrected and uncorrected.

Given the importance of the distinction between revenue and capital for investment trusts, we have also applied a separate testing threshold for the revenue column of the Income Statement of 20.34m (2021 – 20.22m), being 5% of the net revenue return on ordinary activities before taxation.

Reporting threshold

An amount below which identified misstatements are considered as being clearly trivial.

We agreed with the Audit Committee that we would report to them all uncorrected audit differences in excess of $\pounds 0.15$ m (2021 – $\pounds 0.18$ m), which is set at 5% of planning materiality, as well as differences below that threshold that, in our view, warranted reporting on qualitative grounds.

We evaluate any uncorrected misstatements against both the quantitative measures of materiality discussed above and in light of other relevant qualitative considerations in forming our opinion.

Other Information

The other information comprises the information included in the annual report, other than the financial statements and our auditor's report thereon. The Directors are responsible for the other information contained within the annual report.

Our opinion on the financial statements does not cover the other information and, except to the extent otherwise explicitly stated in this report, we do not express any form of assurance conclusion thereon.

Our responsibility is to read the other information and, in doing so, consider whether the other information is materially inconsistent with the financial statements or our knowledge obtained in the course of the audit or otherwise appears to be materially misstated. If we identify such material inconsistencies or apparent material misstatements, we are required to determine whether this gives rise to a material misstatement in the financial statements themselves. If, based on the work we have performed, we conclude that there is a material misstatement of the other information, we are required to report that fact.

We have nothing to report in this regard.

Opinions on Other Matters Prescribed by the Companies Act 2006

In our opinion the part of the Directors' Remuneration Report to be audited has been properly prepared in accordance with the Companies Act 2006.

In our opinion, based on the work undertaken in the course of the audit:

- the information given in the strategic report and the Directors' report for the financial year for which the financial statements are prepared is consistent with the financial statements; and
- the strategic report and Directors' reports have been prepared in accordance with applicable legal requirements.

Matters on Which we are Required to Report by Exception

In the light of the knowledge and understanding of the Company and its environment obtained in the course of the audit, we have not identified material misstatements in the Strategic Report or Directors' Report.

We have nothing to report in respect of the following matters in relation to which the Companies Act 2006 requires us to report to you if, in our opinion:

- adequate accounting records have not been kept, or returns adequate for our audit have not been received from branches not visited by us; or
- the financial statements and the part of the Directors' Remuneration Report to be audited are not in agreement with the accounting records and returns; or
- certain disclosures of Directors' remuneration specified by law are not made; or
- we have not received all the information and explanations we require for our audit.

Corporate Governance Statement

We have reviewed the Directors' statement in relation to going concern, longer-term viability and that part of the Corporate Governance Statement relating to the Company's compliance with the provisions of the UK Corporate Governance Code specified for our review by the Listing Rules.

Based on the work undertaken as part of our audit, we have concluded that each of the following elements of the Corporate Governance Statement is materially consistent with the financial statements or our knowledge obtained during the audit:

- Directors' statement with regards to the appropriateness of adopting the going concern basis of accounting and any material uncertainties identified set out on pages 26 and 27;
- Directors' explanation as to its assessment of the Company's prospects, the period this assessment covers and why the period is appropriate set out on page 9;
- Directors' statement on whether it has a reasonable expectation that the group will be able to continue in operation and meets its liabilities set out on pages 26 and 27;
- Directors' statement on fair, balanced and understandable set out on page 32;
- Board's confirmation that it has carried out a robust assessment of the emerging and principal risks set out on pages 7 to 9;
- The section of the annual report that describes the review of effectiveness of risk management and internal control systems set out on pages 25 and 26; and
- The section describing the work of the audit committee set out on page 28.

Responsibilities of Directors

As explained more fully in the Directors' responsibilities statement set out on page 32, the Directors are responsible for the preparation of the financial statements and for being satisfied that they give a true and fair view, and for such internal control as the Directors determine is necessary to enable the preparation of financial statements that are free from material misstatement, whether due to fraud or error.

In preparing the financial statements, the Directors are responsible for assessing the Company's ability to continue as a going concern, disclosing, as applicable, matters related to going concern and using the going concern basis of accounting unless the Directors either intend to liquidate the Company or to cease operations, or have no realistic alternative but to do so.

Auditors' Responsibilities for the Audit of the Financial Statements

Our objectives are to obtain reasonable assurance about whether the financial statements as a whole are free from material misstatement, whether due to fraud or error, and to issue an auditor's report that includes our opinion. Reasonable assurance is a high level of assurance, but is not a guarantee that an audit conducted in accordance with ISAs (UK) will always detect a material misstatement when it exists. Misstatements can arise from fraud or error and are considered material if, individually or in the aggregate, they could reasonably be expected to influence the economic decisions of users taken on the basis of these financial statements.

Explanation as to What Extent the Audit was Considered Capable of Detecting Irregularities, Including Fraud

Irregularities, including fraud, are instances of non-compliance with laws and regulations. We design procedures in line with our responsibilities, outlined above, to detect irregularities, including fraud. The risk of not detecting a material misstatement due to fraud is higher than the risk of not detecting one resulting from error, as fraud may involve deliberate concealment by, for example, forgery or intentional misrepresentations, or through collusion. The extent to which our procedures are capable of detecting irregularities, including fraud is detailed below.

However, the primary responsibility for the prevention and detection of fraud rests with both those charged with governance of the Company and management.

- We obtained an understanding of the legal and regulatory frameworks that are applicable to the Company and determined that the most significant are United Kingdom Generally Accepted Accounting Practice, the Companies Act 2006, the Listing Rules, UK Corporate Governance Code, the Association of Investment Companies' Code and Statement of Recommended Practice, Section 1158 of the Corporation Tax Act 2010 and The Companies (Miscellaneous Reporting) Regulations 2018.
- We understood how the Company is complying with those frameworks through discussions with the Audit Committee and Company Secretary and review of Board minutes and the Company's documented policies and procedures.

- We assessed the susceptibility of the Company's financial statements to material misstatement, including how fraud might occur by considering the key risks impacting the financial statements. We identified a fraud risk with respect to the incomplete or inaccurate revenue recognition through incorrect classification of special dividends as revenue or capital items in the Income Statement. Further discussion of our approach is set out in the section on key audit matters above.
- Based on this understanding we designed our audit procedures to identify non-compliance with such laws and regulations. Our procedures involved review of the reporting to the Directors with respect to the application of the documented policies and procedures and review of the financial statements to ensure compliance with the reporting requirements of the Company.

A further description of our responsibilities for the audit of the financial statements is located on the Financial Reporting Council's website at <u>https://www.frc.org.uk/auditorsresponsibilities</u>. This description forms part of our auditor's report.

Other Matters we are Required to Address

- Following the recommendation from the Audit Committee, we were appointed by the Company on 5 August 2020 to audit the financial statements for the year ending 30 April 2021 and subsequent financial periods.
- The period of total uninterrupted engagement including previous renewals and reappointments is two years, covering the years ending 30 April 2021 to 30 April 2022.
- The audit opinion is consistent with the additional report to the Audit Committee.

Use of Our Report

This report is made solely to the Company's members, as a body, in accordance with Chapter 3 of Part 16 of the Companies Act 2006. Our audit work has been undertaken so that we might state to the Company's members those matters we are required to state to them in an auditor's report and for no other purpose. To the fullest extent permitted by law, we do not accept or assume responsibility to anyone other than the Company and the Company's members as a body, for our audit work, for this report, or for the opinions we have formed.

Caroline Mercer (Senior Statutory Auditor) for and on behalf of Ernst & Young LLP, Statutory Auditor Edinburgh 9 June 2021

Income Statement

For the year ended 30 April

	Notes	2022 Revenue £'000	2022 Capital £'000	2022 Total £'000	2021 Revenue £'000	2021 Capital £'000	2021 Total £'000
Net (losses)/gains on investments	9	_	(63,036)	(63,036)	_	95,201	95,201
Currency gains		_	40	40	-	_	-
Income	2	7,787	_	7,787	5,297	_	5,297
Investment management fee	3	(519)	(1,211)	(1,730)	(473)	(1,104)	(1,577)
Other administrative expenses	4	(498)	-	(498)	(437)	-	(437)
Net return before finance costs and taxation		6,770	(64,207)	(57,437)	4,387	94,097	98,484
Finance costs of borrowings	5	(33)	(76)	(109)	(36)	(83)	(119)
Net return on ordinary activities before taxation		6,737	(64,283)	(57,546)	4,351	94,014	98,365
Tax on ordinary activities	6	_	-	_	_	_	-
Net return on ordinary activities after taxation		6,737	(64,283)	(57,546)	4,351	94,014	98,365
Net return per ordinary share	7	4.39p	(41.89p)	(37.50p)	2.88p	62.18p	65.06p

Dividends declared in respect of the financial year ended 30 April 2022 amount to 3.91p (2021 – 2.42p). Further information on dividend distributions can be found in note 8 on page 46.

The total column of this statement is the profit and loss account of the Company. The supplementary revenue and capital return columns are prepared under guidance published by the Association of Investment Companies.

All revenue and capital items in this statement derive from continuing operations.

A Statement of Comprehensive Income is not required as all gains and losses of the Company have been reflected in the above statement. The accompanying notes on pages 42 to 52 are an integral part of the Financial Statements.

Balance Sheet

As at 30 April

	Notes	2022 £'000	2022 £'000	2021 £'000	2021 £'000
Fixed assets					
Investments held at fair value through profit or loss	9		306,585		362,767
Current assets					
Debtors	10	1,824		1,452	
Cash and cash equivalents	18	1,491		1,872	
		3,315		3,324	
Creditors					
Amounts falling due within one year	11	(6,967)		(3,038)	
Net current (liabilities)/assets			(3,652)		286
Net assets			302,933		363,053
Capital and reserves					
Share capital	12		40,229		40,229
Share premium account	13		11,664		11,328
Capital redemption reserve	13		19,759		19,759
Warrant exercise reserve	13		417		417
Share purchase reserve	13		60,433		60,433
Capital reserve	13		155,503		218,981
Revenue reserve	13		14,928		11,906
Shareholders' funds	13		302,933		363,053
Net asset value per ordinary share⁺	14		197.4p		237.3p

The Financial Statements of Baillie Gifford UK Growth Trust plc (Company registration number 2894077) were approved and authorised for issue by the Board and were signed on 9 June 2022.

Carolan Dobson Chairman

Statement of Changes in Equity

For the year ended 30 April 2022

Nc	otes	Share capital £'000	Share premium account £'000	Capital redemption reserve £'000	Warrant exercise reserve £'000	Share purchase reserve £'000	Capital reserve £'000	Revenue reserve £'000	Shareholders' funds £'000
Shareholders' funds at 1 May 2021		40,229	11,328	19,759	417	60,433	218,981	11,906	363,053
Ordinary shares sold from treasury	12	_	336	-	-	-	805	-	1,141
Dividends paid during the year	8	-	-	-	-	-	-	(3,715)	(3,715)
Net return on ordinary activities after taxation	7	-	-	-	-	-	(64,283)	6,737	(57,546)
Shareholders' funds at 30 April 2022		40,229	11,664	19,759	417	60,433	155,503	14,928	302,933

For the year ended 30 April 2021

	Notes	Share capital £'000	Share premium account £'000	Capital redemption reserve £'000	Warrant exercise reserve £'000	Share purchase reserve £'000	Capital reserve £'000	Revenue reserve £'000	Shareholders' funds £'000
Shareholders' funds at 1 May 2020		40,229	9,875	19,759	417	60,433	120,725	12,221	263,659
Ordinary shares sold from treasury	12	_	1,453	-	-	-	4,242	-	5,695
Dividends paid during the year	8	-	_	-	-	-	-	(4,666)	(4,666)
Net return on ordinary activities after taxation	n 7	-	-	-	-	-	94,014	4,351	98,365
Shareholders' funds at 30 April 2021		40,229	11,328	19,759	417	60,433	218,981	11,906	363,053

The accompanying notes on pages 42 to 52 are an integral part of the Financial Statements.

Cash Flow Statement

For the year ended 30 April

	Notes	2022 £'000	2022 £'000	2021 £'000	2021 £'000
Cash flows from operating activities					
Net return on ordinary activities before taxation		(57,546)		98,365	
Net losses/(gains) on investments		63,036		(95,201)	
Currency gains		(40)		_	
Finance costs of borrowings		109		119	
Changes in debtors and creditors		(455)		(520)	
Cash from operations [†]			5,104		2,763
Interest paid			(97)		(109)
Net cash inflow from operating activities			5,007		2,654
Cash flows from investing activities					
Acquisitions of investments		(24,632)		(17,144)	
Disposals of investments		17,778		9,371	
Net cash outflow from investing activities			(6,854)		(7,773)
Cash flows from financing activities					
Bank loan drawn down		6,450		2,450	
Bank loan repaid		(2,450)		-	
Equity dividends paid	8	(3,715)		(4,666)	
Ordinary shares sold from treasury	12	1,141		5,695	
Net cash inflow from financing activities			1,426		3,479
Decrease in cash and cash equivalents			(421)		(1,640)
Exchange movements			40		-
Cash and cash equivalents at start of year	15		1,872		3,512
Cash and cash equivalents at end of year*	15		1,491		1,872

*Cash and cash equivalents represent cash at bank and short-term money market deposits repayable on demand.

[†]Cash from operations includes dividends received of £7,420,000 (2021 - £4,595,000) and nil deposit interest (2021 - £1,000).

Notes to the Financial Statements

1 Principal Accounting Policies

The Financial Statements for the year to 30 April 2022 have been prepared in accordance with FRS 102 'The Financial Reporting Standard applicable in the UK and Republic of Ireland' on the basis of the accounting policies set out below which are consistent with those applied for the year ended 30 April 2021.

(a) Basis of Accounting

All of the Company's operations are of a continuing nature and the Financial Statements are prepared on a going concern basis under the historical cost convention, modified to include the revaluation of fixed asset investments at fair value through profit or loss and on the assumption that approval as an investment trust under section 1158 of the Corporation Tax Act 2010 and the Investment Trust (Approved Company) (Tax) Regulations 2011 will be retained. The Board has, in particular, considered the impact of heightened market volatility during the Covid-19 pandemic and over recent months due to macroeconomic and geopolitical concerns, including the Russia-Ukraine conflict. It has reviewed the results of specific leverage and liquidity stress testing, but does not believe the Company's going concern status is affected. The Company's assets, which are primarily investments in quoted securities and are readily realisable (Level 1) exceed its liabilities significantly and could be sold to repay borrowings if required.

All borrowings require the prior approval of the Board. Gearing levels and compliance with loan covenants are reviewed by the Board on a regular basis. The National Australia Bank one year revolving credit facility which was due for repayment on 8 July 2021 was replaced with The Royal Bank of Scotland International Limited one year revolving credit facility as shown in note 11 on page 48.

The Company has continued to comply with the investment trust status requirements of section 1158 of the Corporation Tax Act 2010 and the Investment Trust (Approved Company) Regulations 2011. The Company's primary third party suppliers, including its Managers and Secretaries, Custodian and Depositary, Registrar, Auditor and Broker, have not experienced significant operational difficulties affecting their respective services to the Company as a result of the Covid-19 pandemic.

Accordingly, the Financial Statements have been prepared on the going concern basis as it is the Directors' opinion, having assessed the principal and emerging risks and other matters, including the impact of the Covid-19 pandemic, as set out in the Viability Statement on page 9, that the Company will continue in operational existence for a period of at least twelve months from the date of approval of these Financial Statements.

The Financial Statements have been prepared in accordance with the Companies Act 2006, applicable United Kingdom Accounting Standards and with the AIC's Statement of Recommended Practice 'Financial Statements of Investment Trust Companies and Venture Capital Trusts' issued in November 2014 and updated in April 2021 with consequential amendments. In order to better reflect the activities of the Company and in accordance with guidance issued by the AIC, supplementary information which analyses the profit and loss account between items of a revenue and capital nature has been presented in the Income Statement. Financial assets and financial liabilities are recognised in the Company's Balance Sheet when it becomes a party to the contractual provisions of the instrument.

In preparing these Financial Statements the Directors have considered the impact of climate change risk as a principal risk as set out on page 8. In line with FRS 102 investments are valued at fair value, which for the Company are quoted bid prices for investments in active markets at the balance sheet date and therefore reflect market participants view of climate change risk. The unlisted investment has been valued in reference to comparable companies (see 1(b) below) which similarly reflect market participants view of climate change risk.

The Directors consider the Company's functional currency to be sterling as the Company's shareholders are predominantly based in the UK and the Company and its investment manager, who are subject to the UK's regulatory environment, are also UK based.

(b) Significant Accounting Estimates and Judgements

The preparation of the Financial Statements requires the use of estimates, assumptions and judgements. These estimates, assumptions and judgements affect the reported amounts of assets and liabilities, at the reporting date. While estimates are based on best judgement using information and financial data available, the actual outcome may differ from these estimates. The key sources of estimation and uncertainty relate to the assumptions used in the determination of the fair value of the unlisted investment.

Judgements

The Directors consider that the preparation of the Financial Statements involves the key judgements in relation to the fair valuation of the unlisted investment.

The key judgements in the fair valuation process are:

- the Managers' determination of the appropriate application of the International Private Equity and Venture Capital Guidelines 2018 ('IPEV Guidelines') to each unlisted investment; and
- (ii) the Directors' consideration of whether each fair value is appropriate following detailed review and challenge. The judgement applied in the selection of the methodology used for determining the fair value of each unlisted investment can have a significant impact upon the valuation.

Estimates

The key estimate in the Financial Statements is the determination of the fair value of the unlisted investment by the Managers for consideration by the Directors. This estimate is key as it significantly impacts the valuation of the unlisted investment at the Balance Sheet date. The fair valuation process involves estimation using subjective inputs that are unobservable (for which market data is unavailable). The main estimates involved in the selection of the valuation process inputs are:

- the selection of appropriate comparable companies to assist with the valuation validation or the application of valuation adjustments. Comparable companies are chosen on the basis of their business characteristics and growth patterns; and
- (ii) the estimation of the probability assigned to an exit being through an initial public offering ('IPO') or a company sale.

(c) Investments

The Company's investments are classified as held at fair value through profit and loss in accordance with sections 11 and 12 of FRS 102.

Purchases and sales of investments are recognised on a trade date basis.

Upon initial recognition investments in securities are recognised at fair value. Subsequently, investments are included at fair value which are quoted bid prices for investments traded in active markets. Changes in the fair value of investments and gains and losses on disposal are recognised as capital items in the Income Statement.

Unlisted investments are valued at fair value following a detailed review and appropriate challenge of the valuations. The Managers' unlisted investment policy applies methodologies consistent with the International Private Equity and Venture Capital Valuation guidelines ('IPEV'). These methodologies can be categorised as follows: (a) market approach (multiples, industry valuation benchmarks and available market prices); (b) income approach (discounted cash flows); and (c) replacement cost approach (net assets). The valuation process recognises also, as stated in the IPEV Guidelines, that the price of a recent investment may be an appropriate starting point for estimating fair value, however it should be evaluated using the techniques described above.

(d) Cash and Cash Equivalents

Cash and cash equivalents include cash in hand and deposits repayable on demand. Deposits are repayable on demand if they can be withdrawn at any time without notice and without penalty or if they have a maturity or period of notice of not more than one working day.

(e) Income

- (i) Income from equity investments is brought into account on the date on which the investments are quoted ex-dividend or, where no ex-dividend date is quoted, when the Company's right to receive payment is established.
- (ii) Special dividends are treated as repayments of capital or income depending on the facts of each particular case.
- (iii) Interest receivable/payable on bank deposits is recognised on an accruals basis.
- (iv) If scrip is taken in lieu of dividends in cash, the net amount of the cash dividend declared is credited to the revenue account. Any excess in the value of the shares received over the amount of the cash dividend foregone is recognised as capital.

(f) Expenses

All expenses are accounted for on an accruals basis. Expenses are charged through the revenue account except as follows:

- (i) Where they relate directly to the acquisition or disposal of an investment, in which case they are charged to capital. These expenses are commonly referred to as transaction costs and comprise brokerage commission and stamp duty.
- (ii) The management fee is allocated 30% to revenue and 70% to capital in line with the Board's expected long-term split of revenue and capital return from the Company's investment portfolio.

(g) Borrowings and Finance Costs

Finance costs are accounted for on an accruals basis. Finance costs are allocated 30% to revenue and 70% to capital in line with the Board's expected long-term split of revenue and capital return form the Company's investment portfolio.

(h) Deferred Taxation

In accordance with FRS 102, deferred taxation is provided on all timing differences which have originated but not reversed by the Balance Sheet date, calculated on a non-discounted basis at the tax rates expected to apply when the timing differences reverse, based on what has been enacted or substantially enacted, relevant to the benefit or liability. Deferred tax assets are recognised only to the extent that it is more likely than not that there will be taxable profits from which underlying timing differences can be deducted.

(i) Value Added Tax (VAT)

Expenses are disclosed inclusive of the related irrecoverable VAT.

(j) Dividend Distributions

Interim dividends are recognised in the year in which they are paid and final dividends are recognised in the year in which the dividends are approved by the Company's shareholders.

(k) Share Premium Account

The balance classified as share premium represents:

- the proceeds of sales of shares held in treasury in excess of the weighted average purchase price paid by the Company to repurchase the shares; and
- the excess of the proceeds of issuance of new shares over the nominal value.

(I) Capital Redemption Reserve

The nominal value of ordinary share capital repurchased and cancelled is transferred out of the called-up share capital and into the capital redemption reserve.

(m) Warrant Exercise Reserve

The premium arising on issue of shares where there were warrants attached was apportioned between shares and warrants as part of shareholders' funds on the basis of the market values of the shares and warrants on the first day of dealing. The warrant element was referred to as the warrant reserve. On exercise of these warrants, the premium relating to the warrant exercised is transferred from the warrant reserve to a warrant exercise reserve.

(n) Share Purchase Reserve

The cost of repurchasing ordinary shares including related stamp duty and transaction costs are taken directly to share purchase reserve. Share purchase transactions are accounted for on a trade date basis.

(o) Capital Reserve

Gains and losses on disposal of investments, changes in the fair value of investments held, exchange differences of a capital nature and the amount by which other assets and liabilities valued at fair value differ from their book cost are dealt with in the capital reserve. The sales proceeds of treasury shares reissued are treated as a realised profit up to the amount of the weighted average purchase price of those shares and is transferred to capital reserves.

(p) Revenue Reserve

The revenue profit or loss for the year is taken to or from this reserve. The revenue reserve may be distributed by way of a dividend.

2 Income

	2022 £'000	2021 £'000
Income from investments		
UK dividends	7,787	5,296
Other income		
Deposit interest	-	1
Total income	7,787	5,297

Special dividends received in the year amounted to £919,000 (2021 – £209,000) with £919,000 (2021 – £158,000) classified to revenue and nil (2021 – £51,000) classified to capital.

3 Investment Management Fee

	2022	2022	2022	2021	2021	2021
	Revenue	Capital	Total	Revenue	Capital	Total
	£'000	£'000	£'000	£'000	£'000	£'000
Investment management fee	519	1,211	1,730	473	1,104	1,577

Details of the Investment Management Agreement are disclosed on page 20. Baillie Gifford & Co Limited's annual management fee is 0.5% of net asset value, calculated on a quarterly basis.

4 Other Administrative Expenses - all charged to revenue

	2022 £'000	2021 £'000
General administrative expenses	337	276
Directors' fees (see Directors' Remuneration Report on page 31)	123	124
Auditor's remuneration – statutory audit of the Company's Annual Financial Statements*	38	37
	498	437

* Includes irrecoverable VAT of £6,400 (2021 - £6,200).

5 Finance Costs of Borrowings

	2022	2022	2022	2021	2021	2021
	Revenue	Capital	Total	Revenue	Capital	Total
	£'000	£'000	£'000	£'000	£'000	£'000
Interest on bank loans	33	76	109	36	83	119

6 Tax on Ordinary Activities

	2022 £'000	2021 £'000
Analysis of charge in year		
Tax charge for the year	-	_
	-	-
Factors affecting tax charge for year		
The tax assessed for the year is lower than the standard rate of corporation tax in the UK of 19% (2021 – 19%)		
The differences are explained below:		
Net return on ordinary activities before taxation	(57,546)	98,365
Net return on ordinary activities multiplied by the standard rate of corporation tax in the UK of 19% (2021 – 19%)	(10,934)	18,689
Effects of:		
Capital returns not taxable/allowable	11,969	(18,088)
Income not taxable	(1,480)	(1,006)
Taxable losses in year not utilised	445	405
Tax charge for the year	-	-

As an investment trust, the Company's capital gains are not taxable.

Factors that may affect future tax charges

At 30 April 2022 the Company had surplus management expenses and losses on non-trading loan relationships of £51,677,000 (2021 – £49,342,000) which have not been recognised as a deferred tax asset. This is because the Company is not expected to generate taxable income in a future period in excess of the deductible expenses of that future period and, accordingly, it is unlikely that the Company will be able to reduce future tax liabilities through the use of existing surplus expenses.

Due to the Company's status as an investment trust, and the intention to continue meeting the conditions required to obtain approval in the foreseeable future, the Company has not provided for deferred tax on any capital gains and losses arising on the revaluation or disposal of investments.

7 Net Return per Ordinary Share

	2022	2022	2022	2021	2021	2021
	Revenue	Capital	Total	Revenue	Capital	Total
Net return per ordinary share	4.39p	(41.89p)	(37.50p)	2.88p	62.18p	65.06p

Revenue return per ordinary share is based on the net revenue return on ordinary activities after taxation of £6,737,000 (2021 – £4,351,000), and on 153,457,607 (2021 – 151,197,389) ordinary shares, being the weighted average number of ordinary shares in issue during each year.

Capital return per ordinary share is based on the net capital loss for the financial year of £64,283,000 (2021 – net capital gain of £94,014,000), and on 153,457,607 (2021 – 151,197,389) ordinary shares, being the weighted average number of ordinary shares in issue during each year.

There are no dilutive or potentially dilutive shares in issue.

8 Ordinary Dividends

	2022	2021	2022 £'000	2021 £'000
Amounts recognised as distributions in the year:				
Previous year's final dividend (paid 11 August 2021)	2.42p	3.10p	3,715	4,666

Also set out below are the total dividends paid and proposed in respect of the financial year, which is the basis on which the requirements of section 1158 of the Corporation Tax Act 2010 are considered. The revenue available for distribution by way of dividend for the year is $\pounds6,737,000$ (2021 – $\pounds4,351,000$).

	2022	2021	2022 £'000	2021 £'000
Dividends paid and payable in respect of the year:				
Proposed final dividend (payable 16 September 2022)	3.91p	2.42p	6,002	3,715

9 Fixed Assets – Investments

Investments in securities are financial assets classified as held at fair value through profit or loss. In accordance with Financial Reporting Standard 102, the following tables provide an analysis of these investments based on the fair value hierarchy described below, which reflects the reliability and significance of the information used to measure their fair value.

As at 30 April 2022	Level 1 £'000	Level 2 £'000	Level 3 £'000	Total £'000
Listed equities	305,193	-	-	305,193
Unlisted preference shares*	-	-	1,392	1,392
Total financial asset investments	305,193	-	1,392	306,585

* The unlisted preference shares investment represents a holding in Wayve Technologies Ltd.

As at 30 April 2021	Level 1 £'000	Level 2 £'000	Level 3 £'000	Total £'000
Listed equities	362,767	_	-	362,767
Total financial asset investments	362,767	_	-	362,767

Fair Value Hierarchy

The fair value hierarchy used to analyse the basis on which the fair values of financial instruments held at fair value through the profit and loss account are measured is described below. Fair value measurements are categorised on the basis of the lowest level input that is significant to the fair value measurement.

Level 1 – using unadjusted quoted prices for identical instruments in an active market;

Level 2 - using inputs, other than quoted prices included within Level 1, that are directly or indirectly observable (based on market data); and

Level 3 – using inputs that are unobservable (for which market data is unavailable).

The Company's unlisted investment at 30 April 2022 was valued using an adjusted price of a recent transaction. A sensitivity analysis of the unlisted security is on page 51.

9 Fixed Assets – Investments (continued)

	2022 Listed securities £'000	2022 Unlisted securities * £'000	2022 Total £'000	2021 Total £'000
Cost of investments held at start of year	299,842	_	299,842	297,017
Investment holding gains/(losses) at start of year	62,925	-	62,925	(37,224)
Value of investments held at start of year	362,767	_	362,767	259,793
Analysis of transactions during the year:				
Purchases at cost	23,116	1,516	24,632	17,144
Sales – proceeds received	(17,778)	_	(17,778)	(9,371)
(Losses)/gains on investments	(62,912)	(124)	(63,036)	95,201
Value of investments held at end of year	305,193	1,392	306,585	362,767
Cost of investments held at and of year	200 620	1 516	211 155	200 942
Cost of investments held at end of year	309,639	1,516	311,155	299,842
Investment holding (losses)/gains at end of year	(4,446)	(124)	(4,570)	62,925
Fair value of investments held at end of year	305,193	1,392	306,585	362,767

* The unlisted securities investment represents a holding in Wayve Technologies Ltd.

The Company received proceeds of £17,778,000 (2021 - £9,371,000) from investments sold in the year. The book cost of these investments when they were purchased was £13,319,000 (2021 - £14,319,000). These investments have been revalued over time and until they were sold any unrealised gains/losses were included in the fair value of the investments.

The purchases and sales proceeds figures above include transaction costs of £62,000 (2021 – £16,000) and £3,000 (2021 – £5,000) respectively.

	2022 £'000	2021 £'000
Net (losses)/gains on investments classified as held at fair value through profit or loss		
Gains/(losses) on sales	4,459	(4,948)
Changes in investment holding (losses)/gains	(67,495)	100,149
	(63,036)	95,201

Of the gains on sales during the year of £4,459,000 (2021 – losses on sales of £4,948,000), a net gain of £771,000 (2021 – net loss of £4,545,000) was included in the investment holding losses at the previous year end.

10 Debtors

	2022 £'000	2021 £'000
Amounts falling due within one year:		
Accrued income and prepaid expenses	1,824	1,452

None of the above debtors are financial assets designated at fair value through profit or loss. The carrying amount of debtors is a reasonable approximation of fair value.

11 Creditors – amounts falling due within one year

	2022 £'000	2021 £'000
Bank loans	6,450	2,450
Other creditors and accruals	517	588
	6,967	3,038

None of the above creditors are financial liabilities held at fair value through profit or loss. Included in other creditors is £379,000 (2021 – £454,000) in respect of the investment management fee.

At 30 April 2022, the Company had a one year £20 million unsecured revolving credit loan facility with The Royal Bank of Scotland International Limited which expires on 6 July 2022. At 30 April 2022, £6,450,000 was drawn down under this facility. At 30 April 2021, £2,450,000 was drawn down under a one year £20 million unsecured revolving credit loan facility with National Australia Bank which expired on 8 July 2021.

The main covenant relating to the above loan is that total borrowings shall not exceed 30% of adjusted portfolio value. There were no breaches of loan covenants during the year.

12 Share Capital

	2022 Number	2022 £'000	2021 Number	2021 £'000
Allotted, called up and fully paid ordinary shares of 25p each	153,495,484	38,374	153,020,484	38,255
Treasury shares of 25p each	7,421,700	1,855	7,896,700	1,974
Total	160,917,184	40,229	160,917,184	40,229

The Company's shareholder authority permits it to hold shares bought back 'in treasury'. Under such authority, treasury shares may be subsequently either sold for cash (at a premium to net asset value per ordinary share) or cancelled. At 30 April 2022 the Company had authority to buy back 23,008,973 ordinary shares. During the year to 30 April 2022, no ordinary shares were bought back (2021 – no ordinary shares were bought back).

In the year to 30 April 2022, the Company sold from treasury 475,000 (2021 - 2,500,000) ordinary shares at a premium to net asset value, with a nominal value of £119,000 ($2021 - \pounds625,000$) raising net proceeds of £1,141,000 ($2021 - \pounds5,695,000$). At 30 April 2022 the Company had authority to issue or sell from treasury a further 15,349,548 ordinary shares.

13 Capital and Reserves

	Share capital £'000	Share premium account £'000	Capital redemption reserve £'000	Warrant exercise reserve £'000	Share purchase reserve £'000	Capital reserve £'000	Revenue reserve £'000	Shareholders' funds £'000
At 1 May 2021	40,229	11,328	19,759	417	60,433	218,981	11,906	363,053
Losses on investments	-	-	-	-	-	(63,036)	-	(63,036)
Ordinary shares sold from treasury	-	336	-	-	-	805	-	1,141
Investment management fee charged to capital Finance costs of borrowings	-	-	-	-	-	(1,211)	-	(1,211)
charged to capital	-	-	-	-	-	(76)	-	(76)
Other exchange differences	-	-	_	-	-	40	-	40
Dividends paid in year	-	-	-	-	-	-	(3,715)	(3,715)
Revenue return on ordinary activities after taxation	-	_	-	_	-	-	6,737	6,737
At 30 April 2022	40,229	11,664	19,759	417	60,433	155,503	14,928	302,933

	Share capital £'000	Share premium account £'000	Capital redemption reserve £'000	Warrant exercise reserve £'000	Share purchase reserve £'000	Capital reserve £'000	Revenue reserve £'000	Shareholders' funds £'000
At 1 May 2020	40,229	9,875	19,759	417	60,433	120,725	12,221	263,659
Gains on investments	-	-	-	-	-	95,201	-	95,201
Ordinary shares sold from treasury	-	1,453	-	-	-	4,242	-	5,695
Investment management fee charged to capital Finance costs of borrowings charged to capital	-	-	-	-	-	(1,104) (83)	-	(1,104) (83)
Dividends paid in year	_	-	_	_	_	(00)	(4,666)	(4,666)
Revenue return on ordinary activities after taxation	_	_	_	-	-	_	4,351	4,351
At 30 April 2021	40,229	11,328	19,759	417	60,433	218,981	11,906	363,053

The capital reserve includes investment holding losses of £4,570,000 (2021 – gains of £62,925,000) as disclosed in note 9. The revenue reserve and the capital reserve (to the extent it constitutes realised profits) are distributable.

14 Net Asset Value per Ordinary Share

The net asset value per ordinary share and the net assets attributable to the ordinary shareholders at the year end calculated in accordance with the Articles of Association were as follows:

	2022	2021	2022 £'000	2021 £'000
Ordinary shares of 25p	197.4p	237.3p	302,933	363,053

Net asset value per ordinary share is based on the net assets as shown above and 153,495,484 (2021 – 153,020,484) ordinary shares, being the number of ordinary shares in issue at the year end, excluding shares held in treasury.

15 Analysis of Change in Net Debt

	1 May 2021 £'000	Cash flows £'000	Exchange movement £'000	30 April 2022 £'000
Cash and cash equivalents	1,872	(421)	40	1,491
Loans due within one year	(2,450)	(4,000)	-	(6,450)
Total	(578)	(4,421)	40	(4,959)
	1 May 2020 £'000	Cash flows £'000	Exchange movement £'000	30 April 2021 £'000
Cash and cash equivalents	3,512	(1,640)	_	1,872
Loans due within one year	-	(2,450)	-	(2,450)
Total	3,512	(4,090)		(578)

16 Contingent Liabilities, Guarantees and Financial Commitments

There were no contingent liabilities, guarantees or financial commitments at either year end.

17 Related Party Transactions

The Directors' fees for the year and interests in the Company's shares at the end of the year are detailed in the Directors' Remuneration Report on pages 30 and 31. No Director has a contract of service with the Company. During the years reported, no Director was interested in any contract or other matter requiring disclosure under section 412 of the Companies Act 2006.

The Management fee due to Baillie Gifford & Co Limited is set out in note 3 on page 44 and the amount accrued at 30 April 2022 is set out in note 11 on page 48. Details of the Investment Management Agreement are set out on page 20.

18 Financial Instruments

The Company invests in equities for the long term so as to achieve its investment objective of long-term capital growth with the aim of providing a total return in excess of the FTSE All-Share Index. The Company borrows money when the Board and Managers have sufficient conviction that the assets funded by borrowed monies will generate a return in excess of the cost of borrowing. In pursuing its investment objective, the Company is exposed to various types of risk that are associated with the financial instruments and markets in which it invests and could result in either a reduction in the Company's net assets or a reduction in the profits available for dividend.

These risks are categorised here as market risk (comprising interest rate risk, market price risk and currency risk), liquidity risk and credit risk. The Board monitors closely the Company's exposures to these risks but does so in order to reduce the likelihood of a permanent loss of capital rather than to minimise the short-term volatility.

The risk management policies and procedures outlined in this note have not changed substantially from the previous accounting year.

Market Risk

The fair value or future cash flows of a financial instrument or other investment held by the Company may fluctuate because of changes in market prices. This market risk comprises three elements – interest rate risk, market price risk and currency risk. The Board of Directors reviews and agrees policies for managing these risks and the Company's Investment Manager assesses the exposure to market risk when making individual investment decisions as well as monitoring the overall level of market risk across the investment portfolio on an ongoing basis. Details of the Company's investment portfolio are shown on pages 16 and 17.

(i) Interest Rate Risk

Interest rate movements may affect the level of income receivable on cash deposits and interest payable on variable rate borrowings. They may also impact upon the market value of the Company's investments as the effect of interest rate movements upon the earnings of a company may have a significant impact upon the valuation of that company's equity.

The possible effects on cash flows that could arise as a result of changes in interest rates are taken into account when making investment decisions and when entering borrowing agreements.

The Board reviews on a regular basis the amount of investments in cash and the income receivable on cash deposits.

The Company has the ability to finance part of its activities through borrowings at approved levels. The amount of such borrowings and the approved levels are monitored and reviewed regularly by the Board.

Financial Assets

Cash deposits generally comprise overnight call or short-term money market deposits and earn interest at floating rates based on prevailing bank base rates.

18 Financial Instruments (continued)

Financial Liabilities

The interest risk profile of the Company's financial assets and financial liabilities and the maturity profile of the undiscounted future cash flows in respect of the Company's contractual financial liabilities at 30 April are shown below:

Interest Rate Risk Profile

	2022 £'000	2021 £'000
The interest rate risk profile of the Company's financial assets at 30 April was:		
Cash – sterling	1,491	1,872
The interest rate risk profile of the Company's financial liabilities at 30 April was:		
Floating rate – sterling denominated	6,450	2,450

All short term floating rate borrowings are stated at book cost which is considered to be equal to their fair value given the facilities are revolving credit facilities.

Maturity Profile

	2022 £'000	2021 £'000
The maturity profile of the Company's financial liabilities at 30 April was:		
In less than one year		
- repayment of loans	6,450	2,450
- accumulated interest	46	27
	6,496	2,477

Interest Rate Risk Sensitivity

An increase of 100 basis points in interest rates, with all other variables held constant, would have decreased the Company's total net assets and total return on ordinary activities for the year ended 30 April 2022 by \pounds 36,000 (2021 – \pounds 17,000). A decrease of 100 basis points would have had an equal but opposite effect.

(ii) Market Price Risk

Changes in market prices other than those arising from interest rate risk or currency risk may also affect the value of the Company's net assets. The Company's exposure to changes in market prices relates to the fixed asset investments as disclosed in note 9.

The Board manages the market price risks inherent in the investment portfolio by ensuring full and timely access to relevant information from the Investment Manager. The Board meets regularly and at each meeting reviews investment performance, the investment portfolio and the rationale for the current investment positioning to ensure consistency with the Company's objectives and investment policies.

(iii) Currency Risk

Certain of the Company's assets, liabilities and income could be denominated in currencies other than sterling (the Company's functional currency and that in which it reports its results). Consequently, movements in exchange rates may affect the sterling value of those items.

Other Price Risk Sensitivity

A full list of the Company's investments is shown on pages 16 and 17. There is a concentration of exposure to the UK, though it should be noted that the Company's investment may not be entirely exposed to economic conditions in the UK, as many UK listed companies do much of their business overseas.

100.7% (2021 – 99.9%) of the Company's net assets are invested in quoted equities. A 10% increase in quoted equity valuations at 30 April 2022 would have increased total net assets by £30,519,000 (2021 – £36,277,000). A decrease of 10% would have had an equal but opposite effect.

0.5% (2021 – nil) of the Company's net assets are invested in unlisted (private) company investments. The fair valuation of the private company investment is influenced by the estimates, assumptions and judgements made in the fair valuation process (see 1(b) on page 42). A sensitivity analysis as at 30 April 2022 is provided below which recognises that the valuation methodologies employed involve subjectivity in their significant unobservable inputs and illustrates the sensitivity of the valuations to these inputs. No private company investments were held by the Company as at 30 April 2021.

As at 30 April 2022 Valuation approach	Fair value as at 30 April 2022 £'000	Key unobservable inputs	Sensitivity %	Sensitivity to changes in significant unobservable inputs
Comparable		Selection of		If input comparable company performance changed
company		comparable		by +/-10%, the fair value would change by £63,000
performance	1,392	companies	10	and -£63,000

18 Financial Instruments (continued)

Liquidity Risk

This is the risk that the Company will encounter difficulty in meeting obligations associated with financial liabilities. Liquidity risk is not significant as the majority of the Company's assets are in investments that are readily realisable.

The Company has the power to take out borrowings, which give it access to additional funding when required. The Company's borrowing facilities are detailed in note 11.

The maturity profile of the Company's financial liabilities due in less than one year at 30 April was:

	2022 £'000	2021 £'000
Bank loans	6,450	2,450
Other creditors and accruals	517	588
	6,967	3,038

Credit Risk

This is the risk that a failure of a counterparty to a transaction to discharge its obligations under that transaction could result in the Company suffering a loss. This risk is managed as follows:

- where the Investment Manager makes an investment in a bond or other security with credit risk, that credit risk is assessed and then compared to the prospective investment return of the security in question;
- the Depositary is liable for the loss of financial instruments held in custody. The Depositary will ensure that any delegate segregates the assets of the Company. The Depositary has delegated the custody function to The Bank of New York Mellon (International) Limited. Bankruptcy or insolvency of the custodian may cause the Company's rights with respect to securities held by the custodian to be delayed. The Investment Manager monitors the Company's risk by reviewing the custodian's internal control reports and reporting its findings to the Board;
- investment transactions are carried out with a large number of brokers whose creditworthiness is reviewed by the Investment Manager.
 Transactions are ordinarily undertaken on a delivery versus payment basis whereby the Company's custodian bank ensures that the counterparty to any transaction entered into by the Company has delivered on its obligations before any transfer of cash or securities away from the Company is completed;
- the creditworthiness of the counterparty to transactions involving derivatives, structured notes and other arrangements, wherein the creditworthiness of the entity acting as broker or counterparty to the transaction is likely to be of sustained interest, are subject to rigorous assessment by the Investment Manager; and
- cash is only held at banks that are regularly reviewed by the Investment Manager.

Credit Risk Exposure

The exposure to credit risk at 30 April was:

	2022 £'000	2021 £'000
Cash and cash equivalents	1,491	1,872
Debtors	1,824	1,452
	3,315	3,324

None of the Company's financial assets are past due or impaired.

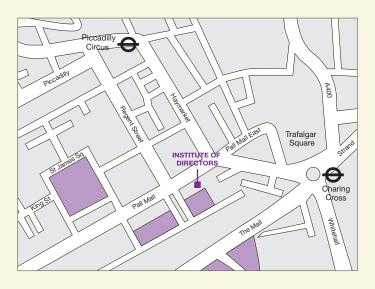
Fair Value of Financial Assets and Financial Liabilities

The Company's investments are stated at fair value and the Directors are of the opinion that the reported values of the Company's other financial assets and liabilities approximate to fair value.

19 Capital Management

The objectives of the Company are to ensure that it will continue as a going concern and to maximise the capital return to its equity shareholders through an appropriate level of gearing. Its borrowings are set out on note 11 on page 48. The Company does not have any externally imposed capital requirements. The capital of the Company is the ordinary share capital as detailed in note 12. It is managed in accordance with its investment policy in pursuit of its investment objective, both of which are detailed on page 7, and shares may be repurchased or issued as explained on pages 21 and 22.

Notice of Annual General Meeting



Covid-19 – Important note regarding arrangements for the Annual General Meeting ('AGM')

Following the relaxation of Government restrictions in relation to Covid-19, the Board expects to be able to welcome shareholders to the meeting. However, should public health advice and Government measures change, arrangements will be made by the Company to ensure that the minimum number of shareholders required to form a quorum will attend the meeting in order that the meeting may proceed and the business concluded. In this event, there will not be a presentation from the Managers. The Board will monitor developments and any changes will be updated on the Company's website. In the meantime, the Board encourages all shareholders to submit proxy voting forms as soon as possible and, in any event, by no later than 12.00 noon on 7 September 2022.

We would encourage shareholders to monitor the Company's website at <u>bgukgrowthtrust.com</u>. Should shareholders have questions for the Board or the Managers or any queries as to how to vote, they are welcome as always to submit them by email to <u>trustenquiries@bailliegifford.com</u> or call 0800 917 2112. Baillie Gifford may record your call.

Notice is hereby given that an Annual General Meeting of Baillie Gifford UK Growth Trust plc will be held at the Institute of Directors, 116 Pall Mall, London SW1Y 5ED on Friday, 9 September 2022 at 12.00 noon for the following purposes.

Ordinary Business

To consider and, if thought fit, to pass the following Resolutions as Ordinary Resolutions.

- 1. To receive and adopt the Financial Statements of the Company for the year to 30 April 2022 with the Reports of the Directors and of the Independent Auditor thereon.
- 2. To approve the Directors' Annual Report on Remuneration for the year to 30 April 2022.
- 3. To declare a final dividend of 3.91p per ordinary share.
- 4. To re-elect Carolan Dobson as a Director.

The Annual General Meeting of the Company will be held at the Institute of Directors, 116 Pall Mall, London SW1Y 5ED on Friday 9 September 2022, at 12.00 noon.

If you have any queries as to how to vote or how to attend the meeting, please call us on 0800 917 2112. Baillie Gifford may record your call.

- 5. To re-elect Andrew Westenberger as a Director.
- 6. To re-elect Ruary Neill as a Director.
- 7. To elect Cathy Pitt as a Director.
- 8. To re-appoint Ernst & Young LLP as Independent Auditor of the Company to hold office from the conclusion of this meeting until the conclusion of the next Annual General Meeting at which the Financial Statements are laid before the Company.
- 9. To authorise the Directors to determine the remuneration of the Independent Auditor of the Company.

Special Business

To consider and, if thought fit, to pass Resolution 10 as an Ordinary Resolution and Resolutions 11, 12 and 13 as Special Resolutions.

10. That, in substitution for any existing authority, but without prejudice to the exercise of any such authority prior to the date hereof, the Directors of the Company be and they are hereby generally and unconditionally authorised in accordance with section 551 of the Companies Act 2006 (the 'Act') to exercise all the powers of the Company to allot shares in the Company and to grant rights to subscribe for or to convert any security into shares in the Company ('Securities') provided that such authority shall be limited to the allotment of shares and the grant of rights in respect of shares with an aggregate nominal value of up to £3,824,887, such authority to expire at the conclusion of the next Annual General Meeting of the Company after the passing of this resolution or on the expiry of 15 months from the passing of this resolution, whichever is the earlier, unless previously revoked, varied or extended by the Company in a general meeting, save that the Company may at any time prior to the expiry of this authority make an offer or enter into an agreement which would or might require Securities to be allotted or granted after the expiry of such authority and the Directors shall be entitled to allot or grant Securities in pursuance of such an offer or agreement as if such authority had not expired.

- 11. That, subject to the passing of Resolution 10 above, and in substitution for any existing power but without prejudice to the exercise of any such power prior to the date hereof, the Directors of the Company be and they are hereby generally empowered, pursuant to sections 570 and 573 of the Companies Act 2006 (the 'Act'), to allot equity securities (within the meaning of section 560(1) of the Act), for cash pursuant to the authority given by Resolution 10 above, and to sell treasury shares for cash, as if section 561(1) of the Act did not apply to any such allotment or sale, provided that this power:
 - (a) expires at the conclusion of the next Annual General Meeting of the Company after the passing of this Resolution or on the expiry of 15 months from the passing of this Resolution, whichever is the earlier, save that the Company may, before such expiry, make an offer or agreement which would or might require equity securities to be allotted or treasury shares to be sold after such expiry and the Directors may allot equity securities or sell treasury shares in pursuance of any such offer or agreement as if the power conferred hereby had not expired; and
 - (b) shall be limited to the allotment of equity securities or the sale of treasury shares up to an aggregate nominal value of £3,824,887, being approximately 10% of the nominal value of the issued share capital of the Company, as at 8 June 2022.
- 12. That, in substitution for any existing authority but without prejudice to the exercise of any such authority prior to the date hereof, the Company be and is hereby generally and unconditionally authorised, pursuant to and in accordance with section 701 of the Companies Act 2006 (the 'Act') to make market purchases (within the meaning of section 693(4) of the Act) of fully paid ordinary shares of 25 pence each in the capital of the Company ('ordinary shares') (either for retention as treasury shares for future reissue, resale, transfer or cancellation), provided that:
 - (a) the maximum aggregate number of ordinary shares hereby authorised to be purchased is 22,934,023, or, if less, the number representing approximately 14.99% of the issued ordinary share capital of the Company as at the date of the passing of this Resolution;
 - (b) the minimum price (excluding expenses) which may be paid for each ordinary share is 25 pence;

- (c) the maximum price (excluding expenses) which may be paid for each ordinary share shall not be more than the higher of:
 - (i) 5 per cent above the average closing price on the London Stock Exchange of an ordinary share over the five business days immediately preceding the date of purchase; and
 - (ii) the higher of the last independent trade and the highest current independent bid on the London Stock Exchange as stipulated by Article 5(1) of Commission Regulation (EC) 22 December 2003 implementing the Market Abuse Directive as regards exemptions for buy back programmes and stabilisation of financial instruments (No. 2273/2003); and
- (d) unless previously varied, revoked or renewed by the Company in a general meeting, the authority hereby conferred shall expire at the conclusion of the Annual General Meeting of the Company to be held in respect of the year ending 30 April 2023, save that the Company may, prior to such expiry, enter into a contract to purchase ordinary shares under such authority which will or might be completed or executed wholly or partly after the expiration of such authority and may make a purchase of ordinary shares pursuant to any such contract.
- 13. That the Articles of Association produced to the meeting and signed by the Chairman of the meeting for the purposes of identification be approved and adopted as the Articles of Association of the Company in substitution for, and to the exclusion of, the existing Articles of Association with effect from the conclusion of the meeting.

By order of the Board Baillie Gifford & Co Limited Managers and Secretaries 4 July 2022

Notes

- 1. As a member you are entitled to appoint a proxy or proxies to exercise all or any of your rights to attend, speak and vote at the AGM. A proxy need not be a member of the Company but must attend the AGM to represent you. You may appoint more than one proxy provided each proxy is appointed to exercise rights attached to different shares. You can only appoint a proxy using the procedure set out in these notes and the notes to the proxy form. You may not use any electronic address provided either in this notice or any related documents (including the circular and proxy form) to communicate with the Company for any purpose other than those expressly stated.
- 2. To be valid any proxy form or other instrument appointing a proxy, together with any power of attorney or other authority under which it is signed or a certified copy thereof, must be received by post or (during normal business hours only) by hand at the Registrars of the Company at Computershare Investor Services PLC, The Pavilions, Bridgwater Road, Bristol, BS99 6ZY or <u>eproxyappointment.com</u> no later than 2 days (excluding non-working days) before the time of the meeting or any adjourned meeting.
- 3. CREST members who wish to appoint a proxy or proxies through the CREST electronic proxy appointment service may do so by using the procedures described in the CREST Manual and/or by logging on to the website <u>euroclear.com/CREST</u>. CREST personal members or other CREST sponsored members, and those CREST members who have appointed a voting service provider(s), should refer to their CREST sponsor or voting service provider(s), who will be able to take the appropriate action on their behalf.
- 4. In order for a proxy appointment or instruction made using the CREST service to be valid, the appropriate CREST message (a 'CREST Proxy Instruction') must be properly authenticated in accordance with Euroclear UK & Ireland Limited's specifications, and must contain the information required for such instruction, as described in the CREST Manual. The message, regardless of whether it constitutes the appointment of a proxy or is an amendment to the instruction given to a previously appointed proxy must, in order to be valid, be transmitted so as to be received by the Company's registrar (ID 3RA50) no later than two days (excluding non-working days) before the time of the meeting or any adjournment. For this purpose, the time of receipt will be taken to be the time (as determined by the timestamp applied to the message by the CREST Application Host) from which the Company's registrar is able to retrieve the message by enquiry to CREST in the manner prescribed by CREST. After this time any change of instructions to proxies appointed through CREST should be communicated to the appointee through other means.

- 5. CREST members and, where applicable, their CREST sponsors, or voting service providers should note that Euroclear UK & Ireland Limited does not make available special procedures in CREST for any particular message. Normal system timings and limitations will, therefore, apply in relation to the input of CREST Proxy Instructions. It is the responsibility of the CREST member concerned to take (or, if the CREST member is a CREST personal member, or sponsored member, or has appointed a voting service provider(s), to procure that his/her CREST sponsor or voting service provider(s) take(s)) such action as shall be necessary to ensure that a message is transmitted by means of the CREST system by any particular time. In this connection, CREST members and, where applicable, their CREST sponsors or voting system providers are referred, in particular, to those sections of the CREST Manual concerning practical limitations of the CREST system and timings.
- 6. The Company may treat as invalid a CREST Proxy Instruction in the circumstances set out in Regulation 35(5)(a) of the Uncertificated Securities Regulations 2001.
- 7. The return of a completed proxy form or other instrument of proxy will not prevent you attending the AGM and voting in person if you wish.
- 8. Pursuant to Regulation 41 of the Uncertificated Securities Regulations 2001 and section 311 of the Companies Act 2006 the Company specifies that to be entitled to attend and vote at the Annual General Meeting (and for the purpose of the determination by the Company of the votes they may cast), shareholders must be registered in the Register of Members of the Company no later than 2 days (excluding non-working days) prior to the commencement of the AGM or any adjourned meeting. Changes to the Register of Members after the relevant deadline shall be disregarded in determining the rights of any person to attend and vote at the meeting.
- 9. Any person to whom this notice is sent who is a person nominated under section 146 of the Companies Act 2006 to enjoy information rights (a 'Nominated Person') may, under an agreement between him/her and the shareholder by whom he/she was nominated, have a right to be appointed (or to have someone else appointed) as a proxy for the Annual General Meeting. If a Nominated Person has no such proxy appointment right or does not wish to exercise it, he/she may, under any such agreement, have a right to give instructions to the shareholder as to the exercise of voting rights.
- 10. The statement of the rights of shareholders in relation to the appointment of proxies in Notes 1 and 2 above does not apply to Nominated Persons. The rights described in those Notes can only be exercised by shareholders of the Company.

- 11. Under section 338 of the Companies Act 2006, members meeting the gualification criteria set out in note 14 below may, subject to certain conditions, require the Company to circulate to members notice of a resolution which may properly be moved and is intended to be moved at that meeting. The conditions are that: (a) the resolution must not, if passed, be ineffective (whether by reason of inconsistency with any enactment or the Company's constitution or otherwise); (b) the resolution must not be defamatory of any person, frivolous or vexatious; and (c) the request: (i) may be in hard copy form or in electronic form; (ii) must identify the resolution of which notice is to be given by either setting out the resolution in full or, if supporting a resolution sent by another member, clearly identifying the resolution which is being supported; (iii) must be authenticated by the person or persons making it; and (iv) must be received by the Company not later than Thursday 28 July 2022.
- 12. Under section 338A of the Companies Act 2006, members meeting the qualification criteria set out at note 14 below may require the Company to include in the business to be dealt with at the Annual General Meeting a matter (other than a proposed resolution) which may properly be included in the business (a matter of business). The request must have been received by the Company not later than Thursday 28 July 2022. The conditions are that the matter of business must not be defamatory of any person, frivolous or vexatious. The request must identify the matter of business by either setting it out in full or, if supporting a statement sent by another member, clearly identify the matter of business which is being supported. The request must be accompanied by a statement setting out the grounds for the request. Members seeking to do this should write to the Company providing their full name and address.
- 13. Under section 527 of the Companies Act 2006, members meeting the qualification criteria set out in note 14 below may require the Company to publish, on its website, (without payment) a statement (which is also passed to the Auditor) setting out any matter relating to the audit of the Company's Financial Statements, including the Auditor's Report and the conduct of the audit. Such requests must be made in writing and must state your full name and address.
- 14. In order to be able to exercise the members' rights in notes 11 to 13, the relevant request must be made by: (a) members representing at least 5% of the total voting rights of all the members who have a right to vote on the resolution to which the requests relate; or (b) at least 100 members who have a right to vote on the resolution to which the requests relate and hold shares in the Company on which there has been paid up an average sum, per member, of at least £100. Such requests should be sent to the Company at Calton Square, 1 Greenside Row, Edinburgh, EH1 3AN. Electronic requests permitted under section 338 (see note 11) should be sent to trustenquiries@bailliegifford.com.

- 15. Information regarding the Annual General Meeting, including information required by section 311A of the Companies Act 2006, is available from the Company's page of the Managers' website at <u>bgukgrowthtrust.com</u>.
- 16. Members have the right to have questions raised at the meeting in accordance with section 319A of the Companies Act 2006.
- 17. Any corporation which is a member can appoint one or more corporate representatives who may exercise on its behalf all of its powers as a member provided that they do not do so in relation to the same shares.
- 18. As at 8 June 2022 (being the last practicable day prior to the publication of this notice) the Company's issued share capital consisted of 152,995,484 ordinary shares, carrying one vote each. Therefore, the total voting rights in the Company as at 8 June 2022 were 152,995,484 votes.
- 19. Any person holding 3% or more of the total voting rights of the Company who appoints a person other than the Chairman of the meeting as his/her proxy will need to ensure that both he/she and his/her proxy complies with their respective disclosure obligations under the UK Disclosure and Transparency Rules.
- 20. No Director has a contract of service with the Company.
- 21. The full terms of the proposed amendments to the Company's Articles of Association are available at the offices of Dickson Minto W.S., Level 13, Broadgate Tower, 20 Primrose Street, London EC2A 2EW between the hours of 9.00am and 5.00pm (Saturdays, Sundays and public holidays excepted) and on the Company's website, <u>bgukgrowthtrust.com</u>, from the date of the AGM Notice until the close of the AGM, and will also be available for inspection at the venue of the AGM from 15 minutes before and during the AGM.

Appendix

Summary of the principal amendments to the Company's Articles of Association

Set out below is a summary of the principal amendments which will be made to the Company's Existing Articles through the adoption of the New Articles if Resolution 13 to be proposed at the AGM is approved by shareholders.

This summary is intended only to highlight the principal amendments which are likely to be of interest to shareholders. It is not intended to be comprehensive and cannot be relied upon to identify amendments or issues which may be of interest to all shareholders. This summary is not a substitute for reviewing the full terms of the New Articles which will be available for inspection at the offices of Dickson Minto W.S., Level 13, Broadgate Tower, 20 Primrose Street, London EC2A 2EW between the hours of 9.00am and 5.00pm (Saturdays, Sundays and public holidays excepted), and on the Company's website, **bgukgrowthtrust.com**, from the date of the AGM Notice until the close of the AGM, and will also be available for inspection at the venue of the AGM from 15 minutes before and during the AGM.

Hybrid/virtual-only shareholder meetings

The New Articles permit the Company to hold shareholder meetings on a virtual basis, whereby shareholders are not required to attend the meeting in person at a physical location but may instead attend and participate using electronic means. A shareholder meeting may be virtual-only if attendees participate only by way of electronic means, or may be held on a hybrid basis whereby some attendees attend in person at a physical location and others attend remotely using electronic means. This should make it easier for the Company's shareholders to attend shareholder meetings if the Board elects to conduct meetings using electronic means. Amendments have been made throughout the New Articles to facilitate the holding of hybrid or virtual-only shareholder meetings.

While the New Articles (if adopted) would permit shareholder meetings to be conducted using electronic means, the Directors have no present intention of holding a virtual-only meeting. These provisions will only be used where the Directors consider it is in the best interests of shareholders for a hybrid or virtual-only meeting to be held. Nothing in the New Articles will prevent the Company from holding physical shareholder meetings.

The Alternative Investment Fund Managers Directive (2011/61/ EU) ('AIFMD') as incorporated into UK law by the European Union (Withdrawal) Act 2018 and the Alternative Investment Fund Managers Regulations 2013 (SI 2013/1773) (the 'AIFM Regulations')

The Board is proposing to take this opportunity to make amendments to the Existing Articles in response to the AIFM Regulations and all applicable rules and regulations implementing the AIFMD. The proposed new provisions are as follows:

- (i) the Existing Articles will be amended to provide that the net asset value per share of the Company shall be calculated at least annually and be disclosed to shareholders from time to time in such manner as may be determined by the Board. The amendment will have no bearing on current practice and simply articulates the minimum requirements of the AIFM Regulations.
- (ii) the New Articles stipulate that the valuation of the Company's assets will be performed in accordance with prevailing accounting standards, the AIFM Rules, or such other accounting standards, bases, policies and procedures as the Board may determine from time to time. This reflects best practice and has no bearing on current practice and simply articulates the minimum requirements of the AIFM Regulations.

International tax regimes requiring the exchange of information

The Board is proposing to include provisions in the New Articles to provide the Company with the ability to require shareholders to co-operate in respect of the exchange of information in order to comply with the Company's international tax reporting obligations, including, without limitation, under or in relation to FATCA, the Common Reporting Standard and the European Union's Directive on Administrative Cooperation ('Tax Reporting Requirements').

The Existing Articles are being amended to provide the Company with the ability to require shareholders to co-operate with it in ensuring that the Company is able to comply with its Tax Reporting Requirements. The Existing Articles will also be amended to provide that (i) where any member fails to supply the relevant information to the Company within the relevant time period, the member will be deemed to have forfeited their shares and (ii) the Company will not be liable for any monies that become subject to a deduction or withholding relating to FATCA, the Common Reporting Standard or any similar laws as such liability would be to the detriment of shareholders as a whole.

Minor amendments

The Board is also taking the opportunity to make some additional minor or technical amendments to the Existing Articles, including:

- provisions which enable the Company to hold shareholder meetings across two (or more) physical locations in the event that all shareholders cannot be accommodated in a single physical location on the day of a meeting;
- provisions which enable the Company to postpone a shareholder meeting where the Board considers that it would be impractical or undesirable to hold the meeting on the date which was originally notified to shareholders;
- expanding the circumstances under which the chair of a shareholder meeting may adjourn the meeting without the consent of the meeting, including where the health, safety or wellbeing of those entitled to attend would be put at risk by their attendance at the meeting;
- iv. provisions which require all Directors to retire at each AGM (and, if they wish, to offer themselves for re-election) in line with the recommended corporate governance regime in the UK, and provisions dealing with the potential situation whereby no Directors are re-elected at an AGM;
- updating the provisions regarding the payment of dividends to include the use of any approved funds transfer system and to enable the Company to specify which payment method(s) will be used by the Company in respect of any dividend;
- vi. provisions which clarify that the Company may establish a capital reserve and that, subject to the provisions of the Companies Act 2006, capital profits standing to the credit of the capital reserve may be used to finance the payment of dividends and share buybacks;
- vii. updating the provisions regarding the service of notices and other information on shareholders to reflect the various methods permitted under UK company law; and
- viii. simplifying the procedure in respect of untraced shareholders by removing the requirement for the Company to publish newspaper advertisements.

These changes will provide flexibility to the Company, reduce certain administrative burdens on the Company and reflect modern market practices.

Further Shareholder Information

Baillie Gifford UK Growth Trust is an investment trust. Investment trusts offer investors the following:

- participation in a diversified portfolio of shares;
- constant supervision by experienced professional managers; and
- the Company is free from capital gains tax on capital profits realised within its portfolio, although investors are still liable for capital gains tax on profits when selling their investment.

How to Invest

The Company's shares are traded on the London Stock Exchange. They can be bought by placing an order with a stockbroker, or by asking a professional adviser to do so. If you are interested in investing directly in Baillie Gifford UK Growth Trust, you can do so online. There are a number of companies offering real time online dealing services. Find out more by visiting the investment trust pages at <u>bailliegifford.com</u>.

Sources of Further Information on the Company

The price of shares is quoted daily in the Financial Times and can also be found on the Company's page of the Managers' website at <u>bgukgrowthtrust.com</u>, Trustnet at <u>trustnet.com</u> and on other financial websites. Company factsheets are also available on the Baillie Gifford website and are updated monthly. These are available from Baillie Gifford on request.

Baillie Gifford UK Growth Trust Identifiers

ISIN	GB0007913485
Sedol	0791348
Ticker	BGUK
Legal Entity Identifier	549300XX386SYWX8XW22

The ordinary shares of the Company are listed on the London Stock Exchange and their price is shown in the Financial Times.

Key Dates

Ordinary shareholders normally receive one dividend in respect of each financial year paid in September. The Annual Report and Financial Statements are normally issued in July and the AGM is held in September.

Capital Gains Tax

The cost for capital gains taxation purposes to shareholders.

Share Register Enquiries

Computershare Investor Services PLC maintains the share register on behalf of the Company. In the event of queries regarding shares registered in your own name, please contact the Registrars on 0370 703 0025.

This helpline also offers an automated self-service functionality (available 24 hours a day, 7 days a week) which allows you to:

- hear the latest share price;
- confirm your current share holding balance; and
- order Change of Address and Stock Transfer forms.

You can also check your holding on the Registrars' website at <u>investorcentre.co.uk</u>. They also offer a free, secure share management website service which allows you to:

- view your share portfolio and see the latest market price of your shares;
- calculate the total market price of each shareholding;
- view price histories and trading graphs;
- change address details; and
- use online dealing services.

To take advantage of this service, please log in at investorcentre.co.uk and enter your Shareholder Reference Number and Company Code (this information can be found on your share certificate).

Electronic Proxy Voting

If you hold stock in your own name you can choose to vote by returning proxies electronically at <u>eproxyappointment.com</u>.

If you have any questions about this service please contact Computershare on 0370 703 0025.

CREST Proxy Voting

If you are a user of the CREST system (including a CREST Personal Member), you may appoint one or more proxies or give an instruction to a proxy by having an appropriate CREST message transmitted. For further information please refer to the CREST Manual.

Analysis of Shareholders at 30 April

	2022 Number of shares held	2022 %	2021 Number of shares held	2021 %
Institutions	27,044,798	17.6	24,393,935	15.9
Intermediaries/ Retail Savings				
Platforms	115,230,593	75.1	119,482,589	78.1
Individuals	8,392,357	5.5	8,117,013	5.3
Marketmakers	2,827,736	1.8	1,026,947	0.7
	153,495,484	100.0	153,020,484	100.0

These Financial Statements have been approved by the Directors of Baillie Gifford UK Growth Trust plc. Baillie Gifford only provides information about its products and does not provide investment advice. The staff of Baillie Gifford and Baillie Gifford UK Growth's Directors may hold shares in Baillie Gifford UK Growth and may buy or sell such shares from time to time.

Cost-effective Ways to Buy and Hold Shares in Baillie Gifford UK Growth Trust

Information on how to invest in Baillie Gifford UK Growth Trust can be found at <u>bgukgrowthtrust.com</u>.

Risks

- Past performance is not a guide to future performance.
- Baillie Gifford UK Growth Trust is a listed UK Company.
 As a result, the value of the shares and, any income from those shares, can fall as well as rise and investors may not get back the amount invested.
- The Company's risk could be increased by investing in private companies. These assets may be more difficult to sell, so changes in their prices may be greater.
- Baillie Gifford UK Growth Trust can borrow money to make further investments (sometimes known as 'gearing' or 'leverage'). The risk is that when this money is repaid by the Company, the value of the investments may not be enough to cover the borrowing and interest costs, and the Company will make a loss. If the Company's investments fall in value, any borrowings will increase the amount of this loss.
- Baillie Gifford UK Growth Trust can buy back its own shares. The risks from borrowing, referred to above, are increased when the Company buys back its own shares.
- Market values for securities which have become difficult to trade may not be readily available, and there can be no assurance that any value assigned to such securities will accurately reflect the price the Company might receive upon their sale.
- The Company's risk is increased as it holds fewer investments than a typical investment trust and the effect of this, together with its long term approach to investment, could result in large movements in the share price.
- Baillie Gifford UK Growth Trust's exposure to a single market may increase risk.
- Share prices may either be below (at a discount) or above (at a premium) the net asset value (NAV). The Company may issue new shares when the price is at a premium which may reduce the share price. Shares bought at a premium may have a greater risk of loss than those bought at a discount.
- Baillie Gifford UK Growth Trust can make use of derivatives which may impact on its performance. Currently the Company does not make use of derivatives.
- Baillie Gifford UK Growth Trust charges 70% of its investment management fee and borrowing costs to capital, which reduces the capital value. Also, where income is low, the remaining expenses may be greater than the total income received, meaning the Company may not pay a dividend and the capital value would be further reduced.

- The aim of Baillie Gifford UK Growth Trust is to achieve capital growth. You should not expect a significant, or steady, annual income from the Company.
- Shareholders in Baillie Gifford UK Growth Trust have the right to vote every five years on whether to continue the Company, or wind it up. If the shareholders decide to wind the Company up, the assets will be sold and you will receive a cash sum in relation to your shareholding. The next vote will be held at the Annual General Meeting in 2024.

You should note that tax rates and reliefs may change at any time and their value depends on your circumstances. The favourable tax treatment of ISAs may change.

Investment Trusts are UK public listed companies and as such comply with the requirements of the UK Listing Authority. They are not authorised or regulated by the Financial Conduct Authority.

Further details of the risks associated with investing in the Company can be found at <u>bgukgrowthtrust.com</u> or by calling Baillie Gifford on 0800 917 2112.

The information and opinions expressed in this document are subject to change without notice. This information has been issued and approved by Baillie Gifford & Co Limited, the Managers and Secretaries, and does not in any way constitute investment advice.

Communicating with Shareholders



Trust Magazine

Trust Magazine

Trust is the Baillie Gifford investment trust magazine which is published twice a year. It provides an insight to our investment approach by including interviews with our fund managers, as well as containing investment trust news, investment features and articles about the trusts managed by Baillie Gifford, including Baillie Gifford UK Growth Trust. *Trust* plays an important role in helping to explain our products so that readers can really understand them. For a copy of *Trust*, please contact the Baillie Gifford Client Relations Team (see contact details opposite).

An online version of *Trust* can be found at bailliegifford.com/trust

Baillie Gifford UK Growth Trust on the Web

Up-to-date information about Baillie Gifford UK Growth Trust, is on the Baillie Gifford UK Growth Trust pages of the Managers' website at <u>bgukgrowthtrust.com</u>. You will find full details of Baillie Gifford UK Growth Trust, including recent portfolio information and performance figures.

Suggestions and Questions

Any suggestions on how communications with shareholders can be improved are welcomed, so please contact the Baillie Gifford Client Relations Team and give them your suggestions. They will also be very happy to answer questions that you may have about Baillie Gifford UK Growth Trust.

BUT IN TO LET IN					11111111111	AND DESCRIPTION OF	11111111111111
	1711	ENDINERO DE SECON	ALC: NOT			Harry A.	
		BAILL	E GIFFOR	D UK GROV	TH TRUST P		XXXX
		orener n			ALEPS 10 10 10 10 10		
2	a valan di terastikanik and di an an antizes terper di andat Sachal-nik samaing	any second have these rates of latest an of easy and get latest the second orderady	the Trust aim shares of lists FTSE All-Shar	d UK equities which	i growth over the long- have the potential to d	term from investment elliver a total return in	primarily in excess of the
	une Heise Rectored	-	best adeas in	the UK with a bins to n where we intuitively be	oncentrated selection of ou nid and smaller cap growth love the growth spec for UP		
		1945	1				
	unitarii i Mannard (11-) af i apriling Chargest	Nat 175	2				
2192	ener Montageler (Seen y	fine an drawn at chaing still price. Gible of 2000, Calculated is exercisere with a fibered well-tem in fibered is the Yoy	PERFORMANCE & PO				
			-	1.544	Thes	5 Plants	10 7681
	I INFORMATION		Ban Piles	41.75	17.8%	84.4%	134.4%
	er and Republic	All Statements & August 2022, State	***	10.76.	2016	NPL	HERK
		Rev later made	MAN?	26.0%	TPN	18.0%	0.25
		Register Computer does include families PLC, The Publics, Dodgester Hand, Doese, PUBL 622		nani may go-bian na maf na na s provingi bakanar a har shar la 19. mayaka nati shinasi ushariyoga	 Yes may not get bed the ensuel yes S and S years are care when for M yes Second S when are care when for M yes 	invested.	23
-	t inversion becom	Life All Companies	Player laser in event the	peripatienana is tel a pain is	laters partnesseen.		
	unath Electric	104					
-			Annual Performance in	Fi Manda mada years			

A Baillie Gifford UK Growth Trust web page at bgukgrowthtrust.com

Client Relations Team Contact Details

You can contact the Baillie Gifford Client Relations Team by telephone, email or post:

Telephone: 0800 917 2112 Your call may be recorded for training or monitoring purposes.

Email: <u>trustenquiries@bailliegifford.com</u> Website: <u>bailliegifford.com</u>

Baillie Gifford Client Relations Team Calton Square 1 Greenside Row Edinburgh EH1 3AN

Alternative Investment Fund Managers (AIFM) Regulations

In accordance with the AIFM Regulations, information in relation to the Company's leverage and the remuneration of the Company's AIFM, Baillie Gifford & Co Limited, is required to be made available to investors.

AIFM Remuneration

In accordance with the Regulations, the AIFM remuneration policy is available at <u>bailliegifford.com</u> or on request (see contact details on the back cover). The numerical remuneration disclosures in respect of the AIFM's reporting period are available at <u>bailliegifford.com</u>.

Automatic Exchange of Information

In order to fulfil its obligations under UK Tax Legislation relating to the automatic exchange of information, the Company is required to collect and report certain information about certain shareholders.

The legislation will require investment trust companies to provide personal information to HMRC on certain investors who purchase shares in investment trusts. As an affected company, Baillie Gifford UK Growth Trust plc will have to provide information annually to the local tax authority on the tax residencies of a number of non-UK based certificated shareholders and corporate entities.

Third Party Data Provider Disclaimer

No third party data provider ('Provider') makes any warranty, express or implied, as to the accuracy, completeness or timeliness of the data contained herewith nor as to the results to be obtained by recipients of the data.

No Provider shall in any way be liable to any recipient of the data for any inaccuracies, errors or omissions in the index data included in this document, regardless of cause, or for any damages (whether direct or indirect) resulting therefrom. No Provider has any obligation to update, modify or amend the data or to otherwise notify a recipient thereof in the event that any matter stated herein changes or subsequently becomes inaccurate.

FTSE Index Data

London Stock Exchange Group plc and its group undertakings (collectively, the 'LSE Group'). © LSE Group 2022. FTSE Russell is a trading name of certain of the LSE Group companies. 'FTSE®' 'Russell®', FTSE Russell ®, is/are a trade mark(s) of the relevant LSE Group companies and is/are used by any other LSE Group company under license. All rights in the FTSE Russell indexes or data vest in the relevant LSE Group company which owns the index or the data. Neither LSE Group nor its licensors accept any liability for any errors or omissions in the indexes or data and no party may rely on any indexes or data contained in this communication.

Leverage

The Company's maximum and actual leverage (see Glossary of Terms and Alternative Performance Measures on pages 62 and 63) levels at 30 April 2022 are shown below:

	Gross method	Commitment method
Maximum limit	2.00:1	2.00:1
Actual	1.01:1	1.02:1

Shareholders, excluding those whose shares are held in CREST, who come on to the share register will be sent a certification form for the purposes of collecting this information.

For further information, please see HMRC's Quick Guide: Automatic Exchange of Information – information for account holders <u>gov.uk/government/publications/exchange-of-</u> <u>information-account-holders</u>.

Without limiting the foregoing, no Provider shall have any liability whatsoever to you, whether in contract (including under an indemnity), in tort (including negligence), under a warranty, under statute or otherwise, in respect of any loss or damage suffered by you as a result of or in connection with any opinions, recommendations, forecasts, judgements, or any other conclusions, or any course of action determined, by you or any third party, whether or not based on the content, information or materials contained herein.

No further distribution of data from the LSE Group is permitted without the relevant LSE Group company's express written consent. The LSE Group does not promote, sponsor or endorse the content of this communication.

Glossary of Terms and Alternative Performance Measures (APM)

Total Assets

Total assets less current liabilities, before deduction of all borrowings.

Net Asset Value

Net Asset Value (NAV) is the value of total assets less liabilities (including borrowings). The NAV per share is calculated by dividing this amount by the number of ordinary shares in issue (excluding treasury shares).

Net Liquid Assets

Net liquid assets comprise current assets less current liabilities, excluding borrowings.

Discount/Premium (APM)

As stockmarkets and share prices vary, an investment trust's share price is rarely the same as its NAV. When the share price is lower than the NAV per share it is said to be trading at a discount. The size of the discount is calculated by subtracting the share price from the NAV per share and is usually expressed as a percentage of the NAV per share. If the share price is higher than the NAV per share, it is said to be trading at a premium.

	2022	2021
Closing NAV per share	197.4p	237.3p
Closing share price	174.2p	244.0p
(Discount)/premium	(11.8%)	2.8%

Total Return (APM)

The total return is the return to shareholders after reinvesting the net dividend on the date that the share price goes ex-dividend.

		2022 NAV	2022 Share price	2021 NAV	2021 Share price
Closing NAV per share/share price	(a)	197.4p	174.2p	237.3p	244.0p
Dividend adjustment factor*	(b)	1.0096	1.0098	1.0169	1.0172
Adjusted closing NAV per share/share price	$(c = a \times b)$	199.3p	175.9p	241.3p	248.2p
Opening NAV per share/share price	(d)	237.3p	244.0p	175.2p	161.5p
Total return	(c ÷ d)-1	(16.0%)	(27.9%)	37.7%	53.7%

* The dividend adjustment factor is calculated on the assumption that the dividend of 2.42p (2021 – 3.10p) paid by the Company during the year were reinvested into shares of the Company at the cum income NAV per share/share price, as appropriate, at the ex-dividend date.

Ongoing Charges (APM)

The total expenses (excluding borrowing costs) incurred by the Company as a percentage of the average net asset value. The ongoing charges have been calculated on the basis prescribed by the Association of Investment Companies.

A reconciliation from the expenses detailed in the Income Statement on page 38 is provided below.

	2022	2021
Investment management fee	£1,730,000	£1,577,000
Other administrative expenses	£498,000	£437,000
Total expenses (a)	£2,228,000	£2,014,000
Average net asset value (b)	£354,588,000	£312,077,000
Ongoing charges ((a) ÷ (b) expressed as a percentage)	0.63%	0.65%

Turnover (APM)

Turnover is calculated by dividing sales by the average of opening and closing assets, on an annualised basis.

	2022	2021
Value of investments held at start of year	£362,767,000	£259,793,000
Value of investments held at end of year	£306,585,000	£362,767,000
Average of opening and closing investments	£334,676,000	£311,280,000
Proceeds from sale of investments during year	£17,778,000	£9,371,000
Turnover	5.3%	3.0%

Gearing (APM)

At its simplest, gearing is borrowing. Just like any other public company, an investment trust can borrow money to invest in additional investments for its portfolio. The effect of the borrowing on the shareholders' assets is called 'gearing'. If the Company's assets grow, the shareholders' assets grow proportionately more because the debt remains the same. But if the value of the Company's assets falls, the situation is reversed. Gearing can therefore enhance performance in rising markets but can adversely impact performance in falling markets.

Equity gearing is the Company's borrowings adjusted for cash and cash equivalents expressed as a percentage of shareholders' funds.

	2022	2021
Borrowings	£6,450,000	£2,450,000
Less: cash and cash equivalents	(£1,491,000)	(£1,872,000)
Adjusted borrowings	£4,959,000	£578,000
Shareholders' funds	£302,933,000	£363,053,000
Equity gearing	2%	0%

Potential gearing is the Company's borrowings expressed as a percentage of shareholders' funds.

	2022	2021
Borrowings	£6,450,000	£2,450,000
Shareholders' funds	£302,933,000	£363,053,000
Potential gearing	2%	1%

Leverage (APM)

For the purposes of the Alternative Investment Fund Managers (AIFM) Regulations, leverage is any method which increases the Company's exposure, including the borrowing of cash and the use of derivatives. It is expressed as a ratio between the Company's exposure and its net asset value and can be calculated on a gross and a commitment method. Under the gross method, exposure represents the sum of the Company's positions after the deduction of sterling cash balances, without taking into account any hedging and netting arrangements. Under the commitment method, exposure is calculated without the deduction of sterling cash balances and after certain hedging and netting positions are offset against each other. The Company's maximum and actual leverage as at the year end are set out on page 61.

Active Share (APM)

Active share, a measure of how actively a portfolio is managed, is the percentage of the portfolio that differs from its comparative index. It is calculated by deducting from 100 the percentage of the portfolio that overlaps with the comparative index. An active share of 100 indicates no overlap with the index and an active share of zero indicates a portfolio that tracks the index.

Unlisted (Private) Company

An unlisted (private) company means a company whose shares are not available to the general public for trading and not listed on a stock exchange.

Sustainable Finance Disclosure Regulation ('SFDR')

Sustainable Finance Disclosure Regulation ('SFDR')

The EU Sustainable Finance Disclosure Regulation ('SFDR') does not have a direct impact in the UK due to Brexit, however, it applies to third-country products marketed in the EU. As Baillie Gifford UK Growth Trust plc is marketed in the EU by the AIFM, BG & Co Limited, via the National Private Placement Regime (NPPR) the following disclosures have been provided to comply with the high-level requirements of SFDR.

The AIFM has adopted Baillie Gifford & Co's Governance and Sustainable Principles and Guidelines as its policy on integration of sustainability risks in investment decisions.

Baillie Gifford & Co's approach to investment is based on identifying and holding high quality growth businesses that enjoy sustainable competitive advantages in their marketplace. To do this it looks beyond current financial performance, undertaking proprietary research to build up an in-depth knowledge of an individual company and a view on its long-term prospects. This includes the consideration of sustainability factors (environmental, social and/or governance matters) which it believes will positively or negatively influence the financial returns of an investment.

More detail on the Investment Managers' approach to sustainability can be found in the Governance and Sustainability Principles and Guidelines document, available publicly on the Baillie Gifford website (<u>bailliegifford.com</u>).

Taxonomy Regulation

The Taxonomy Regulation establishes an EU-wide framework or criteria for environmentally sustainable economic activities in respect of six environmental objectives. It builds on the disclosure requirements under SFDR by introducing additional disclosure obligations in respect of AIFs that invest in an economic activity that contributes to an environmental objective.

The Company does not commit to make sustainable investments as defined under SFDR. As such, the underlying investments do not take into account the EU criteria for environmentally sustainable economic activities.

Directors

Chairman: Carolan Dobson

Ruary Neill Cathy Pitt Andrew Westenberger

Brokers

Winterflood Investment Trusts The Atrium Building Cannon Bridge House 25 Dowgate Hill London EC4R 2GA

Alternative Investment Fund Managers, Secretaries and Registered Office

Baillie Gifford & Co Limited Grimaldi House 28 St James's Square London SW1Y 4JH Tel: 0131 275 2000 bailliegifford.com

Independent Auditor

Ernst & Young LLP Chartered Accountants and Statutory Auditors Atria One 144 Morrison Street Edinburgh EH3 8EX

Registrar

Computershare Investor Services PLC The Pavilions Bridgwater Road Bristol BS99 6ZZ Tel: 0370 703 0025

Depositary

Bank of New York Mellon (International) Limited 1 Canada Square London E14 5AL

Company Details

bgukgrowthtrust.com

Company Registration No. 2894077 ISIN GB0007913485 Sedol 0791348 Ticker BGUK

Legal Entity Identifier: 549300XX386SYWX8XW22

Further Information

Client Relations Team Calton Square 1 Greenside Row Edinburgh EH1 3AN Tel: 0800 917 2112 Email: trustenquiries@bailliegifford.con