Baillie Gifford[®]

Baillie Gifford U.S. Equity Growth FundFirst Quarter 2024

Fund Objective

The Baillie Gifford U.S. Equity Growth Fund seeks capital appreciation.

Fund Facts

K Class Ticker	BGGKX	
Insitutional Class Ticker	BGGSX	
Launch Date	December 05, 2016	
Size	\$38.1m	
Benchmark	Russell 1000 Growth Index	
Current Number of Stocks	44	
Active Share	78%*	
Annual Turnover	19%**	
Style	Growth	
Stocks (guideline range)	30-50	
	-	

Launch date refers to the longest running share class of the fund. This is earlier than the K and Institutional share class launch date.

US Equity Team

Years' Experience	
28	
24	
21	
12	
8	

*Partner

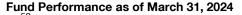
Investment Proposition

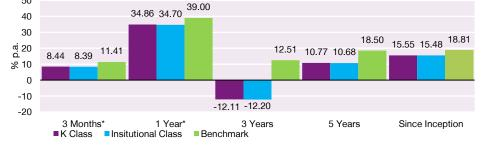
We aim to identify the exceptional growth businesses in America and own them for long enough that the advantages of their business models and strength of their cultures become the dominant drivers of their stock prices. We believe this long-term horizon allows us to harness the asymmetry inherent in equity markets to capture the disproportionate impact of successful investments. We run concentrated portfolios as we do not want to dilute the impact of such companies in the name of diversification.

Top Ten Holdings

Но	ldings	Fund %
1	Shopify	8.32
2	Amazon.com	8.21
3	The Trade Desk	7.70
4	NVIDIA	7.50
5	Meta Platforms	5.31
6	DoorDash	4.75
7	Netflix	4.72
8	Cloudflare	3.70
9	Tesla Inc	3.57
10	Moderna	3.57
	·	

It should not be assumed that recommendations/transactions made in the future will be profitable or will equal performance of the securities mentioned. A full list of holdings is available on request. The composition of the Fund's holdings is subject to change. Percentages are based on securities at market value.





Gross Exp	ense Ratio
Share Class - K	0.97%
Share Class – Institutional	1.08%
Net Exp	ense Ratio
Share Class - K	0.65%
Share Class – Institutional	0.76%

Benchmark: Russell 1000 Growth Index

The performance data quoted represents past performance and is no guarantee of future results. Investment return and principal value of an investment will fluctuate so that an investor's shares, when redeemed, may be worth more or less than their original cost. Current performance may be lower or higher than the performance data quoted. For the most recent month-end performance please visit the Fund's website at bailliegifford.com/usmutualfunds.

The Baillie Gifford Fund's performance shown assumes reinvestment of dividend and capital gain distributions and is net of management fees and expenses. From time to time, certain fees and/or expenses have been voluntarily or contractually waived or reimbursed, which has resulted in higher returns. Without these waivers or reimbursements, the returns would have been lower. Voluntary waivers or reimbursements may be applied or discontinued at any time without notice. Only the Board of Trustees may modify or terminate contractual fee waivers or expense reimbursements. All fees are described in the Fund's prospectus.

Returns are based on the above noted share class from April 28, 2017. Prior to that date returns are calculated based on the oldest share class of the Fund adjusted to reflect the current share class fees where these fees are higher. Fund inception: December 5, 2016. *Not annualized.

The fund's benchmark changed on May 1, 2020. Performance is being shown against the new benchmark.

Expense Ratios: All mutual funds have expense ratios which represent what shareholders pay for operating expenses and management fees. Expense ratios are expressed as an annualized percentage of a fund's average net assets paid out in expenses. Expense ratio information is as of the Fund's current prospectus, as revised and supplemented from time to time. The net expense ratios for this fund are contractually capped (excluding taxes, sub-accounting expenses and extraordinary expenses) through April 30, 2024.

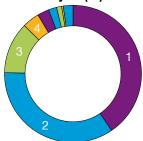
The Russell 1000 Growth Index measures the performance of the large-cap growth segment of the US equity universe. It includes Russell 1000 companies with higher forecasted growth values. This unmanaged index does not reflect fees and expenses and is not available for direct investment. The Fund is more concentrated than the Russell 1000 Growth Index.

Source: Baillie Gifford & Co, Bank of New York Mellon, Russell. Share Class launch date: April 28, 2017. NAV returns in US dollars.

^{*}Relative to Russell 1000 Growth Index. Source: Baillie Gifford & Co, Russell.

^{**}The Turnover figure presented is based on internal calculation methods and differs to the financial statements which are calculated in accordance with the requirements of N-1A.

Sector Analysis (%)



1	Technology	40.48
2	Consumer Discretionary	34.78
3	Health Care	12.18
4	Industrials	4.02
5	Real Estate	2.74
6	Unclassified	1.93
7	Telecommunications	1.20
8	Financials	0.38
9	Cash	2.29

Figures may not sum due to rounding. The composition of the Fund's holdings is subject to change. Percentages are based on securities at market value.

Fund Characteristics

Fund	Russell 1000 Growth Index
\$445.64bn	\$1,199.46bn
9.60	12.98
5.26	4.29
22.86%	14.72%
7.90%	49.00%
1.41	N/A
33.54%	20.76%
	\$445.64bn 9.60 5.26 22.86% 7.90% 1.41

Source: Baillie Gifford & Co, Factset, MSCI. Beta is in comparison to Russell 1000 Growth Index.

Definitions

Active Share – A measure of the Fund's overlap with the benchmark. An active share of 100 indicates no overlap with the benchmark and an active share of zero indicates a portfolio that tracks the benchmark.

Annual Turnover – Turnover is calculated as the smaller figure of either purchases or sales for the month and dividing it by an average fund market value. Annual Turnover is calculated as the sum of the monthly turnover figures for the 12 month period.

Market Cap – The weighted average size of companies represented in the portfolio, denoted by market capitalization.

Price/Book – The weighted average ratio of current share price to last reported company book value per share. This represents a measure of valuation levels Price/Sales – The weighted average ratio of current share price divided by the 12 month forward sales per share. This represents a measure of valuation levels. Earnings Growth – The weighted average growth in earnings per share of current portfolio holdings delivered over the past 5 years, expressed in % per annum. This represents a measure of delivered profits growth for the current holdings in the portfolio or benchmark.

Return on Equity – The weighted average ratio of 12 month forward earnings per share divided by the last reported book value per share. This represents a forward-looking measure of profitability, based on the current holdings of the portfolio or benchmark.

Beta – Beta is a measure of systematic risk, denoting the sensitivity of a fund to the direction of the market. Measures of beta that are significantly higher (lower) than 1.0 indicate a greater (lesser) degree of sensitivity to market direction. Standard Deviation – A measure of the volatility of absolute returns. It is a measure of the dispersion of a set of absolute returns from its mean.

Important Information and Fund Risks

All information is sourced from Baillie Gifford & Co unless otherwise stated. All amounts are in US dollars unless otherwise stated.

As with all mutual funds, the value of an investment in the Fund could decline, so you could lose money. The most significant risks of an investment in the Baillie Gifford US Equity Growth Fund are Investment Style Risk, Growth Stock Risk, Long-Term Investment Strategy Risk, Geographic Focus Risk and Non-Diversification Risk. The Fund is managed on a bottom up basis and stock selection is likely to be the main driver of investment returns. Returns are unlikely to track the movements of the benchmark. The prices of growth stocks can be based largely on expectations of future earnings and can decline significantly in reaction to negative news. The Fund is managed on a long-term outlook, meaning that the Fund managers look for investments that they think will make returns over a number of years, rather than over shorter time periods. The Fund focuses on investments in the US, meaning it may offer less diversification and be more volatile than other funds. The Fund may have a smaller number of holdings with larger positions in each relative to other mutual funds. Other Fund risks include: Conflicts of Interest Risk, Equity Securities Risk, Environmental, Social and Governance Risk, Focused Investment Risk, Government and Regulatory Risk, Information Technology Risk, Initial Public Offering Risk, Large-Capitalization Securities Risk, Liquidity Risk, Market Disruption and Geopolitical Risk, Market Risk, New and Smaller-Sized Funds Risk, Service Provider Risk, Small-and Medium-Capitalization Securities Risk and Valuation Risk.

For more information about these and other risks of an investment in the Fund, see "Principal Investment Risks" and "Additional Investment Strategies" in the prospectus. There can be no assurance that the Fund will achieve its investment objective.

Investors should consider the investment objectives, risks, charges and expenses carefully before investing. This information and other information about the Fund can be found in the prospectus and summary prospectus. For a prospectus and summary prospectus, please visit our website at bailliegifford.com/usmutualfunds. Please carefully read the Fund's prospectus and related documents before investing.

The Fund is distributed by Baillie Gifford Funds Services, LLC.

Legal Notices

Source: London Stock Exchange Group plc and its group undertakings (collectively, the "LSE Group"). © LSE Group 2024. FTSE Russell is a trading name of certain of the LSE Group companies. "FTSE®" "Russell®", is/are a trade mark(s) of the relevant LSE Group companies and is/are used by any other LSE Group company under license. All rights in the FTSE Russell indexes or data vest in the relevant LSE Group company which owns the index or the data. Neither LSE Group nor its licensors accept any liability for any errors or omissions in the indexes or data and no party may rely on any indexes or data contained in this communication. No further distribution of data from the LSE Group is permitted without the relevant LSE Group company's express written consent. The LSE Group does not promote, sponsor or endorse the content of this communication.

Contacts

US Consultants Team

US Financial Intermediaries Team

email: usconsultants@bailliegifford.com

email: usfinancialintermediaries@bailliegifford.com

Baillie Gifford Funds Services LLC, 780 Third Avenue, 43rd Floor, New York, NY 10017 bailliegifford.com